

ANNUAL 2016



Iraq © Stefano Melgrati

4 WHO WE ARE

12 | THE COUNTRIES OUR PROJECTS

22 OUR NUMBERS

Ris

12 23.15

The Annual Report is edited by

Maria Laura Conte Anna Zamboni Aldo Gianfrate **Translator** Simon Taylor **Proofreader** Jackie Aldrette **Translation coordinator** Sheila Berti

allel washing

On the cover Palestine © Aldo Gianfrate **Graphics** AODMilan

Financial statement certified by **Deloitte.** Planning Quality Certificate - AVSI Office Milan





A YEAR IN REVIEW

This year's Annual Report opens with a photo of a small Palestinian girl, playing, and the laughing eyes of some Iraqi children. Technically, they are "the displaced". They are the ones welcoming you. For AVSI, they are not so much the future, but the present. These children, together with their families and communities, were the central characters in our story in 2016, the year covered by this report and for which we publish our financial statement. With them, through our network, we face the challenges in every corner of the world.

Glamp-ao-lo-Glwestri Secretary General, AVSI Foundation



Ivory Coast © Alessandro Grassani This child, shown here at school, is called Guy and he lives in Ivory Coast. The "Who we are?" section concentrates on the importance of learning that Guy expresses with his hands and his face. This boy knows that he can learn, grow and live life to the full. He just needs to be given a chance.

Giampaolo Silvestri



WHO WE ARE

> OBJECTIVE, METHOD, COMMITMENT

Objective

AVSI Foundation, an NGO created in **1972**, carries out **development cooperation** projects with particular emphasis on **education**. The cornerstone of every project is the defense and **promotion of the dignity of the person**.

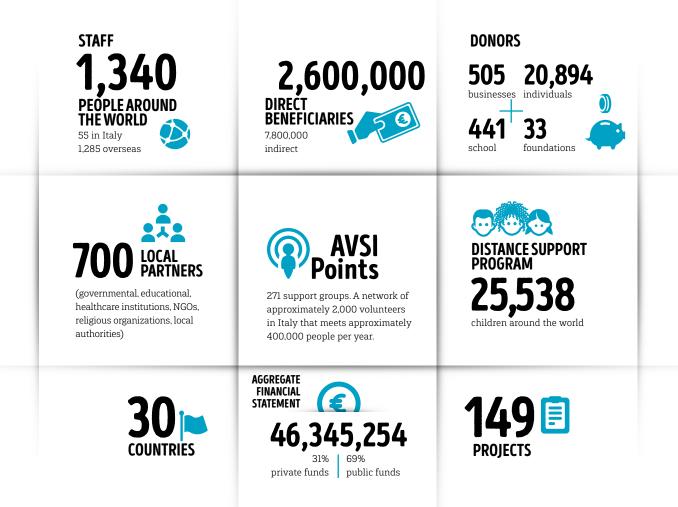
Method

Even in emergency situations, AVSI Foundation works to facilitate **sustainable and long-lasting development**. We are working on projects that focus on the Sustainable Development Goals, set out in the global Agenda 2030, in which the person, along with her family and community, is supported to become the central character in her own development. To do this, AVSI invests its energies in **enhancing civil society organizations**, taking inspiration from the social doctrine of the Catholic Church.

The five fundamental points of method:

- **1. The person at the center** We always "meet" the person, starting by recognizing their value, uniqueness and dignity. They are always considered to be part of a web of family and social relationships and are never defined by the circumstances in which they find themselves (poverty, sickness, disability, war).
- **2. Starting with the positive** Each person and their community are always an asset that needs to be valued. Starting with the positive means working to increase the awareness that, even in





desperate situations, it's possible to start again and to take steps forward.

- **3. Working Together** AVSI Foundation believes that the direct and personal relationship between those who support a project and those to whom it is aimed is decisive for development. Working together focuses on the belief that the steps of each project should be decided and carried out by aid workers, donors and recipients together.
- 4. Development of intermediary bodies and subsidiarity Designing and implementing development projects implies supporting the capabilities of people to associate and work together, promoting the formation of intermediary bodies (civil society organizations) and of a social fabric characterized by active participation and shared responsibility.
- **5. Partnership** Development cooperation requires ever more collaboration among the various players which, in the same region, are invested in facing the challenges posed by reality, each with a specific role. AVSI Foundation believes that only thanks to shared work and an

exchange of ideas and experiences it is possible to optimize the resources available, involving as many people as possible in the processes of development, ultimately to achieve effective results.

Commitment

AVSI Foundation operates in various areas: education and social development, urban development, health care, professional training, job creation, micro entrepreneurship, agriculture, food security, water, energy, environmental protection, humanitarian emergencies, migration, and human rights. Every year, AVSI Foundation reaches more than 2.6 million direct beneficiaries. The experiences we have gained in different sectors over forty-five years are captured by AVSI Foundation's Knowledge Center, which organizes a hub of resources available to the network documenting our various projects and helping us understand the themes of Agenda 2030. The Knowledge Center, also collaborates with universities, organizing research, meetings and seminars.

> NETWORK

AVSI Foundation operates worldwide through a network of 35 organizations, founding members, and over 700 partners.



ACDI - Asociación Cultural para el Desarrollo Integral www.acdi.org.ar Argentina	Asociatia FDP – Protagonisti in educatie Romania	AVAID - Association de Volontaires pour l'aide au Développement www.avaid.ch Switzerland	AVSI Alto Adige www.avsialtoadige.it Italy	AVSI BRASIL www.avsibrasil.org.br Brazil	AVSI Canada www.avsi-canada.org Canada
AVSI Polska Organizacja Pozytku Publicznego www.avsipolska.org Poland	AVSI San Marino www.avsisanmarino.sm Republic of San Marino	AVSI - USA www.avsi-usa.org USA	Cardinal Otunga Charitable Trust Kenya	CDM - Cooperação para o Desenvolvimento e Morada Humana www.cdm.org.br Brazil	CESAL www.cesal.org Spain
CODESC Instituto de Cooperação e Desenvolvimento Social Brazil	COWA Companionship of Works Association Uganda	COWA Companionship of Works Association Kenya	Crecemos DIJO A.C www.crecemos.org.mx Mexico	CREN Associacao para a Saude Nucleo Salus Paulita www.cren.org.br Brazil	EDUS Educazione e Sviluppo www.edus.it Italy
Famiglie per l'accoglienza www.famiglieper accoglienza.it Italy	Fondazione Sacro Cuore di Cesena www.sacrocuorecesena.it Italy	Fundación DOMUS www.fundaciondomus.org Chile	Fundación Sembrar www.fundacionsembrar.ec Ecuador	Khandlelo Associação Para Desevolvimento Juvenil Mozambique	LA LIBANAISE Lebanon
LGIHE - Luigi Giussani Institute of Higher Education www.lgihe.org Uganda	MAKSORA Agency for Cultural Social Service www.itlmaksora.ru Russia	MASP – PA International Association for Social Projects Kazakhstan	Meeting Point International www.meetingpoint-int.org Uganda	Meeting Point Kitgum Uganda	SHIS - Shoqata Internacionale per Solidaritetin Albania
35 FOUNDING MEMBERS	SHPRESA E JETES Agency for Social- Educative Services NGO www.shpresajetes.org Kosovo	SOTAS Social Service Volunteers www.sotas.org Lithuania	Support International e V. www.supportinternational.de Germany	The Seed Nigeria	VIDA – Voluntariado Internacional para o Desenvolvimento Africano www.vida.org.pt Portugal
					9
MAIN PARTNERS	ATS – C di Terra www.ter Palestin	Santa Homeland rasancta.org Myanmar	CBAU – Comunità Biellese Aiuti Umanitari www.cbau.it Italy	CEDUC www.ceduc virgilioresi.org.br Brazil	Centro Educacional Cantinho Da Natureza www.cantinhoda natureza.org.br

PARTNER	S	www.terrasancta.org Palestine	Myanmar	www.cbau.it Italy	virgilioresi.org.br Brazil	www.cantinhoda natureza.org.br Brazil
CIMLK Conseil Inter communautaire Médiation du Lac Kossou Ivory Coast	CNMCI Chambre National Métiers Cote d'Ivoire www.commerce.gouv.ci Ivory Coast	National Commission for Justice and Peace Haiti	CSJ – Centro de Solidaridad Juvenil www.csj.org.mx Mexico	CUET Cooperativa Universitaria Educación y Trabajo Ecuador	DIESSE - Didattica e Innovazione Scolastica www.diesse.org Italy	Don Bosco Association Kenya
Effetà Palestine	Escola Agricola Rehina dos Apostolos di Manaus Brazil	FHM – Family Homes Movement Sierra Leone	FOE Federazione Opere Educative www.foe.it Italy	Fondazione Umano Progresso www.fondazioneumano progresso.it Italy	Fundación San Antonio Venezuela	Fundación San Rafael www.sanrafael.org.py Paraguay
Gayaza High School www.gayazahs.sc.ug/ Uganda	Kalangala District Forum of People Living with HIV/AIDS Network (KAFOPHAN) Uganda	Little Prince School www.littleprince kenya.org Kenya	Luigi Giussani High School Uganda	Meeting Point Hoima www.meetingpoint hoima.blogspot.it Uganda	Moreve Mouvement Rénovateur des Educateurs Volontaires pour l'Epanouissement Haiti	Obra del Padre Mario Pantaleo www.padremario.org Argentina
Obras Educativas Padre Giussani www.obraseduca- tivas.org.br Brazil	POJE CI Plateforme Opérationnelle Jeunesse de la Cote d'Ivoire www.poje-ci.org Ivory Coast	St. Joseph Hospital Kitgum www.sjhkitgum.org Uganda	St. Kizito Clinic Nigeria	S.C.Proiect Mozaic S.R.L. www.fabricademozaic.ro Romania	St. Joseph Don Orione Fathers www.sonsofdivine providence.org Jordan	St. Kizito School South Sudan
St. Kizito Vocational Training Institute www.stkizito.com Kenya	St. Mary University South Sudan	St.Theresa Clinic South Sudan	UCCS -Universidad Catolica Sedes Sapientiae www.ucss.edu.pe Peru	UNDH - Université Notre Dame d'Haïti www.undh.edu.ht/index. php/uders-des-cayes Haiti	Catholic University of Erbil Iraq	

> GOVERNANCE



ASSEMBLY OF FOUNDING MEMBERS

47 founding members:

- 35 organizations, of which:
- 8 NGOs from Northern Hemisphere countries;
- 25 NGOs from developing **PARTNERS** and transitional
- countries: - 1 Italian Foundation:
- 1 Italian Association for Social Development
- 12 individuals.

COMMITTEE OF

144 partners:

- 3 Organizations, of which:
- 1 NGO from a developing country;
- 2 Italian Associations;
- 141 individuals.

BOARD OF DIRECTORS

AVSI's Board of Directors is composed as follows: President: Patrizia Savi Vice-President: Alfredo Mantica Members: Daniele Contini, Michele Faldi. Alfredo Mantica, Lorenzo Ornaghi, Alda Maria Vanoni, Giampaolo Silvestri.

AVSI Foundation uses the following institutional bodies to manage its activities.

10

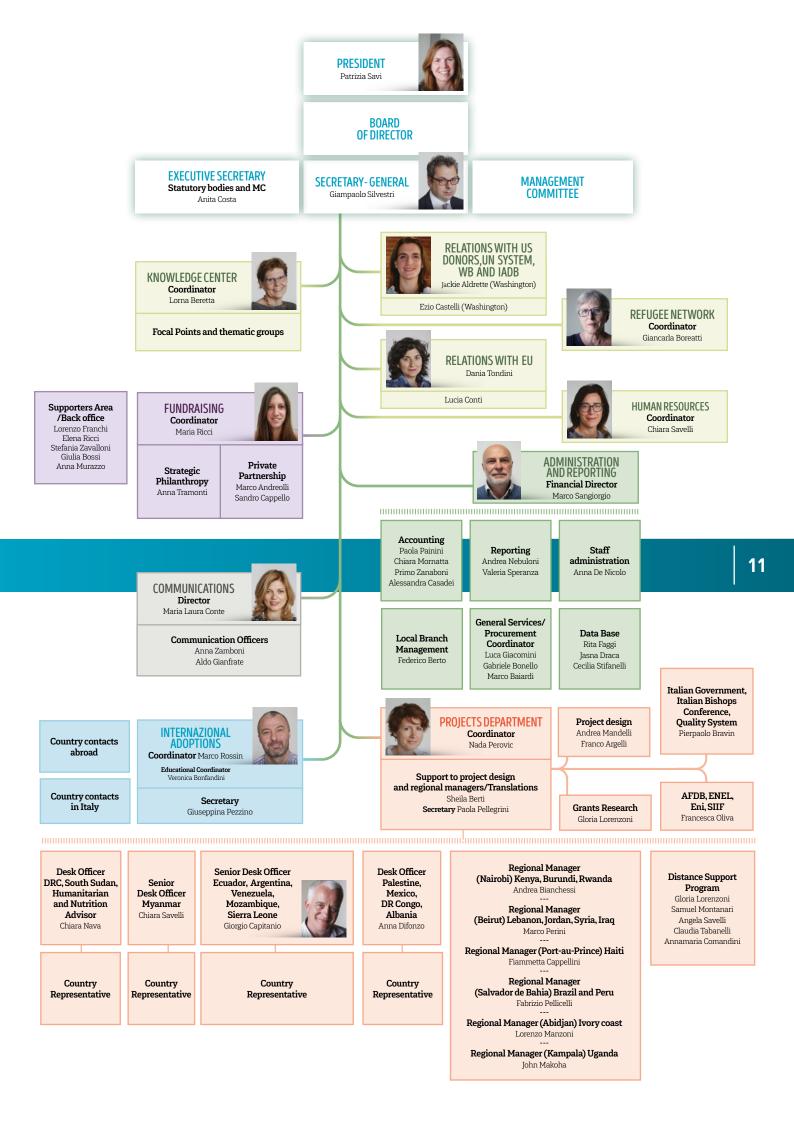
PRESIDENT Patrizia Savi

VICE-PRESIDENT Alfredo Mantica

SECRETY-GENERAL Giampaolo Silvestri

BOARD OF AUDITORS

Michele Grampa President Delia Gatti Alfredo Tradati





Mozambique © Franco Alves Here we present a map of our presence in 30 countries and some selected projects to provide a cross-section of the scope of our work. In particular, this year we've chosen to highlight the Sustainable Development Goals, the global targets objectives contained in Agenda 2030, to which each project responds.

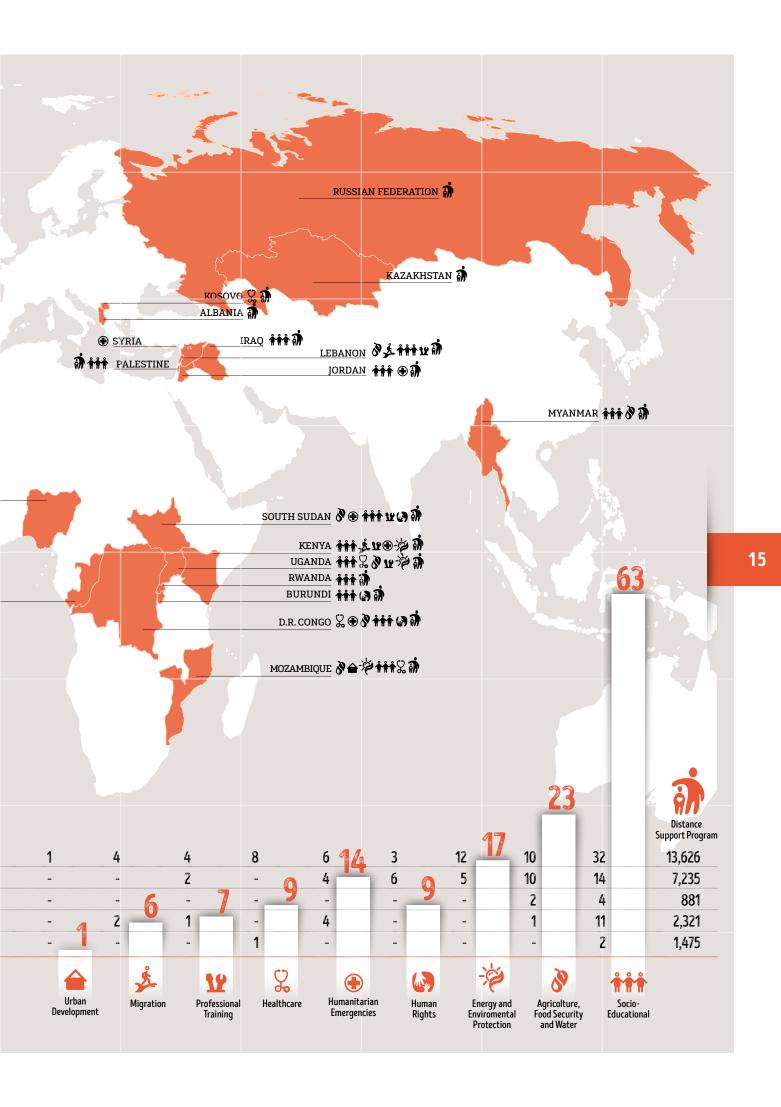
Giampaolo Silvestri



THE COUNTRIES, OUR PROJECTS







> PROJECTS

The projects shown here have been chosen from the dozens completed or under way as emblematic cases of AVSI's work worldwide, selected by geographical area (Latin America, Africa, Asia, the Middle East), for different purposes, scopes, and donors. Together they refer to the whole of AVSI's action, whose direction and method is framed in the Sustainable Development Goals. Objectives that, as per the UN's 2030 Agenda, have never been thought of as separate from each other, but always as integrated, as the projects demonstrate when, implemented on the ground, they face reality.







ALTERNATIVE RESPONSE FOR COMMUNITIES IN CRISIS (ARCCIII) Democratic Republic of Congo, South Kivu province

Period December 2015 - May 2017 **Donor** UNICEF

Partner Search for Common Ground

Activities The project provided humanitarian assistance through the delivery of unconditional cash transfers to displaced families. After a preparation course, involving operators and beneficiaries, the project gave families the freedom to choose how to spend money according to their own needs (food, medical care, lodging, school fees). **People Involved** 100,000 (20,000 families and 50,000 minors)



PLANEAMENTO TERRITORIAL INTEGRADO AND PARTICIPATIVO NA CIDADE DE PEMBA (PLATIP) Mozambique, Pemba,

Cabo Delgado province

Period October 2016 - September 2019

Donor European Union - co-financed with partners **Partner** Pemba Municipality; 3 local NGOs: Khandlelo, Kulima, Forum Terra; 2 Universities: Catholic University of Mozambique (UCM) and University of Lurio (UNILURIO)

Activities This ongoing project involves carrying out studies on Pemba's current housing situation and its integrated urban regeneration plans, not only to find remedies, but also to prevent the formation of informal settlements. In a second phase, it will start concrete actions to improve habitability in response to the needs expressed by the inhabitants themselves who are involved in the evaluation and decision making stages.

17

People Involved 20,000 families and 5,000 minors



EMBRACING DIVERSITY. INCLUSIVE EDUCATION PROGRAM IN PALESTINIAN SCHOOLS Palestine. East Jerusalem,

Bethlehem and Jericho

Period May 2014 - June 2017

Donor Italian Agency for Development Cooperation (AICS) **Partner** Terre des Hommes Italy, Custodia Terrae Sanctae, the Palestinian Education Ministry

Activities The project developed inclusive education programs in 27 Palestinian public and private schools, with the aim of contributing to the overall improvement of the educational system and promoting access to education for children with disabilities or social problems through the participation of all students. The project also introduced new teaching methods, teacher training courses and extracurricular activities with the involvement of the families of the students



STRESS TOLERANT RICE IN VULNERABLE ENVIRONMENT (STRIVE): BUILDING RESILIENCE TO NATURAL DISASTERS IN BURMA THROUGH STRESS TOLERANT RICE VARIETIES

Myanmar, MyaungMya Township in Delta Region and Yamethin Township in the Central Dry Zones


Period October 2015 - September 2017

Donor International Rice Research Institute (IRRI) with funding from USAID

Partner Several local community-based organizations Activities The project will strengthen food security in the target area through improved agricultural productivity and increasing awareness among the population regarding proper nutrition. Awareness-raising campaigns were carried out and training courses and income-generating activities were begun aimed at ensuring the self-sustainability of local communities. People Involved 573 farmers

People Involved 8,000 students and 780 teachers

> PROJECTS





APPUI AU PROGRAMME INTÉGRÉ DE PÉRENNISATION DE CANTINES SCOLAIRES (INTEGRATED SUPPORT FOR SUSTAINABLE SCHOOL CANTEENS AND EARLY GRADE READING IN IVORY COAST)

lvory Coast, municipalities of Cavally, Bafing, Bagoué, Poro, Tchologo, Bounkani and Gontougo

Period February 2016 - February 2021

Donor USDA (United States Department of Agriculture) -McGovern Dole International Food for Education and Child Nutrition Program through the World Food Programme Activities The project is part of a wider work carried out by the WFP to supply school lunches, and aims to improve the quality of reading and writing capabilities of schoolage children, in addition to their nutrition. Activities are organized to train teachers, promote reading and writing in families, and to provide schools with mobile libraries. People Involved 125,000 pupils from 613 schools



INTEGRATED INTERVENTION TO REDUCE SOCIAL, SANITARY AND ECONOMIC VULNERABILITY ON THE ISLAND OF BUGALA, UGANDA Uganda. Island of Bugala

Period August 2014 - April 2017 Donor Cariplo Foundation Partner FinAfrica and Kafophan

Activities With the support of specialist advisers and thanks to the partnership with some local enterprises, an inclusive aquaculture model has been developed and a social enterprise has been launched on the island of Bugala, Uganda. One distinctive element of the enterprise is its business model that enables its workers to become shareholders as an incentive to reach business objectives. In 2016, the social enterprise sold more than 5 tons of fish and expects to involve approximately 200 fish farmers by 2019.

People Involved 200 direct beneficiaries and 600 indirect (by 2019)

19



SUPPORTING VULNERABLE GIRLS AND BOYS TO ACCESS AND REMAIN IN EDUCATION IN LEBANON Lebanon

Period October 2015 – December 2016

Donor Holland, Kuwait, USAID, DFID through UNICEF Activities The objectives of the project are to integrate and support vulnerable children and young people within the Lebanese educational system. This will be done through awareness-raising activities for families to promote enrolment at public schools, school support for students already at school who are experiencing difficulty, basic courses both for children who do not have the minimum skills to access formal education and for younger children who do not have access to kindergarten. People Involved 15,000



KONBIT POU PWOTEKSYON FANM, part of a ten-year long initiative: Actions de Réduction de la Violence communautaire dans les quartiers conflictuels de la capitale Haiti, Port-au-Prince, Cité Soleil and Martissant districts

Period January 2017 – December 2017

Donor UN MINUSTAH mission, CVR section (Community Violence Reduction)

Activities The project, part of a ten-year initiative in Haiti funded by the UN MINUSTAH mission, promotes activities aimed at awareness raising and reconstructing the social fabric in two areas of the capital particularly affected by conflict. Specifically, medical and psychological support is provided, as is support for victims of violence due to community unrest to help them achieve financial independence. This is accompanied by actions to take children associated with armed groups and reintegrate them back into society through the creation of a climate and a culture of acceptance and protection of rights. **People Involved** 200 women, 140 men involved in gender based violence (GBV) activities, 12 associations and 2,000 reached through awareness raising.

> DISTANCE SUPPORT PROGRAM

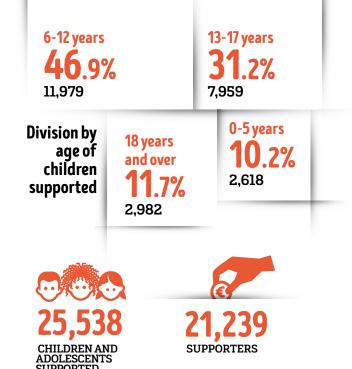


20

The Distance Support program is an original form of "good neighborliness" that **binds children and families from one side of the world to the other**. With an annual contribution, which for those who live in richer countries is equivalent to the cost of a coffee

per day, you can support **projects of different types**: some are aimed at covering the cost of a child's schooling, ensuring medical care, psycho-social support and recreational activities; others work towards offering adolescents longer professional training courses. **A form of help that** – despite the geographical distances -**enables a child to grow within their family** and offers an alternative to those who could be easy prey for recruiters of violent extremism.

This is what Distance Support means: **a donation that sets in motion a virtuous cycle** that allows those in need to have a chance of redemption and allows those who donate to offer a welcome home.



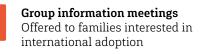
INTERNATIONAL ADOPTIONS <

Every day, AVSI Foundation meets so many children without families worldwide. International adoption is proposed as a concrete expression of love for them.

AVSI has been authorized by the Italian Commission for International Adoptions and works in Brazil, Colombia, Mexico, Lithuania, Albania, Romania, Russian Federation, Kazakhstan and India.



The main stages of adopting with AVSI



International adoption preparation course

Conducted by AVSI social workers and experienced adoptive families.

Follow up interview and choice of country/assignment interview The social work team meets the family to provide more information about the process, availability and to identify the country from which they will adopt.



Waiting period and proposal for matching with the baby During the waiting period, the family is supported using various individual and group meetings, covering various adoption-related topics, including the matching proposal.

Travel arrangements and stay abroad After the family's consent is given, we organize the family's travel and stay in the foreign country. During

we organize the family's travel and stay in the foreign country. During the stay, the family is assisted by an AVSI representative.

Post adoption

For 2 or more years, area social services or AVSI will meet the family for the post-adoption reports to be sent back to the foreign country



© AVSI Staff

Even the most noble ideals must take account of reality and we can't avoid looking at the numbers. They are also an instrument used to measure our work. In particular, we are proud of the fact that of the 115 Italian NGOs surveyed by Open Cooperazione [Italian transparency network], AVSI was ranked first for transparency.

Giampaolo Silvestri



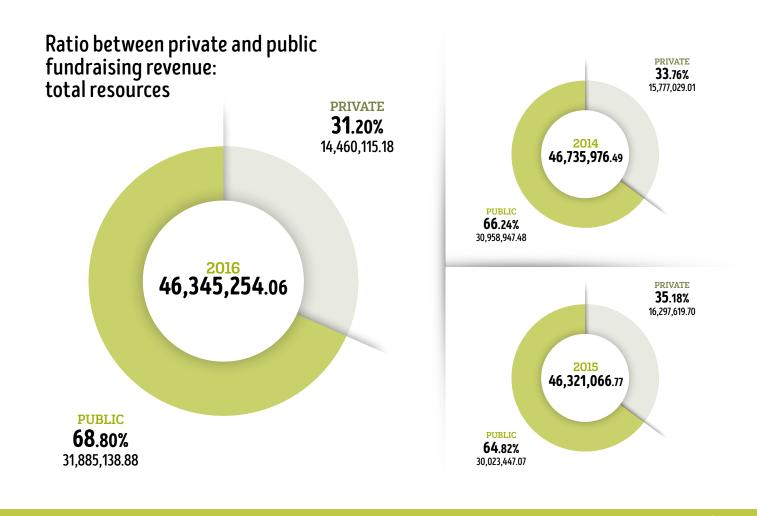
OUR NUMBERS

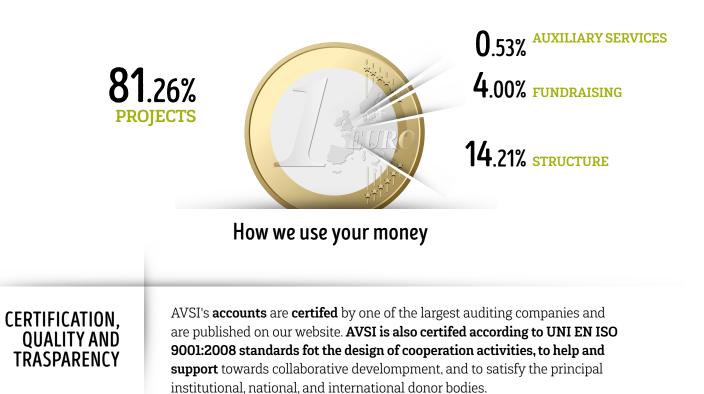
10

do

> FUNDRAISING AND EFFICIENCY







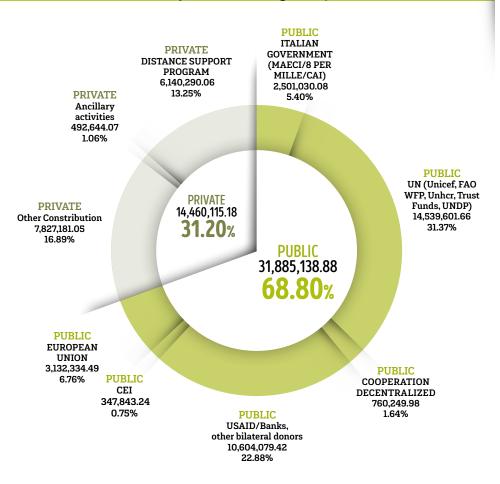
> AGGREGATE FINANCIAL STATEMENT

For some years, given the continuous increase in activity carried out by our overseas offices and to provide a more complete picture of how the Foundation is managed, we have provided an aggregate financial statement.

AVSI's total worldwide income amounts to € 46,321,066. This financial statement is not subject to audit, but the individual financial statements of both the Italian center, and of the overseas centers included in the aggregate financial statement have been certified by leading audit companies.

AVSI's overseas centers included in the aggregate statement are: Burundi, Democratic Republic of Congo, Ecuador, Haiti, Ivory Coast, Jordan, Kenya, Kosovo, Lebanon, Mozambique, Myanmar, Palestine, Peru, Rwanda, South Sudan, Syria, and Uganda.

Aggregate financial statement showing contributions per financing body



AMOUNT BY COUNTRY

Uganda	10,533,047.42
Lebanon	8,540,184.64
DRC	6,709,436.02
Haiti	2,549,772.32
South Sudan	2,131,554.48
Ivory Coast	1,970,995.56
Kenya	1,714,833.46
Mozambique	1,333,477.42
Solidarity	1,180,470.60
Rwanda	1,176,692.61
Brazil	975,564.15
Peru	917,756.01
Jordan	675,918.66
Palestine	642,036.49
Burundi	613,899.73
Ecuador	612,105.31
Sierra Leone	596,851.01
Congo Brazzaville	451,209.69
Myanmar	423,983.32
Nigeria	304,254.60
Italy	281,609.72
Mexico	242,249.91
Albania	232,105.68
Syria	211,051.17
Iraq	210,425.36
Russia	137,574.52
Argentina	115,996.93
Kosovo	103,744.45
Kazakhstan	92,570.43
Ukraine	86,512.00
Venezuela	53,456.03
Nepal	30,200.50
Colombia	23,672.85
Paraguay	22,288.23
Tanzania	7,558.45
Poland	15.00
Other location	440,179.33
	46,345,254.06

Total

ECONOMIC DATA <

AGGREGATE FINANCIAL STATEMENT TO 31ST DECEMBER 2016

INCOME STATEMENT	2016		2015	
CONTRIBUTIONS ASSIGNED TO PROJECTS - OVERSEAS CENTERS				
talian State Contributions	2,089,840		2,741,982	
European Union Contributions	2,615,047		3,186,221	
nternational Organization Contributions	23,410,083		20,801,551	
Local Body Contributions	861,965		297,591	
italian Bishops' Conference Contributions	166,191		377,805	
Private Contributions	5,589,673		7,331,397	
Private DSP Contributions to institutional projects	6,067,939		6,608,930	
Private DSP Contributions	1,193,093		705,393	
CONTRIBUTIONS ASSIGNED TO PROJECTS		41,993,833		42,050,87
CONTRIBUTIONS ASSIGNED TO THE FUNCTIONING OF THE STRUCTURE - OVERSEAS OFFICES				
Italian State Contributions	141,825		346,058	
European Union Contributions	431,675		325,712	
International Organization Contributions	1,507,319		1,081,774	
Local Body and Italian Bishops' Conference Contributions	4,629		2,591	
Private Contributions	1,263,078		1,314,346	
DSP Contributions	767,626		785,131	
International Adoption Contributions	111,200		123,348	
CONTRIBUTIONS ASSIGNED TO THE FUNCTIONING OF THE STRUCTURE	111,200	4,227,351	125,540	3,978,96
		4,227,301	04.022	3,970,90
Consultancy services	0		84,922	
Sponsorship services	99,400		99,000	
Share transfer	24,670	10 4 979	107,313	
INCOME FROM ANCILLARY ACTIVITIES TOTAL CONTRIBUTIONS		124,070 46,345,254		291,23 46,321,06
COSTS INCURRED AND SENDING FUNDS TO PROJECTS		(24,949,640)		(28,209,19)
Projects financed by the Italian State	(881,939)	(24,343,040)	(1,668,353)	(20,203,130
Projects financed by the European Union	(1,523,553)		(1,768,018)	
Projects financed by International Organizations/Other bilateral donors	(13,680,242)		(15,387,368)	
Projects financed by Local Bodies	· · · · · · · · · · · · · · · · · · ·		· · · · · · · · · · · · · · · · · · ·	
Projects intalleed by Local Bolles Projects financed by Italian Bishops' Conference (CEI)	(622,856)		(183,896)	
	(54,717)		(274,581)	
Projects financed only by DSP	(320,480)		(637,109)	
Projects funded by private donors and DSP	(7,865,853)	(1.1.0.0.0.0.0.0.0.0.0.0.0.0.0.0.0.0.0.0	(8,289,871)	
Project personnel costs		(14,005,606)		(12,106,500
TOTAL PROJECT COSTS		(38,955,246)		(40,315,696
HEADQUARTERS PERSONNEL COSTS		(5,076,969)		(4,833,790
OTHER COSTS INCURRED FOR MANAGING THE STRUCTURE		(0,070,000)		(1,000,700
- Costs for raw and auxiliary materials, consumables and merchandise	(353,063)		(345,980)	
- Service costs	(1,724,377)		(1,771,204)	
- Travel and transport	(492,608)		(413,944)	
- Costs for use of third party assets	(854,497)		(642,650)	
- Miscellaneous operating expenses	(392,636)	(3,817,181)	(571,595)	(3,745,373
DEPRECIATION AND WRITE-DOWNS	(332,030)	(3,017,101)	(371,333)	(3,743,373
	(10.070)		(22.002)	
- Depreciation of intangible fixed assets	(16,676)		(22,862)	
- Depreciation of tangible fixed assets	(256,380)	(040.005)	(259,049)	(0.40.00
- Reserves and write-downs	31,051	(242,005)	34,840	(247,07
COSTS TRANSFERRED TO PROJECT MANAGEMENT COSTS TRANSFERRED TO ANCILIARY MANAGEMENT		2,257,423		2,425,72
TOTAL STRUCTURE COSTS		(6,878,732)		(6,400,505
ANCILLARY ACTIVITY COSTS		(0,000,000)		(-,,
- Personnel costs	(12,481)		(60,625)	
- Service costs	(486)		(6,227)	
- Purchase of consumable goods	(66,285)		0	
- Travel and transport	0		(173)	
			(29,002)	
- Funds transfer	(35.899)			
- Funds transfer TOTAL ANCILLARY ACTIVITY COSTS	(35,899)	(115,151)	(10,001)	(96.02)
	(35,899)	(115,151) 396,125	(10,001)	
TOTAL ANCILLARY ACTIVITY COSTS OPERATING RESULT	(35,899)			
TOTAL ANCILLARY ACTIVITY COSTS OPERATING RESULT Other financial income	(35,899)		121	
TOTAL ANCILLARY ACTIVITY COSTS DPERATING RESULT Dther financial income income from shares recorded in working assets				(491,162
TOTAL ANCILLARY ACTIVITY COSTS DPERATING RESULT Dther financial income income from shares recorded in working assets income different from the above	27	396,125	121	(491,162 40,29
TOTAL ANCILLARY ACTIVITY COSTS DPERATING RESULT Dther financial income income from shares recorded in working assets income different from the above interest and other financial expenses	27	396,125 26,456	121	(491,162 40,29 (72,920
TOTAL ANCILLARY ACTIVITY COSTS DPERATING RESULT Dther financial income ncome from shares recorded in working assets ncome different from the above nterest and other financial expenses FINANCIAL INCOME AND EXPENSES	27	396,125 26,456 (97,748)	121	(491,162 40,29 (72,920 (32,629
TOTAL ANCILLARY ACTIVITY COSTS DPERATING RESULT Dther financial income income from shares recorded in working assets income different from the above interest and other financial expenses FINANCIAL INCOME AND EXPENSES Extraordinary income	27	26,456 (97,748) (71,292) 233,773	121	(491,162 40,25 (72,920 (32,629 707,97
TOTAL ANCILLARY ACTIVITY COSTS DPERATING RESULT Dther financial income income from shares recorded in working assets income different from the above interest and other financial expenses FINANCIAL INCOME AND EXPENSES Extraordinary income Extraordinary expenses	27	26,456 (97,748) (71,292) 233,773 (304,559)	121	(491,163 40,25 (72,920 (32,629 707,97 (328,540
TOTAL ANCILLARY ACTIVITY COSTS DPERATING RESULT Dther financial income Income from shares recorded in working assets Income different from the above Interest and other financial expenses FINANCIAL INCOME AND EXPENSES Extraordinary income Extraordinary expenses EXTRAORDINARY INCOME AND EXPENSES EXTRAORDINARY INCOME AND EXPENSES	27 26,428	26,456 (97,748) (71,292) 233,773	121 40,170	(491,163 40,25 (72,920 (32,629 707,97 (328,540
TOTAL ANCILLARY ACTIVITY COSTS DPERATING RESULT Dther financial income Income from shares recorded in working assets Income different from the above Interest and other financial expenses FINANCIAL INCOME AND EXPENSES Extraordinary income Extraordinary expenses EXTRAORDINARY INCOME AND EXPENSES Payables adjustments on projects in currency other than Euros (gains on projects)	27 26.428 81,109	26,456 (97,748) (71,292) 233,773 (304,559)	121 40,170 176,987	(491,162 40,25 (72,920 (32,625 707,97 (328,546
TOTAL ANCILLARY ACTIVITY COSTS OPERATING RESULT Other financial income Income from shares recorded in working assets Income different from the above interest and other financial expenses FINANCIAL INCOME AND EXPENSES Extraordinary income Extraordinary expenses EXTRAORDINARY INCOME AND EXPENSES Payables adjustments on projects in currency other than Euros (gains on projects) Write-down provision project receivables	27 26,428 81,109 (50,000)	26,456 (97,748) (71,292) 233,773 (304,559)	121 40.170 176.987 (9.826)	(491,162 40,25 (72,920 (32,625 707,97 (328,546
TOTAL ANCILLARY ACTIVITY COSTS OPERATING RESULT Other financial income Income from shares recorded in working assets Income different from the above interest and other financial expenses FINANCIAL INCOME AND EXPENSES Extraordinary income Extraordinary expenses EXTRAORDINARY INCOME AND EXPENSES Payables adjustments on projects in currency other than Euros (gains on projects) Write-down provision project in currency other than Euros (losses on projects)	27 26.428 81,109	26,456 (97,748) (71,292) 233,773 (304,559) (70,786)	121 40,170 176,987	(491,162 40,25 (72,920 (32,628 707,97 (328,546 379,42
TOTAL ANCILLARY ACTIVITY COSTS DPERATING RESULT Other financial income Income from shares recorded in working assets Income different from the above Interest and other financial expenses FINANCIAL INCOME AND EXPENSES Extraordinary income Extraordinary expenses EXTRAORDINARY INCOME AND EXPENSES Payables adjustments on projects in currency other than Euros (losses on projects) ADJUSTMENTS TO PROJECTS	27 26,428 81,109 (50,000)	396,125 26,456 (97,748) (71,292) 233,773 (304,559) (70,786) (74,248)	121 40.170 176.987 (9.826)	(491,162 (72,920 (32,622 707,97 (328,546 379,42 (4,680
TOTAL ANCILLARY ACTIVITY COSTS OPERATING RESULT Other financial income Income from shares recorded in working assets Income different from the above interest and other financial expenses FINANCIAL INCOME AND EXPENSES Extraordinary income Extraordinary expenses EXTRAORDINARY INCOME AND EXPENSES Payables adjustments on projects in currency other than Euros (gains on projects) Write-down provision project in currency other than Euros (losses on projects)	27 26,428 81,109 (50,000)	26,456 (97,748) (71,292) 233,773 (304,559) (70,786)	121 40.170 176.987 (9.826)	(96,02 (491,162 40,25 (72,920 (32,625 707,97 (328,546 379,42 (4,680 (149,042 (22,905

values expressed in Euros

> ECONOMIC DATA

AGGREGATE FINANCIAL STATEMENT TO 31ST DECEMBER 2016 BALANCE SHEET

ASSETS	at 31.12.2016		at 31.12.2015	
INTANGIBLE FIXED ASSETS				
Amendments to Statute	2,058		2,646	
Software	13,888		25,985	
Quality certification	2,664		2,891	
Trademark registration	-		-	
Improvements to third party assets	1,626		2,439	
	-	20,236	-	33,96
TANGIBLE FIXED ASSETS				
Land and buildings	3,940,757		3,894,239	
Equipment and machinery	25,536		30,554	
Vehicles	142,259		152,293	
OFFICE FURNITURE	38,758		39,841	
Electronic office machinery	51,209		27,850	
		4,198,519		4,144,77
FINANCIAL FIXED ASSETS		, ,		
Guarantee deposits	1,104		4,433	
Shareholdings in other companies	80,874		85,864	
		81,978	/	90,29
TOTAL FIXED ASSETS		4,300,733		4,269,034
			· · · · ·	
RECEIVABLES				
RECEIVABLES TOWARDS PRIVATE DONORS		1,139,489		1,184,33
Receivables towards customers for ancillary activities		140,064		147,79
Receivables towards social security institutions		8,880		7,39
TAX CREDITS		16,414		9,67
Other receivables		679,241		412,80
Advance Payments to Offices and Local Associations		228,866		318,44
RECEIVABLES TOWARDS INSTITUTIONAL DONORS				
- Projects financed by the Italian State	3,920,799		3,508,106	
- Projects financed by the European Union	16,242,144		5,030,842	
- Projects financed by Inst. Orgs/other bilateral donors	15,964,447		9,200,624	
- Projects financed by Italian Bishops' Conference (CEI)	310,876		623,983	
- Projects financed by Local Bodies	728,712		355,592	
		37,166,978		18,719,14
Towards related entities				
- collectible within next financial year	336,744		-38,933	
- collectible beyond next financial year				
		336,744		-38,93
Towards overseas branches				
- collectible within next financial year	-		117,553	
- collectible beyond next financial year				
				117,55
FINANCIAL ACTIVITY THAT DOES NOT CONSTITUTE				
FIXED ASSETS				
Other securities		53,586		53,61
LIQUIDITY				
Bank and postal deposits	10,027,689		9,527,835	
Cash and cash equivalents on hand	94,860	10,122,549	89,350	9,617,18
TOTAL WORKING ASSETS	1000	49,892,813		30,549,01
ACCRUALS AND DEFERRALS		220,301		126,50
		,001		100,001

ECONOMIC DATA <

AGGREGATE FINANCIAL STATEMENT TO 31ST DECEMBER 2016 BALANCE SHEET

LIABILITIES	at 31.12.2	2016	at 31.12.2	2015
Membership fees		40,918		40,918
Available provision		859,028		859,028
Other reserves		658,552		252,764
Translation reserve		-14,145		1,879
Change in the available provision				
- Adjustments to the available provision	2,030,346		1,840,055	
- Membership fees paid in the financial year	0		0	
- Result for the financial year	156,875	2,187,221	(171,951)	1,668,10
NET EQUITY		3,731,573		2,822,69
EMPLOYMENT SEVERANCE		1,106,541		1,047,94
INDEMNITIES		-		18,78
MEDIUM AND LONG TERM LIABILITIES				
- Long-term Bank Loans	175,212		457,421	
TOTAL MEDIUM AND LONG TERM LIABILITIES		175,212		457,42
		•		
PAYABLES TOWARDS BANKS				
- collectible within next financial year	1,199,432		1,018,288	
- collectible beyond next financial year	1,100,100	1,199,432	1,010,000	1,018,28
PAYABLES TOWARDS PROJECTS				_,010,00
- Italian State	3,714,061		3,989,366	
- European Union	16.600.784		5,043,219	
- International Organizations/Other bilateral donors	18,220,051		12,119,567	
- Local authorities			147,166	
	367,729			
- Italian Bishops' Conference (CEI)	436,129		569,504	
- International Adoptions	28,548		7,896	
- Private donors	1,299,963		1,054,152	
- Distance Support Program	4,102,248		3,941,925	
		44,769,514		26,872,79
PAYABLES TOWARDS SUPPLIERS				
- collectible within next financial year	604,618		572,109	
- collectible beyond next financial year		604,618		572,10
PAYABLES TOWARDS RELATED ENTITIES				
- collectible within next financial year	19,535		42,044	
- collectible beyond next financial year	-	19,535	-	42,04
PAYABLES TOWARDS PROJECT STAFF				
- collectible within next financial year	207,695		210,536	
- collectible beyond next financial year	-	207,695	-	210,53
PAYABLES TOWARDS CENTER STAFF				
- collectible within next financial year	645,537		598,085	
- collectible beyond next financial year	-	645,537	-	598,08
TAX DEBTS				
- collectible within next financial year	212,296		158,544	
- collectible beyond next financial year		212,296		158,54
PAYABLES TOWARDS PENSION AND SOCIAL SECURITY INSTITUTIONS				
- collectible within next financial year	495,234		371,583	
- collectible beyond next financial year	433,434	105 224	5,1,205	271 50
· · · ·		495,234		371,58
PAYABLES TOWARDS OTHERS	000150		474.000	
- collectible within next financial year	966,153	000 150	474,956	474.61
- collectible beyond next financial year		966,153		474,95
TOTAL PAYABLES		49,120,014		30,318,93
ACCRUALS AND DEFERRALS		280,504		278,76

values expressed in Euros

PUBLIC AND PRIVATE DONORS







Donate now

Bank account

IT 04D052160161400000005000 - BIC (Swift code): BPCVIT2S CREDITO VALTELLINESE in the name of AVSI

Post Office account

522474 in the name of FONDAZIONE AVSI ONLUS ONG

Online donations

donazioni.avsi.org

5 per 1000 donations

C. F. 81017180407

AVSI Italy

20158 Milan, Via Legnone, 4 +39.02.6749881 - milano@avsi.org 47521 Cesena (FC), Via Padre V. da Sarsina, 216 +39.0547.360811 - cesena@avsi.org www.avsi.org

AVSI-USA

DC Area Office 8730 Georgia Avenue, Suite 512 Silver Spring, MD 20910 +1-301-589-9009 infoavsi-usa@avsi.org - www.avsi-usa.org

