

2017 performance highlights

Reported movement ↓1.7% Organic movement ↑1.1%

EU242.2m

2017	EU242.2m
2016	EU246.4m

Equivalent units (EU)

Net cash from operating activities

2017 increase of £584m 2017 free cash flow(ii) £2,663m ↑£566m

£3,132m

2017	£3,132m
2016	£2,548m

Alcohol in society

264 programmes

2017	264
2016	335

Reach and impact of responsible drinking programmes

Reported movement ↑14.9% Organic movement ↑4.3%

£12,050m

2017	£12,050r	
2016	f10.485m	

Earnings per share (eps)

Reported movement ↑18% Eps before exceptional items⁽ⁱⁱ⁾ movement ↑21%

106.0p

2017	·	106.0p
2016		89.5p

Health and safety

2017	1.14△
2016	1.44

Lost-time accident frequency(iv)

Operating profit

Reported movement ↑25.3% Organic movement ↑5.6%

£3,559m

2017	£3,559m
2016	£2,841m

Total recommended dividend

1 5%

62.2p

2017	62.2p
2016	59.2p

Water efficiency^(v)

4.961/1

4.96l/l△
5.131/1

(i) Net sales are sales less excise duties. See definition on page 105. (ii) See definitions and reconciliations on page 55. (iii) Includes recommended final dividend of 38.5p. (iv) Per 1,000 full-time employees. (v) Data for the year ended 30 June 2016 has been restated in accordance with Diageo's environmental reporting methodologies. Δ Within PwC's independent limited assurance scope. For further detail and the reporting methodologies, see our Sustainability & Responsibility Performance Addendum 2017.

NORTH AMERICA

EU47.4m

Reported: ↑1% Organic: ↑2%

Net sales(i)

£4,161m

Reported: ↑17% Organic: ↑3%

Operating profit(ii)

£1,899m

Organic: ↑4% Read more **p28 & 29**

EUROPE, RUSSIA AND TURKEY

Fl J44.4m

Reported: ↑1% Organic: ↑3%

Net sales(i)

£2,824m

Organic: ↑5%

Operating profit(ii)

£936m

Reported: ↑17% Organic: ↑8%

Read more **p30 & 31**

AFRICA

EU32.2m

Reported: ↑3% Organic: ↑3%

Net sales(i)

£1,556m

Reported: ↑11% Organic: ↑5%

Operating profit(ii)

Reported: ↑3% Organic: ↑10%

Read more p32 & 33

LATIN AMERICA AND CARIBBEAN

EU21.1m

Reported: ↑2% Organic: ↑2%

Net sales(i)

£1,044m Reported: ↑21%

Organic: ↑9%

Operating profit(ii)

Reported: ↑26% Organic: ↑15%

Read more p34 & 35

ASIA PACIFIC

EU97.1m Reported: √6%

Organic: √1%

£2,419m Reported: 17%

Organic: ↑3%

Operating profit(ii)

Reported: ↑23% Organic: ↑4%

Read more **p36 & 37**

⁽i) Does not include corporate net sales of £46 million (2016 - £36 million). (ii) Excluding exceptional operating charges of £42 million (2016 - £167 million) and net corporate operating costs of £189 million (2016 - £150 million).



Diageo in 2017

Diageo is a global leader in beverage alcohol with an outstanding collection of brands across spirits and beer.

Our products are sold in more than 180 countries around the world. Our brands include Johnnie Walker, Crown Royal, JɛB, Buchanan's and Windsor whiskies, Smirnoff, Cîroc and Ketel One vodkas, Captain Morgan, Baileys, Don Julio, Tanqueray and Guinness.

Our performance ambition is to be one of the best performing, most trusted and respected consumer products companies in the world.

We are proud of the brands we make and the enjoyment they give to millions. We are passionate about alcohol playing a positive role in society as part of a balanced lifestyle. This is central to our purpose to help people celebrate life.

Cover image: Diageo Cambus Cooperage, Scotland. Image inspired by a submission to our employee competition 'The Big Picture', by Graduate Trainee, Rory Slater. Rory's photo won the 'Proud of what we do' category. Each competition category celebrates one of Diageo's values.

For more information about Diageo, our people and our brands, visit **www.diageo.com**.

Visit Diageo's global responsible drinking resource, **www.DRINKiQ.com**, for information, initiatives, and ways to share best practice.

In addition, Diageo has prepared a Sustainability & Responsibility Performance Addendum 2017, which is available on **www.diageo.com**. It outlines further economic, social and environmental disclosures in line with the Global Reporting Initiative Sustainability G4 Guidelines and the United Nations Global Compact advanced reporting criteria.

Diageo is listed on both the London Stock Exchange (DGE) and the New York Stock Exchange (DEO).

This is the Annual Report 2017 of Diageo plc for the year ended 30 June 2017 and it is dated 27 July 2017. The Annual Report is made available to all shareholders on Diageo's website (www.diageo.com).

This report includes names of Diageo's products, which constitute trademarks or trade names which Diageo owns or which others own and license to Diageo for use. In this report, the term 'company' refers to Diageo plc and the terms 'group' and 'Diageo' refer to the company and its consolidated subsidiaries, except as the context otherwise requires.

Diageo's consolidated financial statements have been prepared in accordance with International Financial Reporting Standards (IFRS) as adopted for use in the European Union (EU) and IFRS as issued by the International Accounting Standards Board (IASB). References to IFRS hereafter should be construed as references to both IFRS, as adopted by the EU, and IFRS, as issued by the IASB. Unless otherwise indicated, all financial information contained in this document has been prepared in accordance with IFRS.

Unless otherwise stated in this document, percentage movements refer to organic movements which are non-GAAP financial measures. For a definition of organic movement and reconciliations of non-GAAP measure to GAAP measures see page 52. Share, unless otherwise stated, refers to value share. Unless otherwise stated in this document, the percentage figures presented are reflective of a year-on-year comparison, namely 2016-2017, only.

The brand ranking information presented in this report, when comparing information with competitors, reflects data published by sources such as Impact Databank. Market data information and competitive set classifications are taken from independent industry sources in the markets in which Diageo operates. © Diageo plc 2017

Diageo plc is incorporated as a public limited company in England and Wales.
Diageo was incorporated as Arthur Guinness Son and Company Limited on
21 October 1886. The group was formed by the merger of Grand Metropolitan Public
Limited Company (GrandMet) and Guinness PLC (the Guinness Group) in December
1997. Diageo plc's principal executive office is located at Lakeside Drive, Park Royal,
London NW10 7HQ and its telephone number is +44 (0) 20 8978 6000.

Cautionary statement: this document contains 'forward-looking' statements For our full cautionary statement, please see on page 159.

Contents

	90
— Directors' report	88
— Directors' remuneration report	68
— Report of the Audit Committee	65
— Corporate governance report	60
— Executive Committee	59
Secretary	58
Governance — Board of Directors and Company	
GAAP measures to GAAP measures	52
 Definitions and reconciliations of non- GAAP measures to GAAP measures 	
— Sustainability & Responsibility review	40
— Category review	38
— Business reviews	28
— Group financial review	22
management and principal risks	19
— How we protect our business: risk	
— Our strategy in action	16
— Market dynamics	14
— Chief Executive's statement	12
— Chairman's statement	10
key performance indicators	30
— How we measure performance:	0,
— Our brands	07
— Our strategy — Our global reach	06
— Our strategy	02
— Our business model	02

for shareholders

157

Our business model

Diageo is a global leader in beverage alcohol with iconic brands across spirits and beer. We truly understand the consumer and have world-class marketing and innovation skills to build powerful brands that play a positive role in society.

Our organisation is structured into a market-based business model, applying country-specific strategies to meet consumer and customer needs.

Our business model enables us to identify and act on consumer trends early and deliver sustainable performance.

We do this by identifying and executing against the most valuable growth opportunities, using our global expertise to supply our brands efficiently and effectively, and sourcing and producing locally where optimal to do so.

We aim to deliver returns for shareholders, while creating value for our customers and employees. In everything we do, we set out to make a positive contribution to society.

Global leader

Broad portfolio

draw on a portfolio of global and local brands to best meet their consumer and customer needs.

Global reach

180 countries; we have a leading position in the geographies that will generate most of the medium-term industry growth and have broad reach in key markets, the United States and Europe.

Our role in society

role in society. Increasing access to opportunity to support thriving communities and reducing our environmental impact.

Financial strength

Strong financial returns and consistent financial performance.

Efficient supply and procurement High-quality manufacturing and

Brilliant execution

Cutting-edge consumer insights and marketing, scalable innovation, and valuable winning relationships with our customers through distribution and sales.

Strength through global reach and iconic brands

We build global brands alongside local stars. These brands have broad consumer appeal across geographies to meet demand now and in the future.

We produce

We are committed to efficient, sustainable production to the highest quality standards.

We market

We invest in world-class marketing to build our brands, focused on programmes which recruit and re-recruit consumers responsibly.

We innovate

Led by consumer insights, we unlock new opportunities through our recruit, re-recruit, disrupt approach.

We work to extend our sales reach by ensuring our products are available where people want them and by delivering memorable consumer experiences

Doing business the right way

For us, standards are everything, from how we produce and market our brands, to how we innovate and sell, and in governance and ethics as set out in our Code of Business Conduct.





Agile business model

- Market-based
 Consumer insights: Our in-market teams are able to identify trends more accurately and quickly, delivering more locally relevant solutions.
- Portfolio strategy: We have the flexibility to select the best portfolio of brands to capture the unique consumer opportunity in each market, and then to invest directly against the most valuable growth opportunities.
- -Supply resources: Our markets are designated as import markets; import and third party production markets; or import and local-owned production markets.

Global functions

Our markets are supported by a global structure and shared services designed to drive efficiency, share best practice, impart knowledge and help build capability at a local level, as well as set the standards for governance of controls, compliance

Our people
We want all our employees around the world to reach their full potential and play their part in the success of our business. To achieve this we have created a diverse and inclusive culture, with shared values and a common purpose.

DIAGEO ANNUAL REPORT 2017

Our strategy

Growth in the spirits category is being driven by population and income growth, and the increasing penetration of spirits in emerging markets. We aim to grow our participation in international premium spirits.

Our strategy is to support premiumisation in developed markets and increase our spirits participation in emerging markets through categories that give us access to the growing middle class consumer.

To support this, we participate in both beer and organisational scale and distribution reach, allows consumers to access our brands at affordable price

Our broad portfolio means we have leading across price points.

and sustainable way.

Our strategy is delivered through

Six executional priorities



Keep premium core vibrant
Our premium core brands account for roughly two thirds of Diageo's net sales. Ensuring we have a vibrant premium



Increase participation in mainstream spirits

Mainstream spirits is a sizeable and growing opportunity. We have rapidly invested in mainstream spirits and now have a strong foundation from which to drive growth.



Continue to win in reserve

We build our reserve brands by ensuring they are available in the most influential accounts and build their reputation



Drive innovation at scale

We build on our existing brands, fulfil new consumer occasions and create the brands of tomorrow with a focus



Build an advantaged route to consumer

Consumers are at the heart of our business; using insights we ensure we understand where we invest our resources and that our brands show up consistently.



Embed productivity to drive out costs

and invest in growth

We are focused on everyday efficiency, effectiveness
and agility to reduce costs and create fuel for our growth.

Our strategy in action pages 16 & 17.

Our sustainability and responsibility priorities and our commitment to governance and ethics



Creating a positive role for alcohol in society

We are committed to alcohol playing a positive role in society with our work to tackle alcohol misuse alongside the industry We remain focused on delivering the five Global Producers' Commitments[®] and our own stretching 2020 targets.

For more information on the Beer, Wine and Spirits Producers' Commitments, visit www.producerscommitments.org.





Building thriving communities
We want to continue to make Diageo a great, safe and diverse place to work for our people. We want to build sustainable supply chains and create programmes that empower communities and individuals and increase their access to opportunity.



Reducing our environmental impact

We are dependent on the natural resources we share with the communities around us, and with the wider world. We are working to reduce our impact in the areas of water, carbon, packaging, and waste.



Highest standards of governance and ethics We are constantly looking for ways to strengthen our culture of integrity to help our people make the right choices. For example, within 30 days of joining, all employees complete our Code of Business Conduct training, which sets out our commitment to conducting business in accordance with the laws and regulations to which our activities are subject, in a way that brings to life our purpose and values.





We measure progress against our strategy using the following financial and non-financial indicators

Outcomes of our strategy

- Efficient growth
- 2 Consistent value creation
- 3 Credibility and trust
- **4** Motivated people

Organic net sales growth	0
Organic operating margin improvement	0
Earnings per share before exceptional items	0
Free cash flow	0
Return on average invested capital	2
Total shareholder return	2
Reach and impact of responsible drinking programmes	34
Health and safety	34
Water efficiency	08
Carbon emissions	08
Employee engagement index	34

See our key performance indicators (KPIs) on pages 8 & 9

05 DIAGEO ANNUAL REPORT 2017 Our global reach

Our global reach

Diageo is the leading international spirits player in every region of the world. This regional profile provides us with exposure to the greatest consumer growth opportunities in our sector. We operate as a market-based business and have a presence in over 180 countries. We employ more than 30,400 talented people across our global business.

% Share of net sales by our markets(i)

Each of our markets is accountable for its own performance and for driving growth



(i) Based on reported net sales for the year ended 30 June 2017. Does not include corporate net sales of £46 million.

Our markets
■ US Spirits
■ Diageo Beer Company USA (DBC USA)
■ Canada
■ Europe
■Turkey
Russia
■ East Africa
■ Africa Regional Markets (ARM)
■ Nigeria
South Africa
Paraguay, Uruguay and Brazil (PUB)
Mexico
Central America and Caribbean (CCA)
Andean (Colombia and Venezuela)
Peru, Ecuador, Bolivia, Argentina, Chile (PEBAC)
■India
■ Greater China
■ Australia
■ South East Asia
■ North Asia

Diageo reports as five regions









■ Travel Retail Asia and Middle East



	6	6	6	6	G.
	North America	Europe, Russia and Turkey	Africa	Latin America and Caribbean	Asia Pacific
% Share by region					
Volume (%)	19.6	18.3	13.3	8.7	40.1
Net sales ⁽ⁱ⁾ (%)	34.7	23.4	13.0	8.7	20.2
Operating profit before exceptional items(ii) (%)	50.1	24.7	5.8	6.6	12.8
Operating profit(iii) (%)	50.7	24.0	5.8	6.7	12.8
Number of responsible drinking programmes (%)	26.9	34.8	7.2	12.2	18.9
Water withdrawal (%)	11.1	39.4	37.7	1.4	10.4
Carbon emission ^(iv) (%)	7.9	42.3	37.7	2.6	9.5
Number of employees(v) (%)	9.2	36.5	16.3	9.1	28.9

⁽i) Does not include corporate net sales of £46 million. (ii) Excluding exceptional operating charges of £42 million (2016 – £167 million) and net corporate operating costs of £189 million (2016 – £150 million). (iii) Excluding net corporate operating costs of £189 million (2016 – £150 million). (iv) Excludes corporate offices which account for <2% of combined impacts. (v) Employees have been allocated to the region in which they reside.

Our brands

Our global reach is matched by our broad portfolio of international and local brands. Our portfolio plays across categories and price tiers, enabling us to participate where the consumer opportunity is greatest to support consistent, reliable growth. We own two of the top five largest spirits brands in the world, Johnnie Walker and Smirnoff, and 20 of the world's top 100 spirits brands.

Using local market insights, our teams select the most relevant brands from our global portfolio to meet the consumer opportunity in their market. A selection of our brands are included in the table below

Global giants(i)

Our business is built around our six biggest global brands.











Reserve(iii)

Exceptional spirits brands at above-premium price points

to capture the global luxury opportunity.



Local stars(ii)

Can be individual to any one market, and provide a platform for our business to grow.











































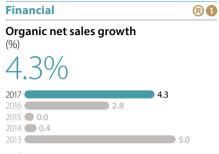




07 DIAGEO ANNUAL REPORT 2017 Key performance indicators

How we measure performance:

Key performance indicators



Definition

Sales growth after deducting excise duties, excluding the impact of exchange rate movements, acquisitions and disposals.

Why we measure

This measure reflects our performance as the result of the choices made in terms of category and market participation, and Diageo's ability to build brand equity, increase prices and grow market share.

Performance

Organic net sales growth was driven by 1.1% volume growth and 3.2% positive price/mix. Overall, pricing is muted across many of our markets but mix remains strong.

More detail on page 23

Non-Financial

Alcohol in society (reach and impact of responsible drinking programmes)





Definition

Number of programmes supported by Diageo that aim to reduce harmful drinking.

Why we measure

We put our resources and skills into programmes that encourage a responsible attitude to alcohol and are effective in preventing and reducing alcohol misuse, and work with others to maximise impact. Evaluating the impact of our programmes is challenging, but essential in ensuring we properly address the risk of harm to consumers or communities.

Performance

We supported fewer programmes than last year as we aimed to concentrate our efforts on those that will have the biggest impact on the issues we aim to address. We share case studies of how we evaluate the programmes on www.diageo.com. In 2017, 95% of our top 19⁽ⁱⁱ⁾ countries evaluated their programmes, compared with 84% in 2016.

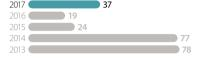
More detail on page 41

Financial

R 1

Organic operating margin improvement (bps)

37bps



Definition

The percentage point movement in operating profit before exceptional items, divided by net sales after excluding the impact of exchange rate movements and acquisitions and disposals.

Why we measure

The movement in operating margin measures the efficiency of the business. Consistent operating margin improvement is a business imperative, driven by investment choices, our focus on driving out costs across the business and improving mix.

Performance

On an organic basis operating margin expanded 37bps driven by our productivity programme which enabled gross margin expansion, marketing efficiencies and overhead savings.

More detail on page 23

Non-Financial

34

34

Health and safety (lost-time accident frequency per 1,000 full-time employees)

1.14



Definition

Number of accidents per 1,000 full-time employees and directly supervised contractors resulting in time lost from work of one calendar day or more.

Why we measure

Safety is a basic human right: everyone has the right to work in a safe environment, and our Zero Harm safety philosophy is that everyone should go home safe, every day, everywhere.

Performance

LTAs were down 21% compared with 2016. We focused on markets in particular need of improvement, embedding compliance to our core standards and programmes, while maintaining strong performance in our more established markets. However, progress was overshadowed by the death of a contractor cleaner in India; our investigation showed that our protocols and procedures are the right ones, and we are working to ensure consistent compliance in all markets.

More detail on page 44

Financial



Earnings per share before exceptional items (pence)(i)

108.5p



Definition

Profit before exceptional items attributable to equity shareholders of the parent company, divided by the weighted average number of shares in issue.

Why we measure

Earnings per share reflects the profitability of the business and how effectively we finance our balance sheet. It is a key measure for our shareholders.

Performance

Eps before exceptional items increased 19.1 pence as favourable exchange, organic operating profit growth and higher income from associates more than offset the negative impact from higher tax charges and the exchange impact on reported tax.

More detail on page 24

Non-Financial

03

Water efficiency(iii)

4961/14



Definition

Ratio of the amount of water required to produce one litre of packaged product.

Why we measure

Water is the main ingredient in all of our brands. To sustain production growth and respond to the growing global demand for water while scarcity increases, we aim to improve efficiency, minimising our water use particularly in water-stressed areas.

Performance

Water efficiency improved by 3.3% compared to 2016 and 40% versus our 2007 baseline, with particular progress in markets with sites in water-stressed locations.

More detail on pages 48-49

We use the following 11 key performance indicators (KPIs) to measure our financial and non-financial performance.

Our KPIs measure progress against our strategy. Our performance against our KPIs are explained below:

Relevance to strategy

- Efficient growth
- 2 Consistent value creation
- Credibility and trust
- 4 Motivated people

Financial



Free cash flow

(£ million)

£2,663m



Definition

Free cash flow comprises the net cash flow from operating activities aggregated with the net cash received/paid for loans receivable and other investments, and the net cash cost paid for property, plant and equipment, and computer software.

Why we measure

Free cash flow is a key indicator of the financial management of the business and reflects the cash generated by the business to fund payments to our shareholders and acquisitions.

Performance

Improvement was driven by favourable exchange, higher organic operating profit growth and favourable working capital movement, driven by improvement in debtor collection, partially offset by higher tax payments.

More detail on page 24

Financial

Return on average invested capital

13.8%



Definition

Profit before finance charges and exceptional items attributable to equity shareholders divided by average invested capital. Invested capital comprises net assets aggregated with exceptional restructuring costs and goodwill at the date of transition to IFRS, excluding post employment liabilities, net borrowings and non-controlling interests.

Why we measure

ROIC is used by management to assess the return obtained from the group's asset base. Improving ROIC builds financial strength to enable Diageo to attain its financial objectives.

Performance

Favourable exchange and organic operating profit growth resulted in an increase in ROIC, partially offset by higher tax charges.

More detail on page 24

Financial



08

Total shareholder return

(%

2

12%



Definition

Percentage growth in the value of a Diageo share (assuming all dividends and capital distributions are re-invested).

Why we measure

Diageo's Directors have a fiduciary responsibility to maximise long-term value for shareholders. We also monitor our relative TSR performance against our peers.

Performance


Diageo delivered total shareholder return of 12% as dividends paid increased by 5% and share price increased driven by underlying business improvement and exchange.

Non-Financial



Carbon emissions(iii) (1,000 tonnes CO₂e)

634△



Definition

Absolute volume of carbon emissions, in 1,000 tonnes.

Why we measure

Carbon emissions are a key element of Diageo's, and our industry's, environmental impact. Reducing our carbon emissions is a significant part of our efforts to mitigate climate change, positioning us well for a future low-carbon economy, while creating energy efficiencies and savings now.

Performance

Carbon emissions reduced by 5.6% in 2017, and by 40% against the 2007 baseline despite increased production volumes.

Non-Financial



Employee engagement index

75%



Definition

Measured through our Values Survey; includes metrics for employee satisfaction, loyalty, advocacy and pride.

Why we measure

Employee engagement is a key enabler of our strategy and performance. The survey allows us to measure, quantitatively and qualitatively, how far employees believe we are living our values. The results inform our ways of working, engagement strategies and leadership development.

Performance

93% of our people participated in our Values Survey (23,043 of the 24,733 invited). 75% were identified as engaged, a drop of 2% as discussed on page 45. 89% declared themselves proud to work for Diageo, up 1% on 2016.

Remuneration

Some KPIs are used as a measure in the incentives plans for the remuneration of executives. These are identified with the symbol @.

See our Directors' remuneration report from **page 68** for more detail.

- (i) For reward purposes this measure is further adjusted for the impact of exchange rates and other factors not controlled by management, to ensure focus on our underlying performance drivers.
- (ii) The top 19 countries are those with the highest net sales.
- (iii) In accordance with Diageo's environmental reporting methodologies and WRI/WBCSD GHG Protocol, data for each of the four years in the period ended 30 June 2016 has been restated.
- Within PwC's limited assurance scope.
 See page 158 for further details.

10 DIAGEO ANNUAL REPORT 2017 Chairman's statement

Chairman's statement

"Diageo has a rich heritage, quality brands, creativity, talented people and a commitment to delivering growth responsibly. On joining the Diageo Board in July 2016, and subsequently becoming Chairman in January 2017, I found Diageo to be a company in transformation, focused on the consumer."

Javier Ferrán, Chairman



Good progress

It is an honour to serve as Chairman of Diageo. This year saw good progress towards our ambition to become one of the best performing, most trusted and respected consumer products companies in the world.

I would like to thank Ivan, our Chief Executive, the Executive team and all Diageo employees globally who worked to deliver this year's performance. The commitment of all our people around the world to living our values and purpose – to celebrate life every day, everywhere – is one of the many reasons the company is performing well.

Opportunity for growth

Diageo is a global leader in an attractive industry, and has a strong footprint in developed markets that complements our position in emerging markets. Our opportunity for growth is supported by premiumisation and demographics. As incomes continue to grow, international premium spirits will become available to more than 730 million new consumers over the next decade. Additionally, we will see significant growth in the population of legal purchase age consumers, half of whom will come from India and Africa. Our portfolio of brands, and the balance inherent in our geographic footprint, means we are well placed to take advantage of these opportunities today and in the future.

Diageo has a clear strategy, and during the past year, the Executive Committee led by Ivan and our market teams have continued to make strong progress with broad based growth across regions, and global, local and reserve brands.

Value creation

We are committed to delivering sustainable value for our shareholders. In the first year into our medium term guidance we have delivered a strong sets of results that reported progress against all efficient growth and value creation KPIs. Ivan will cover our efficient growth KPIs in his statement.

Recommended final dividend per share

38.5p +5%

2016: 36.6p

Total dividend per share⁽ⁱ⁾

62.2p \(\tau_5\)%

2016: 59.2p

Total shareholder return (%)

12%

2016: 17

Chairman's statement DIAGEO ANNUAL REPORT 2017 11

Looking to our value creation KPIs, return on invested capital (ROIC) was up 175bps to 13.8% and total shareholder return was 12%.

Our aim is to maintain dividend cover (the ratio of basic earnings per share before exceptional items to dividend per share) in the range of 1.8 to 2.2 times. The recommended final dividend is 38.5 pence per share, an increase of 5% consistent with the interim dividend. This brings the full year dividend to 62.2 pence per share. We continue to expect to maintain dividend increases at roughly a mid-single digit rate until cover is back in range. Subject to shareholder approval the final dividend will be paid to UK holders on 5 October 2017. Payment to US ADR holders will be made on 11 October 2017.

On 26 July 2017, the Board approved a share buyback programme of up to £1.5 billion in financial year 2018, following three years of consistently improving cash flow generation.

Business environment

Diageo continues to manage and respond to geopolitical volatility around the world. Negotiations on the UK's exit from the European Union, a shift in emphasis in US trade policy and a broader resurgence of economic nationalism create uncertainty for business. However, our leadership position in many markets, and the work we have done to improve business agility, means we are more resilient and better positioned to navigate and respond to changes in the external operating environment. Our experience in working with governments and other stakeholders to support global trade, develop local value chains, empower communities and promote responsible drinking, means we have a strong platform to protect and unlock growth in the markets in which we operate.

Our role in society

Doing business in a way we can be proud of has always been a priority for Diageo. Our aim is to create value beyond the significant economic contribution we make to communities.

Diageo's approach is based on three sustainability and responsibility priorities, which are the most material to the business and our stakeholders:

- Creating a positive role for alcohol in society
- Building thriving communities
- Reducing our environmental impact

Alcohol is an established part of how many people socialise and celebrate life in many societies around the world, and we are proud that our brands are chosen for these occasions. Diageo works with governments, partners and other stakeholders all around the world to target specific issues such as drink driving, underage drinking or heavy episodic drinking, with programmes that aim to change behaviour and reduce harm.

Programmes such as Learning for Life, which creates opportunities for training and careers in the hospitality industry, and Plan W in Asia, which empowers women through learning, both support our alcohol in society agenda and demonstrate our commitment to supporting the communities in which we operate. We have even more scope to have a positive impact, through the full value chain of our business, which connects us to millions of people through the sourcing, making and selling of our products.

Our supply chain work is a crucial element in ensuring that we are environmentally sustainable as a business and play our part in addressing climate change. We have made significant progress over recent years in reducing the environmental impact of our operations and our supply chain on water, greenhouse gas emissions, waste and packaging.

We are clear on the behaviours and values we expect all employees to live by. This year, every employee in the business did refresher training on our Code of Business Conduct, to aid us all in making the right decisions, each and every day.

Diversity

Diversity helps our business to grow. At Diageo we respect the unique contribution each person makes to our business. I am particularly proud that Diageo has focused on achieving greater diversity at the most senior level. 40% of our Board members and 40% of our Executive Committee are women. Diageo's Executive Committee is a team of highly successful men and women who represent six different nationalities, speak multiple languages and have lived and worked across the globe in their careers to date. This year, Diageo was ranked 10th out of more than 3,000 companies from around the world in Equileap's Gender Equality Global Report and Ranking. We are proud of this achievement and are continuing to increase the representation of women in our senior leadership, towards our target of 35% by 2020.

Board changes

At the end of December 2016, Franz Humer retired from the Board after almost 12 years of service. I would once again like to thank Franz for his leadership and assistance in a smooth transition. Under his chairmanship, Diageo's share price grew 128% and he stepped down with the company on a sound footing for the future.

In September 2016, following her appointment as GSK CEO, Emma Walmsley stood down from the Board. Emma joined our Board as a Non-Executive Director in January 2016 and I would like to thank Emma sincerely for her contribution to the Board during this time.

Philip Scott stood down from his role as Chair of Diageo's Audit Committee in December 2016, and after almost 10 years of service will retire from the Board at the 2017 AGM. Alan Stewart was appointed Chair of Diageo's Audit Committee, effective 1 January 2017. Alan's experience in retail, travel and banking, as well as his background in accountancy and financial management, will serve Diageo well in this important role.

In July 2017, Ursula Burns' appointment to the Board as a Non-Executive Director was announced, effective April 2018. Ursula's significant and senior expertise in corporate services, manufacturing and product development will be a valuable addition to the Board. I look forward to welcoming Ursula.

Looking ahead

Diageo made good progress this year. The Board is confident that the company has the right strategy, leadership and culture to deliver on its full potential. The commitment of the Board and the Executive team remains unwavering in pursuit of delivering value for all stakeholders.

Javier Ferrán Chairman 12 DIAGEO ANNUAL REPORT 2017 Chief Executive's statement

Chief Executive's statement

"We continue to build a stronger, more consistent, better performing company. We are delivering against our strategy and this is coming through in our performance. We built on the improved performance we announced last year."

Ivan Menezes, Chief Executive



Performance review

We delivered organic net sales up 4.3%, driven by organic volume up 1.1% and strong price mix with broad based growth across categories and regions. Organic operating margin expanded by 37bps driven by our global productivity programme and positive mix.

Reported net sales and operating profit were up 15% and 25% respectively, reflecting favourable exchange and accelerated organic growth. Operating profit grew 5.6% on an organic basis.

All regions delivered organic net sales growth and we reported broad based growth across all categories, except vodka. Our global giant brands delivered organic net sales up 3%, with Johnnie Walker, Captain Morgan, Baileys and Tanqueray in growth in every region. Smirnoff organic net sales were down 1%, still challenged in a competitive vodka category in the US, and Guinness organic net sales were flat, impacted by weakness in Nigeria and Kenya.

Earnings per share before exceptional items was up significantly at 21% driven by exchange benefits, organic growth and higher associate income.

Our focus on cash conversion and working capital contributed to deliver free cash flow at £2.7 billion, up £566 million in the year. Our cash conversion continues to be strong at 107%.

A year of progress

We made good progress against the three focus areas we identified for the year: US spirits, scotch and India. Organic net sales growth in US spirits, scotch and India were 3.4%, 4.7% and 1.9% respectively. I am pleased with the momentum we built in the scotch category during the year, and, in the US, share gains were achieved in all key categories, except vodka. In India, we experienced a challenging environment with demonetisation and the Supreme Court ruling, banning sales by outlets near highways.

When I laid out our Performance Ambition, the most important change I wanted to drive was to put the consumer at the heart of the business – and we have made great progress:

Volume movement 1 70/2

2016: 10.1%

Organic volume movement

↑1.1%

2016: 1.3%

Net sales movement

14.9%

2016: ↓3.0%

Organic net sales movement

.4.3%

2016: 12.8%

Operating profit movement

 $^{\uparrow}25.3\%$

2016: 个1.6%

Organic operating profit movement

↑5.6%

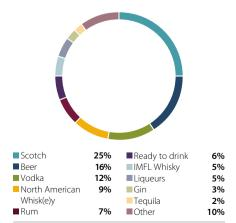
2016: 13.5%

- We are better equipped to win at the moment of choice – with increased outlet coverage and better sales execution
- Our work on gathering improved insight and measurement is enabling us to make better, more informed decisions, and sets us up well for the future
- We are a more agile organisation simpler and quicker – able to adapt more quickly to changing consumer trends
- We bring an efficiency mindset to everything we do

This progress builds on the strength we have in our portfolio of iconic brands and our track record in innovation. I am proud that our brands won 66 awards at the 2017 San Francisco World Spirits Competition, more than a third of which were Gold or Double Gold. This not only included great recognition for established brands such as Buchanan's Special Reserve, Johnnie Walker Green Label and Lagavulin 16 Year Old, but also for innovations such as our premium Irish whiskey Roe & Co, launched to consumers in Europe this year.

As we grow our business, our priority is to invest behind organic growth. We also look for bolt-on acquisitions that will deliver attractive returns and expand our leadership position. For example, in June 2017, we announced the acquisition of Casamigos, the fastest growing super-premium tequila brand in the US. This is an exciting opportunity for us to strengthen our participation in the US tequila category, as well as expand the brand internationally. The transaction is expected to close in the second half of calendar 2017, subject to regulatory clearances. In addition, Distill Ventures, the Diageo-backed and funded accelerator programme for entrepreneurs, offers us the opportunity to invest in nascent brands with growth potential.





Productivity programme on track

Diageo delivers operating margins that are among the highest in our peer group. Investment in our business remains our number one value creator. By focusing on costs and efficiency, our productivity programme is aiding this investment, creating the fuel to build our brands, innovate and strengthen our route to consumer.

We are pleased with the progress we have made with our productivity programme. This enabled us to increase our marketing spend in the US in the second half of this financial year. In financial year 2018, we are committed to increasing investment further in the US and also in scotch, as we seek to sustain our mid-single digit organic net sales growth. The progress we have made also allowed us to announce in July 2017 that we had raised our productivity goal, over the three years ending 30 June 2019, to £700 million with two-thirds being reinvested in the business.

Our role in society

A crucial component of our business strategy is ensuring that we continue to make a positive contribution to society. Our Chairman, Javier, in his statement, sets out our approach and I am pleased that we have reported further progress against our 2020 sustainability and responsibility targets.

Ensuring alcohol has a positive role in society as part of a balanced lifestyle is vitally important to everyone at Diageo. We are committed to tackling alcohol misuse, including through our implementation of the Global Beer, Wine and Spirits Producers' Commitments to Reduce Harmful Drinking, a partnership of the world's largest alcohol companies coming together to take action.

We continue to improve the ways we measure and manage the programmes we support. We supported fewer alcohol in society programmes than last year as we aimed to concentrate our efforts on those that will have the biggest impact on the issues we aim to address. As with our marketing work, the focus on evaluating the impact of our programmes is sharpening our capacity to deliver real benefits at scale, often through partnerships with other stakeholders.

This year, for example, we began our two year partnership with the UN Institute for Training and Research (UNITAR) aimed at reducing death and injuries from traffic accidents in more than 60 countries, with a focus on those with the highest road traffic death rates. Together we ran road safety workshops in Mexico, Nigeria, South Africa and South Korea. We also introduced a virtual reality experience called 'Decisions'. This experience places viewers in the front seat of a drink driving accident and shows

how one wrong decision can have devastating consequences. Johnnie Walker also published a 360° 'Decisions' video online which has been viewed more than 14 million times. This supports the brand's Join The Pact initiative, which has so far attracted 3.1 million pledges to never drink and drive, and has delivered around 1.8 million kilometres of safe rides home.

This year we continued our longstanding commitment to give consumers information to make informed choices. In March 2017, we developed a new, mobile friendly e-learning version of our DRINKiQ training, which has helped us surpass our target of reaching one million adults with training materials that will enable them to become responsible drinking ambassadors.

Employee safety continues to be an every day priority for us. We are focused on markets in particular need of improvement, embedding compliance to our core standards and programmes. We continue to make good progress on our environmental KPIs, improving on carbon and water efficiency by 6% and 3% respectively.

Our people

I am very proud of Diageo's culture. As I travel around the business, I am always energised by the passion our people have for our strategy and for delivering our Performance Ambition. I would like to thank everyone at Diageo for their commitment and hard work during the year. The strong connection my 30,400 colleagues have to Diageo and our brands, purpose and values is evident in our annual employee survey results. Our people are highly engaged, which provides a strong platform to amplify our purpose and drive enhanced performance.

Outlook

Today, Diageo is a great blend of every day efficiency and investment for growth in our brands. I am pleased with our progress in more disciplined execution and the improved agility we have across the business. Our increased productivity goal underpins an improved organic operating margin expansion objective of 175bps over the three years ending 30 June 2019. The expectation of mid-single digit organic net sales growth in the same period continues. We feel confident about building on the positive momentum in the business as we continue to progress towards achieving our Performance Ambition.

lun Merys

Ivan Menezes Chief Executive

14 DIAGEO ANNUAL REPORT 2017 Market dynamics

Market dynamics

The global beverage alcohol market is profitable and growing. An estimated six billion[®] equivalent units of alcohol are sold each year, generating £300 billion[®] of net sales. High levels of regulation combined with the increasing expectations of consumers and other stakeholders create a complex operating environment. We are well placed to navigate this operating environment and to create opportunities for Diageo to succeed.



Industry growth is well supported by robust macro and consumer trends:

- We currently expect 500 million new legal purchase age consumers to come to the market over the next decade – India and Africa will account for half of this
- Around 730 million more consumers will be able to afford international style spirits, over the next decade, with 85% of this growth coming from emerging markets
- Spirits penetration in many emerging markets is still low when compared to developed markets

Alcohol is an established part of how many people socialise and celebrate life. How alcohol is consumed is often deeply rooted in local tastes and customs, which can vary as widely as the cultures and conditions in which people live. Understanding this diversity while anticipating and shaping trends is key to winning in the marketplace.

Our ability to use insight and measurement to drive brand performance means we can activate the best brands to meet consumers' local tastes and preferences.

Developed market opportunities

Tanqueray

While populations in developed markets are typically stable or growing more slowly than those in emerging markets, overall levels of disposable income are higher. Many consumers seek to drink 'better, not more' as they aim to develop their tastes while maintaining a balanced lifestyle, and are prepared to pay a premium for high-quality brands with heritage and provenance. Our international spirits, and within them our reserve portfolio, offer these consumers brands that connect with them and share their values.

Emerging market opportunities

The global growth in the number of people of legal purchasing age is largely driven by population growth in emerging markets. An increasingly wealthy middle class in these markets also presents opportunities to offer

consumers premium products. Emerging markets also contain a large proportion of the world's informal alcohol market, estimated to account for 25% of alcohol sales globally⁽ⁱⁱⁱ⁾, which presents risks to consumers' health as well as impacting overall tax revenues. Mainstream spirits is an important opportunity, providing consumers access to safe, branded products at affordable price points, as they aspire to progress to international premium brands.

Operating in a volatile environment

Like all consumer goods businesses, we continue to operate in a global economy subject to political instability and sudden changes to economic variables. Diageo's global scale provides a natural hedge against individual market volatility. We can respond quickly to local dynamics through our market-based business model. Our increased emphasis on local sourcing, including local bottling, helps us manage risk and plan contingencies. We are building a stronger business through our focus on productivity.

DIAGEO ANNUAL REPORT 2017 15 Market dynamics

Earning trust and respect

Delivering measurable social and environmental benefits is intrinsic to commercial efforts to drive performance. Our 2020 targets focus on the areas that are most material to us and our stakeholders, and are aligned to the UN's Global Goals. At the same time, we seek ways for our individual brands to act as catalysts for creating positive social impacts – not only because this is the right way to do business, but because we want consumers to recognise the purpose that has underpinned many of our brands for generations.

Creating a positive role for alcohol in society

The beverage alcohol industry is one of the most highly regulated in the world, and that regulation varies widely between countries and jurisdictions. Diageo complies with all laws and regulations, wherever we operate, as a minimum requirement, and we advocate effective, evidence-based alcohol policies as described on page 41 of this report.

While legal and regulatory requirements are a vital part of the operating context for beverage alcohol companies, alcohol itself plays a much broader role in society and culture, and has been part of celebrations around the world for centuries. The majority of people who choose to enjoy alcohol do so moderately and responsibly, but all alcohol companies must recognise that the misuse of alcohol can be harmful to individuals and society, and that preventing this is important to the long-term future of the industry as well as for the individuals concerned and their communities. Creating a positive role for alcohol in society through partnerships, industry collaboration and our own initiatives has always been a priority for us, and we continue to put skills and resources into programmes that prevent and reduce alcohol misuse, raise awareness, and change negative attitudes and behaviour.

Industry collaboration and partnerships to reduce harmful drinking

We are one of 12 global producers of beer, wine and spirits which in 2013 started a set of



- Nairobi
- Seybrew, Seychelles SA Cider, South Africa
- Phelindaba Brewery, South Africa
- Butterworth Brewery, South Africa
- Khangela Brewery,
- South Africa Moshi, Tanzania
- 12 IDU, Kampala, Uganda 13 Accra, Achimota, Ghana
- 14 Kumasi, Kaasi, Ghana
- 15 Ogba, Lagos, Nigeria
- 16 Paraipaba, Ceará, Brazil 17 Agricultural lands, Ceará, Brazil
- Maharashtra

25 Four Seasons Winery

- 30 Nacharam, Telangana
- 31 Palakkad, Kerala 32 Pathankot, Punjab
- 33 Pioneer, Maharashtra 34 Rosa, Uttar Pradesh
- 35 Serampore, West Bengal
- 36 Sovereign, Karnataka 37 Tern, Andhra Pradesh
- 38 Udaipur, Rajasthan
- 26 Hospet, Karnataka 27 Kumbalgodu, Karnataka

20 Aurangabad, Maharashtra 21 Baddi, Himachal Pradesh

22 Baramati, Maharashtra

23 Bhadrakali, West Bengal

24 Bhopal, Madhya Pradesh

value chain. Human rights is a key focus, while important initiatives include local sourcing, particularly in Africa where we aim to source 80% of agricultural materials locally by 2020.

Water and the environment

Businesses that rely on agricultural raw materials are exposed to a variety of environmental issues, including those associated with climate change. These issues may be felt directly, or indirectly as a result of their impact on the wider value chain and associated communities. For beverage alcohol companies like ours, water scarcity is particularly important, as water is our main ingredient.

We have a clearly defined environmental strategy that includes programmes to reduce greenhouse gas emissions and water use throughout our value chain. Our Water Blueprint defines our approach to water stewardship and focuses specifically on stewardship in the water-stressed areas shown in the map above. This includes improving our water efficiency, replenishing water used, managing water quality and helping farmers improve water management in agriculture.

commitments designed to support Member States' implementation of the World Health Organization's (WHO) global strategy to Reduce the Harmful Use of Alcohol.

We also work beyond our industry, forming partnerships with governments, law enforcement agencies, educators and civil society to support campaigns to reduce harmful drinking.

At the same time, we advocate against measures that are not based on evidence or which could have unintended consequences. This includes policies that inadvertently push consumers towards unregulated or illicit alcohol, which can be a risk to public health.

Building thriving communities

Our value chains are a critical component of our operating environment, supporting both supply networks and markets. We aim to strengthen them by contributing to the prosperity and resilience of the communities in which we work. As well as the contribution we make through direct and indirect employment and taxes, our sustainable development strategy aims to leverage the economic and social impact of our entire

Examples of our strategic responses



Reserve - mass luxury

Luxury is increasingly becoming accessible to everyone. Modern luxury speaks to globalisation and pride in local culture. We call this trend mass luxury, and have identified that it presents 78% of our reserve growth opportunity to 2020. To deliver against this we reached more outlets and consumers this year, and nearly doubled our presence in the biggest cities around the world.



Innovation - holistic lifestyle products

Holistic lifestyle is a growing trend across markets and we are moving to participate in this space. With Baileys Almande we are redefining the liqueur category with a gluten free, dairy free, vegan almond milk liqueur. We have also launched Smirnoff Seltzer in the United States and Smirnoff Pure in Australia. Both are low calorie and low sugar ready to drink products.



Mainstream spirits

The mainstream spirits opportunity is critical to accessing emerging middle class consumers. The emerging middle class consumer is worth £11 billion(iv) and accounts for 1.1 billion equivalent units globally.(iv) Our acquisition of United Spirits (USL) in India gave us not only the footprint to compete and win in India, but also the know-how to expand and apply how we develop and sell mainstream spirits in Africa.

16 DIAGEO ANNUAL REPORT 2017 Our strategy in action

Our strategy in action

Here we share a selection of case studies that demonstrate how we are putting our strategy into action at a market and global level. The case studies also show how our approach to sustainability and responsibility supports everything we do.



Keep premium core vibrant: Mexico

Making Johnnie Walker the most iconic spirits brand in Mexico

Our vision for Johnnie Walker in Mexico is to become the most iconic spirits brand. To help achieve this, in 2017 we launched 'Keep Walking Mexico', a vibrant campaign aimed at recruiting a new generation of millennial legal purchase age consumers.

'Keep Walking Mexico' taps into an increasing wave of national pride, reaching the consumers, through digital, TV, out of home advertising and social media. We have also launched the 'Johnnie Walker Red Hour' to support the campaign on-trade, and off-trade we are reaching those millennial consumers through music festivals and Formula 1. Across the scotch portfolio in Mexico net sales were up 17%, driven by strong performance across price tiers and brands.

Our scotch growth in Mexico comes alongside one of our most impactful programmes to support responsible drinking. Actuando Mejor (Model Cities) aims to improve the ways in which alcohol is sold and consumed in Mexico. It has reached more than 118 million people through campaigns, training and law enforcement to reduce underage drinking, binge drinking and drink driving. Recently, Actuando Mejor has focused on reducing underage drinking by training people who sell alcohol and partnering with the Education Ministry of Queretaro to provide information to students about the dangers of underage drinking, and how to make healthy lifestyle choices. Police officers in 113 cities have received training through the programme to prevent alcohol-related car accidents.



Keep Walking Mexico advertisement at Antara Fashion Hall. Mexico.

Increase participation in mainstream spirits: Africa Regional Markets – Cameroon

The Cube – bringing mainstream spirits to consumers in Cameroon

In February, we launched the Cube, our stand alone bottling facility in Douala, Cameroon. This has enabled us to bring accessible and affordable mainstream spirits to consumers in Cameroon for the first time. Local production is key to achieving our strategy to grow mainstream spirits and shape the beverage alcohol market in Cameroon and Africa. Through the Cube, Cameroon is the first country in Africa to bottle Black & White Scotch whisky, a brand that has strong local appeal.

To support the launch of Black & White in Cameroon, the team leveraged our existing beer platform and route to consumer to bring the product to market quickly, covering about

60% of the country through 37 local distributors.

Diageo has a proud history in Cameroon. Our Guinness brewery in Douala has been part of the community since 1969, and our presence extends beyond our brands and production. Our Water of Life programme has connected 900,000 people across the country to clean water since 2008. We aim to source 70% of raw materials locally by 2020 and have reached 15,000 people with our responsible alcohol use programmes.



Cameroon is the first country in Africa to bottle Black & White Scotch whisky.



Continue to win in reserve: Europe – Great Britain (GB)



Cîroc's success has been built on a deep understanding of how and when consumers want to celebrate.

Cîroc – Great Britain's leading luxury vodka proves influence is key

Winning in reserve is essential to deliver our strategy. Cîroc is one of the exceptional spirits brands that sits within our reserve portfolio, and while performance in the United States, its core market, has been challenging, we have continued to focus on the opportunity for expansion across the rest of the world, and a great example of this is in Great Britain (GB).

Cîroc became the number one ultra premium vodka in GB by volume in 2016, and has continued to gain share in 2017. Its success has been built on a deep understanding of how and where consumers want to enjoy luxury celebrations. Through partnering with an influential selection of nightclubs and venues in cities across GB, Cîroc has captured the celebration occasions with consumers and created a halo effect that has filtered into growth in the on and off-trade.

More broadly, ambassadors in the form of our Learning for Life graduates also play a key role in our responsible drinking strategy and 2017 saw another successful cohort of graduates. The programme helps prepare young adults to find and succeed in jobs in hospitality and bartending through practical training and coaching. Learning for Life training always includes our DRINKiQ.com alcohol awareness module, which helps graduates play their part in reducing harmful drinking. More than 900 people have graduated from 80 courses, and Learning for Life helped Diageo win the British Institute of Innkeeping's Training Company of the Year award in 2016.

Our strategy in action **DIAGEO** ANNUAL REPORT 2017

Drive innovation at scale: US Spirits

Innovations driving success of North American whisk(e)v

In the autumn of 2014, we launched Crown Royal Regal Apple, which became the fastest spirits variant to reach one million cases ever, in the United States (US). Two years later, on the back of this success we launched Crown Royal Vanilla. Vanilla is one of the most recognisable flavours in the world and we expect it to bring even more interest to the Crown Royal brand. These innovations have resulted in increased awareness and trial as well as bringing new millennial, female and multicultural consumers to the brand.

Crown Royal is not the only success story among our North American whiskies. Bulleit is the hottest bourbon in the US, growing faster than the category. To support this growth, in March 2017 we opened a new Bulleit distillery in Shelbyville, Kentucky that will produce 1.8 million proof gallons a year. The new state of the art distillery features the first industrial solar array in Shelby County, which will collect enough energy to run all on-site mobile equipment and a bio pond that will act as a natural filtration system for rainwater.



Crown Royal Vanilla launched in the autumn of 2016.

Build an advantaged route to consumer: India



Perfect Stores account for a third of outlets across India.

Perfect Stores transforming the consumer experience in India

We want consumers to enjoy every aspect of our great brands - starting with their purchasing experience. We do this by improving the ways we reach consumers, ensuring our brands are available and presenting our products at their best what we call 'route to consumer'. This is a key element to achieving our ambition in India, where we are treating every store and every bar as an opportunity to showcase our brands.

This year, we faced a number of headwinds in India including demonetisation

and the introduction of a new regulation prohibiting the sale of alcohol near highways. Despite these challenges, we have remained focused on capturing the consumer opportunity. Our Perfect Stores programme is aimed at winning at the point of purchase. So far we have transformed about 20,000 stores to Perfect Stores across India To achieve this, we set a clear set of executional standards and worked with retailers to focus on the right visibility, share of shelf and merchandising.

As always, Diageo is committed to reducing harmful drinking. This year, we continued to build on our Road to Safety programme, which has been running for the past three years and has covered 15 states and 50 cities in India. The programme has trained 4,000 police officials on traffic regulations, enforcement of drink driving offences and the correct usage of breath alcohol analysers and educated 6,000 drivers of commercial vehicles on the dangers of drink driving. In March 2017, we held the first ever Diageo Young India Summit on Road Safety at Delhi University in partnership with ENACTUS, a global network of students, academics and business leaders.



Embed productivity to drive out costs and invest in growth: Global



The relaunched Johnnie Walker Aged 18 Years.

International Supply – Driving out cost to reinvest in growth

In July 2015, we announced our productivity programme across Diageo focusing on every day efficiency to drive out cost across our business and invest in future growth. We have made great progress against this and in July 2017 announced that we raised our productivity goal to £700 million in savings and 175bps in operating margin over the three years ending 30 June 2019. Our productivity programme has five key focus areas, one of which is global supply. We have been focused on developing and rolling out

best practice manufacturing processes across our supply footprint, improving sourcing strategies, optimising our logistics footprint and breaking down and assessing the cost of goods.

To assess the cost of goods, we have developed a codified analytical framework that ensures product cost and formats are competitive and that we are aware of the cost and value trade-offs we are making in every aspect of our product and packaging design.

In 2016, the Johnnie Walker Platinum bottle and packaging were among the first to go through our new 'tramlining' process. We discovered that a lot of the cost drivers were coming from the packaging and that by addressing these we would be able to deliver multi-million pound savings, while not compromising on the premium design of the bottle and packaging. In March 2017, we relaunched Johnnie Walker Platinum, with a new name, Johnnie Walker Aged 18 Years, and sophisticated new packaging.

Our productivity programme provides the fuel to grow our business. In 2017, we started to reinvest our savings in the United States, increasing our marketing spend in the second half and in F18 we will continue to reinvest in the US and in scotch.

18 DIAGEO ANNUAL REPORT 2017 Our strategy in action



Creating a positive role for alcohol in society: global

Preventing drink driving, promoting good decisions

Drink driving is never the right decision – and, as a business committed to helping people make good decisions, we're taking action to prevent it.

The fall in alcohol-related traffic deaths in developed countries over the past decade supports our conviction that improving awareness and consistent enforcement of legal blood alcohol limits are the most effective ways to stop drink driving.

We have been working with governments, police, NGOs and other community stakeholders for many years. In 2016, thanks to our track record in this field, UNITAR (United Nations Institute for Training and Research) chose Diageo as their partner for a two-year initiative to improve road safety globally.

But a single death anywhere caused by drink driving is one too many. There is much more to be done – to extend and build on effective programmes until drink driving fatalities are eliminated globally.

We are working on this in many ways. For example, we support training and enforcement initiatives for police officers through programmes such as Road to Safety in India, Twa Kwano Mmom in Ghana, and our partnership with traffic police in Thailand. We also support brand-led responsible drinking campaigns like Johnnie Walker's Join The Pact. The programme



Johnnie Walker's Join The Pact campaign encouraging consumers never to drink and drive.

has reached more than 40 countries, with 3.1 million people making the commitment to never drink and drive.

As part of an industry group, we helped the Dominican Republic formulate its first ever laws on blood alcohol limits in 2017 – and we have even taken our commitment into virtual reality. This year we launched a hard-hitting virtual reality simulation that puts the viewer in the middle of a drink driving tragedy as part of our DRINKiQ campaign.



Reducing our environmental impact: India

Using renewable energy to drive climate change action

Solar power and the use of agricultural by-products as biomass fuel are transforming the carbon footprint of USL in India – and helping us meet our global commitment to reduce our greenhouse gas emissions.

New solar panels at our Baramati and Nasik sites in Maharashtra, installed and operational within three months of initial planning, are now producing 1.2 megawatts of energy – enough to supply around 20% of the sites' electricity needs. At the same time, we have adapted boilers at our Aurangabad Distillery that previously burnt coal so that we can use some of the biomass materials left over by farmers and our processes, including bagasse, rice husks and ground nutshell.

Through these initiatives, we have reduced carbon emissions overall at USL by 20,000 tonnes, or around 30%, compared with last year. We have also reduced waste to landfill by 50%, by eliminating ash from burning coal, and reduced the cost of producing steam by £3 per tonne or 20%.



Highest standards of governance and ethics: Africa Regional Markets – Cameroon

Addressing human rights and security challenges in our complex environments

We use private security personnel at our Guinness operation in Cameroon. Although they had been trained to operate in line with our Code of Business Conduct and human rights policy, a confidential SpeakUp report identified that staff were unable to take annual leave and were working unacceptably long hours. This is in direct breach of our Code.

We expect our suppliers to promote the principles of our Code within their own organisations and throughout their own supply chain, and to be able to verify this. Disciplinary action was taken against the security firm for breach of contract, while supplementary training provided for line managers and senior leaders at the location now ensures security personnel operate within the global policies and procedures they are expected to follow.



Building thriving communities: Africa Regional Markets – Ethiopia

Transforming farming communities in Ethiopia

Since 2013, we have been improving the income and wellbeing of Ethiopian farming communities through our Sourcing for Growth (S4G) programme. With more than 6,000 farmers now growing and selling barley for our brewery, we are building a reliable local barley supply for the good of everyone.

This gives communities a more robust economy and better food security. It is making a real difference in people's everyday lives – with many families feeling more financially stable and enjoying better relationships and welfare (2016 impact study). And S4G is giving our brewery a reliable, sustainable ingredient supply that helps minimise its environmental impact.

Programmes like this also help us to understand the intricacies and challenges

of local communities and stakeholders. This helps Diageo to work intelligently and responsibly to empower farmers and their families all over the world.



We are supporting Ethiopian farming communities through our Sourcing for Growth programme.

How we protect our business DIAGEO ANNUAL REPORT 2017 19

How we protect our business

Risk management and principal risks

Our Performance Ambition calls on us to be bold and to act like owners. Well managed risk taking lies at the heart of this. Great risk management drives better commercial decisions, creating a growing, resilient and sustainable business.

Our approach

Our risk management framework is simple. We believe that great risk management starts with the right conversations, to drive better business decisions. We assign clear accountability for managing our risks. It is the responsibility of each market and function to manage its risks directly, and then to report on the risks and their management to the relevant Executive member. The Diageo Executive reviews the effectiveness of risk management through the Audit & Risk Committee, and the Board exercises independent review through the Audit Committee, supported by Global Audit & Risk. The Diageo Executive updates the

group's risk assessment annually, which is reviewed by the Board. Similarly, all markets and functions perform annual risk assessments and, at all levels in the business, risks are reviewed throughout the year, with updates to risks and/or mitigation plans made as necessary.

Further details about the group's risk management approach are described in the Report of the Audit Committee on page 65.

Focus in the year

The Diageo Executive and Board considered the risks described here as the group's principal risks for this financial year. Our principal risks reflect a turbulent external

environment with significant change across many fronts. Macroeconomic volatility sits alongside deep political change and a continued threat from terrorism. Cyber security threats continue to evolve. Shifting social and consumer trends, driven in part by profound technological developments, provide a huge opportunity for innovation. Protectionism and local trade and regulatory policies have led to excise tax increases and restrictive regulations. Meanwhile the international tax environment continues to evolve. Alongside all of this, we remain deeply committed to operating in the right way in everything we do, and our risks on non-compliance with laws and regulations, including on data privacy, and our long-term commitments to sustainability, demonstrate our continued commitments here. Our Risk Management global standard emphasises leadership behaviours and on ensuring risk management is a basic part of doing business every day.

We continue to develop our risk planning work around Brexit and continue to work closely with our industry bodies to seek clarity on the transition process.

The Audit Committee and Board also receive periodic updates on emerging or topical risks. During the year, the Audit Committee received an update on terrorism and political violence, and the Board received training on crisis management.

Viability statement

In accordance with provision C.2.2 of the 2014 revision of the UK Corporate Governance Code, the Directors have assessed the prospects of the group over a longer period than the 12 months required by the 'Going Concern' statement. The Directors confirm that they have a reasonable expectation that the company will continue to operate and meet its liabilities, as they fall due, over the next three years from 30 June 2017. The Directors' assessment has been made by considering our current position and prospects, our strategy, the Board's risk appetite and our principal risks and how these are managed, as set out on pages 20 and 21 in the Strategic report.

Although the prospects of the company are considered over a longer period the Directors believe that a three-year assessment is most appropriate as it aligns with our normal and well established three-year strategic business planning processes and presents readers of the annual report with a reasonable degree of assurance while still providing a longer-term perspective.

The three-year business plan is based on our current strategy. This plan has been stress tested by modelling severe but plausible downside scenarios linked to principal risks. In order to reflect the most likely combination of principal risks affecting the business at one time a combination of the following scenarios was also modelled:

- severe marketing and/or route to market or fiscal changes are introduced by local governments,
- the potential impact of material negative changes in the macro economic environment that could impact the emerging markets, that generated 28% of our operating profit before exceptional items for the year ended 30 June 2017,
- underperformance from acquisitions made in recent years,
- unfavourable exchange movements in foreign currencies, mainly the euro and US dollar against sterling,
- potential failure to adapt to or participate in critical industry developments, and also
- increased potential tax rate due to changes in the international tax environment.

The principal risks considered in the most likely combination of downside scenarios are identified with the symbol 'V' on pages 20 and 21.

We have considered the risks presented by Brexit and at this early stage do not perceive any material risk to the company's viability. We will keep this under review as exit negotiations progress.

Testing also considers the effectiveness of mitigation actions and internal control systems, makes certain assumptions about temporary reduction in discretionary cash flows including capital expenditures and dividend payments and considers whether additional financing facilities will be required.

Based on the results of this analysis the Directors confirm they have a reasonable expectation that the group will be able to continue in operation and meet its liabilities as they fall due over the period to 30 June 2020.

20 DIAGEO ANNUAL REPORT 2017 How we protect our business

Relevance to strategy

- 1 Efficient growth
- 2 Consistent value creation
- Credibility and trust
- 4 Motivated people

Risk How we mitigate **Developments in 2017 Impact** 1. Market Regulators in major Comprehensive tax and regulatory risk tracking · Political volatility and economic instability have markets impose increased public policy uncertainty and risk, and scenario planning. restrictions and indirect tax increases particularly in tax, trade and regulatory policies. • Economic modelling to sharpen focus on tax indirect tax and/or restrictions and trade issues, and strengthened in-house • Despite this, we have successfully mitigated threats on marketing and Fiscal pressures and/or resources and structure. and built momentum in our engagement with availability. failure to address governments around the world to shape more Proactive, evidence based engagement to build perceived growth in Damage to our balanced regulatory outcomes. trust and deepen our relationship and reputation anti-alcohol sentiment. • corporate reputation. with governments, industry and other Strengthened delivery of programmes and policies 000 stakeholders. to reduce harmful drinking. Social unrest, liquidity On-the-ground market and country intelligence Further scenario planning exercises across our higher 2. Economic change issues, generalised to build local preparedness for rapid change in volatility markets to strengthen response to uncertain Significant local volatility downturn, currency external environment conditions or upheaval, uncertainty instability, inflationary Market visits by Chief Executive and other senior Corporate scenario planning undertaken at group level or failure to react quickly pressures, possible executives to review local strategy in response to higher global risk factors. enough to increasing changes to customs volatility, including the duties and tariffs and/ Market-sensitive multi-country investment and Ongoing identification and development of mitigation or eroded consumer capacity expansion strategy, and local sourcing planning around risks of UK exit from EU. UK's exit from the EU. � confidence, impacting strategy (e.g. to minimise currency risk). 10 business forecasting Cross-functional steering group keeping risks of and/or performance. UK exit from the EU under review. 3. Critical industry Consumers move · Highly diversified portfolio of brands to ensure · Our mitigation approaches remain unchanged, and coverage of consumer trends. we have continued to deploy them in response to away from our brands. developments industry changes. Less efficient business Rigorous processes of strategy development at Failure to shape or model compared to corporate and market level. • For example, we are building new capabilities in digital participate in critical key competitors. commerce and marketing, testing potential disruptive industry developments. Systematic review of emerging consumer and technologies through our Tech Ventures team and route-to-consumer trends including potential investing in potential new global brands through disruptive technologies. 023 Distill Ventures. Continuous assessment and optimisation of business efficiencies 4. Non-compliance Severe damage to our Code of Business Conduct (Code) and Retrained all employees on Code through eLearning corporate reputation supporting framework of policies set out module and face-to-face events with integrated with laws and and/or significant compliance requirements. compliance certification. regulations financial penalty. • Scenario planning undertaken in high risk and volatile · Periodic training, communications and Non-compliance with engagement activities to refresh employee markets to identify key risk indicators and triggers. local laws or regulations, understanding. · Continued focus on embedding control and or breach of our internal Internal risk-based control assurance programme, compliance in new businesses and business change. global policies and with local management accountability. standards and/or Strong tone from the top, anchored by our significant internal Performance Ambition of 'most trusted and control breakdown. respected'. 1234 5. Sustainability Harm to future Sustainable Development Strategy credible Human rights assessment programme undertaken growth either directly; with stakeholders and set up to deliver against in six countries. and responsibility Stronger impact metrics with new data collection Failure to manage key Indirectly via · Partnerships with NGOs (i.e. CARE, WaterAid) system. sustainability risks or

Resource scarcity issues identified and mitigated,

 Manufacturing standards programme including environmental performance in India, with

future activity on community water around

especially within agriculture.

production sites

Development of 'Brands with Purpose' activity for key

global brands aligned with sustainable development

• Stronger communications programmes (e.g. Guardian

Sustainable Business campaign), with increased

Increased investor and external scrutiny of climate

change impacts and human rights.

Walker, Captain Morgan).

positive visibility.

and alcohol in society strategies (e.g. Smirnoff, Johnnie

reputational impact

amongst consumers

reducing trust

and other

stakeholders.

meet key sustainability

goals.

234

21

Risk **Impact** How we mitigate **Developments in 2017** Business case for an Board and Executive Committee regularly track Our focus has been on embedding recent acquisitions 6. Business acquisition is not actual performance against the business case. (e.g. USL and Don Julio), making sure we have the right acquisitions governance and integration platforms in place. delivered leading to Global minimum standards for control and Failure to deliver value impairment charges compliance for post-acquisition entities, subject • We have continued to monitor the M&A environment from acquisitions and/or and failure to meet to internal audit review. and transact where appropriate. integrate them into targets. Rigorous focus on timely roll-out of control and Diageo effectively, Market confidence in compliance standards for acquired entities. including failure to Diageo's ability to embed Diageo's deliver its strategy is standards of compliance weakened with laws, internal Prospects for securing policies and controls. � regulatory approval in 023 future are harmed. Diageo may inherit liability for compliance failures in acquired businesses. Financial loss, · Embedding policies and standards on all IT service continuity plans integrated with cyber 7. Cyber threat operational disruption data-sensitive applications. crisis response. Theft, loss and and reputational misappropriation of Mandatory eLearning and regular phishing · Threat intelligence used to prioritise vulnerability damage. exercises to global workforce. remediation. our most important Non-compliance with digital assets. Improved email encryption. External monitoring of key security logs and statutory data events to proactively identify and respond to 1234 protection legislation. Strengthened privileged access management processes. suspicious activities. SAP system user role review to eliminate excessive access. Advanced malware detection and blocking. · Stepped up external expert penetration testing of our Two-factor authentication for cloud-based network and systems to test IT security defences. applications. Network segmentation to protect important mission-critical networks from general access networks. Refreshed business continuity manual and global 8. Political Diageo employees, Monitoring of local security situation. sites or supply chain programme of market business continuity exercises instability and • In-country security managers oversee people threatened and/or underway. terrorism security, physical security and business harmed. continuity programmes. · Quarterly threat reviews established. Impacts from political Our ability to operate Detailed briefings to Audit & Risk Committee instability and security Global travel security programme for all Diageo in key markets is and Audit Committee. threats including disrupted. terrorism. Global and market liaison with government, academia, and industry on evolving threats and 134 responding to incidents. Publication of official Guidance under the General Data 9. Data privacy Harm to trust and/or • Data Privacy global risk assessment to reputation of Diageo, understand full range of specific risks and Protection Regulation (GDPR) by the Article 29 Working Breach of laws or our brands or people. putting actions in place. Party in several key areas and further guidance awaited regulations. including from EU regulators. Briefings to Board, Executive and other senior Fines of up to 2-4% of 1234 global turnover. leadership on impact and implications of new • GDPR Toolkit for key business areas to identify their data EU Data Protection Regulation. processing operations, any gaps to GDPR compliance Significant restriction and remediation plans. in ability to deliver our Use of Privacy Impact Assessments in key risk digital productivity areas of business concerning the proper use 'Know Your Data' global campaign ongoing with key and growth plans. actions steps for markets to identify and mitigate data risk. of data. 10. International tax Increase in the cost of Ongoing review of business strategy and Preliminary notices received from HM Revenue & doing business arising tax policy in light of changing rules and Customs, the UK tax authority, in respect of Diverted Significant changes to from an increase in Profits Tax. See note 18 to the Financial Statements. stakeholder expectations. the international tax our Effective Tax Rate. Monitoring and, where appropriate, expressing Change of governments in a number of countries environment such as the (notably the US) potentially increasing the likelihood Changing tax laws views on the formulation of tax laws either **OECD** Base Erosion and lead to unexpected directly or through trade associations or of relevant tax law changes. **Profit Shifting initiative** tax exposures and similar bodies Continued development of processes to ensure we and FU anti-tax abuse uncertainty. continue to comply with documentation requirements.

measures alter our operating position. •

023

22 DIAGEO ANNUAL REPORT 2017 Group financial review

Group financial review

"We have delivered a strong sets of results that show progress on all our measures of efficient growth and value creation. Organic net sales growth was broad based and underpinned by volume growth. The everyday focus on efficiency through our productivity programme contributed to organic operating margin expansion across all regions. Our discipline in converting profit to cash and reducing working capital has enabled us to significantly improve free cash flow. I am confident that with the progress we have made and the high performance culture we are building in the business we can continue to drive strong growth."

Kathryn Mikells, Chief Financial Officer

Reported net sales were up

15%

as favourable exchange and organic growth more than offset the adverse impact from prior year disposals

Reported operating profit was up 25%

driven by favourable exchange, organic growth and lower exceptional operating charges

Organic results improved with volume growth of

1.1%

Organic net sales growth of

4.3%

Organic operating profit grew

5.6%

Free cash flow continued to be strong at

£2.7bn

up £566 million on last year

Net cash from operating activities was

£3.1bn

Basic eps of

106.0 pence

was un 18%

Eps before exceptional items increased

21%

to 108.5 pence



- (i) Excluding corporate net sales of £46 million (2016 £36 million).
- (ii) Excluding net corporate operating costs of £189 million (2016 £150 million).
- (iii) Excluding exceptional operating charges of £42 million (2016 £167 million) and net corporate operating costs of £189 million (2016 £150 million).

Summary financial information		2017	2016
Volume	EUm	242.2	246.4
Net sales	£ million	12,050	10,485
Marketing	£ million	1,798	1,562
Operating profit before exceptional items	£ million	3,601	3,008
Exceptional operating items ⁽¹⁾	£ million	(42)	(167)
Operating profit	£ million	3,559	2,841
Share of associates and joint ventures profit after tax	£ million	309	221
Exceptional non-operating items ⁽¹⁾	£ million	20	123
Net finance charges	£ million	329	327
Tax rate	%	20.6	17.4
Tax rate before exceptional items	%	20.6	19.0
Discontinued operations (after tax)(1)	£ million	(55)	_
Profit attributable to parent company's shareholders	£ million	2,662	2,244
Basic earnings per share	pence	106.0	89.5
Earnings per share before exceptional items	pence	108.5	89.4
Recommended full year dividend	pence	62.2	59.2

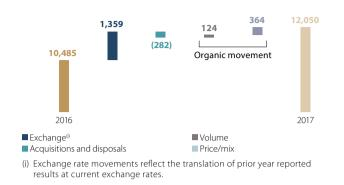
(i) For further details of exceptional items see pages 110 and 111, and discontinued operations see page 115.

	Volume %	Net sales %	Marketing %	operating profit ⁽ⁱ⁾ %
North America	1	17	19	22
Europe, Russia and Turkey	1	11	10	17
Africa	3	11	16	3
Latin America and Caribbean	2	21	17	26
Asia Pacific	(6)	17	14	23
Diageo – reported growth by region ⁽ⁱⁱ⁾	(2)	15	15	20
North America	2	3	4	4
Europe, Russia and Turkey	3	5	3	8
Africa	3	5	5	10
Latin America and Caribbean	2	9	4	15
Asia Pacific	(1)	3	_	4
Diageo – Organic growth by region(ii)	1	4	3	6

- (i) Before exceptional items.
- (ii) Includes Corporate. In the year ended 30 June 2017 corporate net sales were £46 million (2016 £36 million).Net corporate operating costs were £189 million (2016 £150 million).

Net sales (£ million)

14.9% increase in reported net sales aided by favourable exchange Organic net sales growth of 4.3% with 1.1% volume growth and positive price/mix



Net sales grew 14.9%, driven by favourable exchange and organic net sales growth which more than offset the impact from the prior year disposal of non-core assets.

Organic volume growth of 1.1% and 3.2% positive price/mix drove 4.3% organic net sales growth across all regions.

Operating profit (£ million)

Reported operating profit growth of 25.3% Organic operating profit growth of 5.6%



Reported operating profit was up 25.3% largely driven by favourable exchange, organic growth and lower exceptional operating charges. Organic operating profit was up 5.6%.

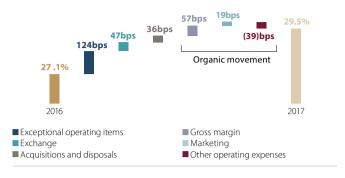
Acquisitions and disposals

The impact of acquisitions and disposals on the reported figures was primarily attributable to the prior period disposals of non-core assets, including the Desnoes & Geddes Limited beer business based in Jamaica and the group's wine businesses in the United States and United Kingdom. The year on year net impact from acquisitions and disposals on net sales was £(282) million and on operating profit was £(43) million.

Diageo announced the acquisition of super premium tequila Casamigos on 21 June 2017 for an initial consideration of \$700 million (£538 million), with a further potential \$300 million (£230 million) based on Casamigos performance linked targets being met over the next ten years. The transaction is expected to complete in the second half of calendar 2017, subject to regulatory approval.

Operating margin (%)

Reported operating margin growth of 244bps Organic operating margin grew by 37bps




Reported operating margin improved by 244bps driven by the comparison against the prior period exceptional operating charge, favourable exchange, the disposal of lower margin non-core assets and organic operating margin improvement. Organic operating margin improved 37bps driven by our productivity programme which enabled gross margin expansion, marketing efficiencies and overhead savings. The negative impact of other operating expenses arose primarily from lapping the profit on the sale of United Breweries shares and the sale of surplus land, partially mitigated by productivity efficiencies in overheads.

24 DIAGEO ANNUAL REPORT 2017 Group financial review

Basic earnings per share (pence)

Basic eps increased 18% from 89.5 pence to 106.0 pence Eps before exceptional items increased 21% from 89.4 pence to 108.5 pence

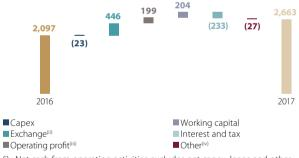


Basic eps was impacted by net exceptional charges in the current year compared to exceptional income in the prior year and a charge in respect of an agreement with the UK Thalidomide Trust accounted for in discontinued operations.

Eps before exceptional items increased 19.1 pence as favourable exchange, organic operating profit growth and higher income from associates more than offset the negative impact from a higher tax charge and the exchange impact on reported tax.

Free cash flow (£ million)

Net cash from operating activities[®] was £3,132 million, an increase of £584 million compared to the same period last year. Free cash flow was £2,663 million, an increase of £566 million.




- (i) Net cash from operating activities excludes net capex, loans and other investments ((£469) million in 2017 (£451) million in 2016)
- (ii) Exchange on operating profit before exceptional items.
- (iii) Operating profit excluding exchange, depreciation and amortisation, post employment payments and non cash items but including operating exceptional items.
- (iv) Other items include post employment payments, dividends received from associates and joint ventures, loans and other investments and discontinued operations.

Free cash flow improved £566 million in the year ended 30 June 2017 driven by favourable exchange, higher organic operating profit growth and favourable working capital movement, partially offset by higher tax payments. The improvement in working capital is primarily driven by lower debtors due to focus on efficient debtor management and reduction in overdue debt.

Return on average invested capital (%)(i)

ROIC increased 175bps



ROIC before exceptional items increased 175bps mainly driven by favourable exchange and organic operating profit growth, partially offset by higher tax charges.

Income statement	2016 £ million	Exchange (a) £ million	Acquisitions and disposals (b) £ million	Organic movement ⁽ⁱⁱ⁾ £ million	2017 £ million
Sales	15,641	1,978	(332)	827	18,114
Excise duties	(5,156)	(619)	50	(339)	(6,064)
Net sales	10,485	1,359	(282)	488	12,050
Cost of sales	(4,251)	(525)	219	(123)	(4,680)
Gross profit	6,234	834	(63)	365	7,370
Marketing	(1,562)	(193)	8	(51)	(1,798)
Other operating expenses ⁽ⁱ⁾	(1,664)	(195)	12	(124)	(1,971)
Operating profit before exceptional items	3,008	446	(43)	190	3,601
Exceptional operating items (c)	(167)				(42)
Operating profit	2,841				3,559
Non-operating items (c)	123				20
Net finance charges	(327)				(329)
Share of after tax results of associates and joint ventures	221				309
Profit before taxation	2,858				3,559
Taxation (d)	(496)				(732)
Profit from continuing operations	2,362				2,827
Discontinued operations (c)	_				(55)
Profit for the year	2,362				2,772

- (i) Before exceptional operating items, see note (c) below.
- (ii) For the definition of organic movement see page 52.

(a) Exchange

The impact of movements in exchange rates on reported figures is principally in respect of the weakening of sterling against the US dollar, the euro, the Kenyan schilling and the Indian rupee, partially offset by strengthening against the Nigerian naira.

The effect of movements in exchange rates and other movements on profit before exceptional items and taxation for the year ended 30 June 2017 is set out in the table below.

	Gains/ (losses) £ million
Translation impact	323
Transaction impact	123
Operating profit before	
exceptional items	446
Net finance charges –	
translation impact	(28)
Mark to market impact of	
IAS 39 on interest expense	12
Impact of IAS 21 and IAS 39	
on net other finance charges	(6)
Net finance charges	(22)
Associates – translation impact	34
Profit before exceptional items	
and taxation	458

	Year ended 30 June 2017	Year ended 30 June 2016
Exchange rates		
Translation £1 =	\$1.27	\$1.48
Transaction £1 =	\$1.45	\$1.55
Translation £1 =	€1.16	€1.34
Transaction £1 =	€1.22	€1.28

(b) Acquisitions and disposals

The impact of acquisitions and disposals on the reported figures was primarily attributable to the disposals of Desnoes & Geddes Limited (D&G), the Red Stripe business in Jamaica, on 7 October 2015 and the group's wine businesses in the United States and the UK Percy Fox wine business on 1 January 2016.

(c) Exceptional items

Exceptional operating charges in the year ended 30 June 2017 were £42 million before tax, a decrease of £125 million against last year.

In the year ended 30 June 2017, £33 million was charged to exceptional items in respect of a Turkish Competition Authority investigation into certain of Mey İçki's trading practices in Turkey.

During the year ended 30 June 2017 United Spirits Limited received a claim, followed by a debit note, from a customer in India in respect of differential pricing charged over a number of years in respect of products sold to that customer primarily for the period prior to the acquisition of United Spirits Limited by Diageo. While challenging the amount of the claim and contesting it, the group has made a provision of £32 million in exceptional items against the current receivable from the customer.

On 25 February 2016, the group incurred an exceptional operating charge of £49 million including a £53 million payment to Dr Vijay Mallya (Dr Mallya) over a five year period. In the year ended 30 June 2016 a payment of £28 million was made to Dr Mallya. In the year ended 30 June 2017 owing to various reasons, including breaches of several provisions of the 25 February 2016 Agreement by Dr Mallya, Diageo believes that it was not liable to pay the \$7 million (£5 million) instalment in February 2017 under that agreement and considers it very unlikely that it will become liable to pay future instalments in subsequent years and accordingly the outstanding provision of £23 million was credited back to the income statement.

26 DIAGEO ANNUAL REPORT 2017 Group financial review

In addition, in the year ended 30 June 2016 exceptional operating charges also included an exceptional impairment charge of £118 million in respect of the Ypióca brand and related tangible fixed assets and goodwill allocated to the Paraguay, Uruguay and Brazil (PUB) cash-generating unit.

Non-operating items in the year ended 30 June 2017 were a net gain of £20 million before tax compared to a gain of £123 million before tax in the comparative period, a decrease of £103 million.

Non-operating items in the year ended 30 June 2017 comprised a net gain of £20 million in respect of the sale of Diageo's wine interests in the United States arising from the release of Diageo from a guarantee in respect of the vineyards, net of the settlement of the net working capital balance with Treasury Wine Estates on the date of disposal.

Non-operating items of £123 million in the year ended 30 June 2016 comprised:

- a loss of £191 million in the period in respect of the sale of the majority of Diageo's wine interests in the United States and its UK based Percy Fox businesses.
- a loss of £38 million in respect of the sale of Diageo's interests in Argentina to Grupo Peñaflor.
- a loss of £27 million in respect of sale of Diageo's equity interests in Diageo's South African associate interests.
- a gain of £14 million in respect of sale of Diageo's equity interests in Central Glass Industries Limited (CGI), a Kenyan glass bottle manufacturer.
- a gain of £457 million in respect of the sale of Diageo's 57.87% shareholding in the group's Jamaican Red Stripe business and a 49.99% stake in Diageo's Singapore and Malaysian beer businesses.
- a provision for a guarantee provided by Diageo for a loan of £92 million given by Standard Chartered Bank (SCB) to Watson Limited. The underlying security package for the loan remains in place.

Following an agreement reached in December 2016 with the UK Thalidomide Trust, *discontinued operations* comprised £55 million (net of deferred tax of £9 million), of additional amounts payable to the Trust, updates to the discount and inflation rates applied to the existing thalidomide provision and legal costs. Cash payments in the year ended 30 June 2017 in respect of the agreement were £31 million.

(d) Taxation

The reported tax rate for the year ended 30 June 2017 was 20.6% compared with 17.4% for the year ended 30 June 2016. The tax rate before exceptional items for the year ended 30 June 2017 was 20.6% compared with 19.0% in the prior year. As for most multinationals the current tax environment is creating increased levels of uncertainty. Our current expectation is that the tax rate before exceptional items for the year ending 30 June 2018 will be approximately 21%.

(e) Dividend

The group aims to increase the dividend at each half-year and the decision as to the rate of the dividend increase is made with reference to dividend cover as well as the current performance trends including top and bottom line together with cash generation. Diageo targets dividend cover (the ratio of basic earnings per share before exceptional items to dividend per share) within the range of 1.8-2.2 times. For the vear ended 30 June 2016 dividend cover was 1.5 times. The recommended final dividend for the year ended 30 June 2017 is 38.5 pence, an increase of 5% consistent with the interim dividend. This brings the full year dividend to 62.2 pence per share and dividend cover to 1.7 times. It is expected to maintain dividend increases at roughly a mid-single digit rate until cover is back in range.

Subject to approval by shareholders, the final dividend will be paid to holders of ordinary shares and ADRs on the register as of 11 August 2017. The ex-dividend date for the holders of the ordinary shares is 10 August 2017, and 9 August 2017 for US ADR holders. The final dividend will be paid to shareholders on 5 October 2017. Payment to US ADR holders will be made on 11 October 2017. A dividend reinvestment plan is available to holders of ordinary shares in respect of the final dividend and the plan notice date is 14 September 2017.

(f) Share buyback

The group aims to maintain a leverage ratio of between 2.5-3.0 times adjusted net debt (net borrowings aggregated with net post employment deficit) to EBITDA (excluding exceptional operating items). This enables the group to support the growth of the business while achieving an efficient cost of capital. Diageo closed the year with an adjusted net debt to EBITDA ratio of 2.0 times driven by strong cash flow performance. The group has now fallen below the target range and generated surplus capital. Consequently, on 26 July 2017 the board approved a share buyback programme to return up to £1.5 billion to shareholders during the year ending 30 June 2018.

Movement in net borrowings and equity

Movement in net borrowings	2017 £ million	2016 £ million
Net borrowings at the		
beginning of the year	(8,635)	(9,527)
Free cash flow (a)	2,663	2,097
Acquisition and sale		
of businesses (b)	(83)	1,047
Proceeds from issue		
of share capital	1	1
Net purchase of		
own shares for share		
schemes (c)	(41)	(1)
Dividends paid to		
non-controlling interests	(83)	(101)
Purchase of shares of		
non-controlling interests	-	(21)
Repayment of bonds (d)	(1,234)	(1,003)
Net movements in other		
borrowings (e)	414	(233)
Equity dividends paid	(1,515)	(1,443)
Net increase in cash and		
cash equivalents	122	343
Net decrease in bonds		
and other borrowings	820	1,236
Exchange differences (f)	(205)	(725)
Borrowings disposed		
through sale		
of businesses	_	14
Other non-cash items	6	24
Net borrowings at the		
end of the year	(7,892)	(8,635)

- (a) See page 24 for the analysis of free cash flow.
- (b) In the year ended 30 June 2017 acquisitions and sale of businesses included the settlement of the guarantee in respect of the US wines disposal partially offset by the working capital settlement received from Treasury Wine Estates.

In the year ended 30 June 2016 acquisitions and sale of businesses include the disposal of the group's shareholdings in its Jamaican Red Stripe business and Malaysian beer business, the disposal of the group's wine interests in the United States and its UK based Percy Fox wine business, the disposal of the group's equity stake in its South African associate interests and the proceeds from the sale of CGI, a Kenyan glass manufacturer.

(c) Net purchase of own shares comprised purchase of treasury shares for the future settlement of obligations under the employee share option schemes of £102 million (2016 – £47 million) less receipts from employees on the exercise of share options of £61 million (2016 – £46 million).

27

- (d) In the year ended 30 June 2017, the group repaid bonds of \$1,600 million (£1,234 million). In the comparable period the group repaid bonds of \$1,500 million (£1,003 million).
- (e) In the year ended 30 June 2017 the net movement in other borrowings principally arose from the settlement of cross currency interest rate swaps and cash movements on foreign currency swaps and forwards.
- (f) Increase in net borrowings of £205 million is primarily driven by the adverse exchange differences on US dollar and euro denominated borrowings partially offset by a favourable movement on foreign exchange swaps and forwards.

Movement in equity	2017 £ million	2016 £ million
Equity at the beginning		
of the year	10,180	9,256
Profit for the year	2,772	2,362
Exchange adjustments (a)	36	875
Net remeasurement of		
post employment plans	644	(856)
Tax on post employment		
plans	(122)	166
Exchange recycled to the		
income statement (b)	-	51
Fair value movements		
on available-for-sale		
investments	-	(20)
Purchase of shares of		
non-controlling interests	-	(21)
Disposal of non-		
controlling interest	_	(24)
Dividends to non-		
controlling interests	(83)	(101)
Dividends paid	(1,515)	(1,443)
Other reserve movements	116	(65)
Equity at the end		
of the year	12,028	10,180

- (a) Movement in the year ended 30 June 2017 primarily arose from exchange gains in respect of the Indian rupee, US dollar and the euro, partially offset by an exchange loss in respect of the Turkish lira.
- (b) In the year ended 30 June 2016 exchange losses of £51 million were recycled to the income statement in respect of disposals.

Post employment plans

The deficit in respect of post employment plans before taxation decreased by £702 million from £1,193 million at 30 June 2016 to £491 million at 30 June 2017. The decrease primarily arose due to an increase in the market value of the assets held by the post employment schemes partially offset by an increase in long term inflation rates (UK RPI from 2.8% to 3.2%, UK CPI from 1.8% to 2.2% and Ireland CPI from 1.4% to 1.6%). Total cash contributions by the group to all post employment plans in the year ending 30 June 2018 are estimated to be approximately £200 million.

28 DIAGEO ANNUAL REPORT 2017 Business reviews: North America

North America

North America, the largest market for premium drinks in the world, represents about a third of our net sales and around half of operating profit. The consumer is at the center of everything we do and we are focused on sustainable growth through our strategy of getting the right brands in the right occasions at the right price. The demographic and economic trends in North America are in our favour and the industry is projected to grow in line with performance seen over the past several vears.

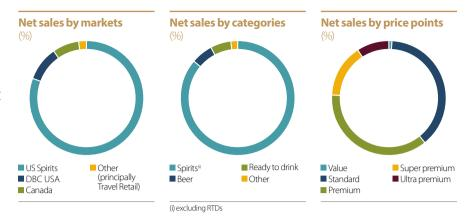
Our markets

The North America business is headquartered in Norwalk, Connecticut, and comprises US Spirits, Diageo Beer Company USA (DBC USA) and Diageo Canada.

Supply operations

We have nine bottling, distilling, blending and maturation sites including operations in Plainfield, Illinois; Amherstburg, Ontario; Valleyfield, Quebec; Relay, Maryland; Gimli, Manitoba; Tullahoma, Tennessee and Shelbyville and Louisville, Kentucky. Over the last five years, we have made significant changes to our supply footprint in North America as we focus on continuously improving efficiency across our supply chain. In addition to opening a brand new distillery in Shelbyville, Kentucky – the home of Bulleit Frontier Whiskey – we have recently received approval to construct a Guinness brewery and brew pub at our existing site in Relay, Maryland.





Key financials	2016 £ million	Exchange £ million	Reclassifi- cation ⁽ⁱ⁾ £ million	Acquisitions and disposals £ million	Organic movement £ million	2017 £ million	Reported movement %
Net sales	3,565	588	19	(132)	121	4,161	17
Marketing	541	86	_	(9)	24	642	19
Operating profit	1,551	270	15	(13)	76	1,899	22

Reclassification comprise changes to a reallocation of the results of the Travel Retail operations to the geographical regions.

Route to consumer

The route to consumer in the United States is through the three-tier system and we distribute our products through approximately 40 spirits distributors and brokers, and more than 400 beer distributors. We have a unique route to consumer for our spirits business in the United States, with approximately 3,000 dedicated distributor sales people focused only on Diageo and Moët Hennessy spirits brands. We have consolidated our US Spirits business into single distributors or brokers in 41 states and the District of Columbia, representing more than 80% of our US Spirits volume.

The US Spirits business operates through three divisions in open states where we sell to distributors who then sell to retailers, and through two divisions in control states where we sell to the state, which in turn sells to state or agency stores and on premise retailers. DBC USA sells and markets brands including Guinness and Smirnoff Ice. Beer distribution generally follows the three-tier open state regulations across the United States. Diageo Canada distributes our portfolio of spirits and beer brands across all Canadian provinces, which generally operate through a provincial control system. Diageo Canada operates through a single broker with a dedicated sales force handling our brands in the country. National brand strategy, strategic accounts marketing and corporate functions are managed at the North America level.

Sustainability and responsibility

Core to our success in North America, our largest market, is our reputation as a leading voice on responsible drinking. We have some industry firsts to our name, for example including nutritional information on our Crown Royal packaging, following our 12-year campaign for alcohol companies to be allowed to include alcohol content and nutritional information per serve on packaging (passed in 2015). In 2016 we launched an innovative virtual film designed to prevent drink driving and an online version of our DRINKiQ training course to encourage responsible choices.

As a producer in the region, we are looking at our impact across the whole supply chain. This includes how we work to support diversity amongst our supply base, tracking ownership as part of promoting greater diversity. We are also ensuring our environmental performance at our new Bulleit distillery in Kentucky matches the leading performance of our existing distilleries – in carbon and water management as well as waste and other environmental impacts. The distillery is using green electricity and has enough solar panels on site to power all electricity-powered forklifts and utility vehicles.

North America delivered net sales growth of 3% with full year performance improving in US Spirits and Diageo Beer Company USA (DBC USA), and Canada continuing to grow. Full year depletion and net sales growth in US Spirits was 3%. Share gains were achieved in all key categories, except vodka. North American whisk(e)y, scotch and tequila delivered the strongest category performance. North American whisk(e)y net sales grew 12% as momentum on Crown Royal and Bulleit continued. Scotch grew 8% driven by Johnnie Walker Black Label, Buchanan's and reserve variants. Captain Morgan and Baileys performance improved versus last year. Vodka net sales declined 8% primarily driven by Cîroc and Ketel One. Smirnoff depletion volume was flat but net sales were down as we continued to focus on inventory management and made price adjustments in the first half. DBC USA net sales grew 3% with ready to drink growing and beer flat. Net sales in Canada were up 3%. Marketing in North America increased 4%, growing ahead of net sales with increased activity on core brands in the second half. Operating margin increased 51bps as positive mix and productivity initiatives delivered gross margin expansion with zero based budgeting and organisational effectiveness changes driving lower overhead cost, partially offset by increased marketing.

Key highlights

• Net sales in **US Spirits** were up 3%. Diageo maintained its leadership position in the North American whisk(e)y category in the United States with Crown Royal and Bulleit delivering strong net sales growth and continued share gains. Crown Royal net sales increased 13% with the launch of Crown Royal Vanilla and the continued growth of Crown Royal Deluxe and Crown Royal Regal Apple. Johnnie Walker net sales grew 8% with growth in Johnnie Walker Black Label and reserve variants driven by the successful 'Keep Walking America' platform, scaled up liquid on lips and focus on gifting. Scotch malts grew 9% with the launch of The Singleton and Lagavulin benefiting from the award winning 'My Tales of Whisky' partnership with Nick Offerman. Vodka decline was driven primarily by Cîroc and Ketel One declining 15% and 6%, respectively. Cîroc performance was primarily impacted by the lapping of the successful Apple flavour innovation with a smaller Mango launch and a decline in legacy flavours. Smirnoff depletion volume was flat and brand equity scores improved as consumers were reminded that it is a quality vodka at a great price through a new campaign involving celebrity influencers and activation against millennials and multi-cultural consumers. Captain Morgan made strong

- share gains in a weak rum category as it encouraged consumers to 'Live like a Captain' through its new campaign, innovated with the launch of LocoNut and new signature serve 'Morgan Mule'. Don Julio net sales grew 20% building on the momentum of last year. Tanqueray gin and Baileys grew net sales and continued category share gains.
- **DBC USA** net sales increased 3% with ready to drink growing 5% and beer flat. Ready to drink growth was driven by strong growth of Smirnoff Ice which benefited from a packaging and liquid renovation, activation against the football consumption occasion and the launch of two new flavours of Smirnoff Ice Spiked, as well as the launch of Smirnoff Spiked Sparkling Seltzer. Guinness net sales grew 1% offsetting declines on Smithwick's ale and Harp lager.
- Net sales in **Canada** grew 3%, driven by growth in Smirnoff, Crown Royal, Johnnie Walker and ready to drink. Smirnoff grew 5% through its continued association with music through the Smirnoff Sound Collective and increased digital presence in search. Crown Royal continued to benefit from the 'We Make Whisky The Canadian Way' campaign, which highlights the brand's quality and craftmanship and from the launch of Crown Royal Vanilla. Ready to drink growth was driven by Smirnoff which benefited from packaging renovation and launch of new flavours.
- Marketing grew 4% with increased activity on core brands in the second half funded partially from productivity initiatives.

Markets:	Organic volume movement %	Reported volume movement %	Organic net sales movement %	Reported net sales movement %
North America	2	1	3	17
US Spirits	2	1	3	17
DBC USA	2	(4)	3	12
Canada	2	2	3	17
Spirits ⁽ⁱ⁾	1	1	3	20
Beer	(1)	(9)	_	8
Ready to drink	4	4	4	21

Global giants and local stars and reserve(i):	Organic volume movement ⁽ⁱⁱ⁾ %	Organic net sales movement %	Reported net sales movement %
Crown Royal	10	12	30
Smirnoff	(1)	(2)	15
Captain Morgan	4	4	21
Johnnie Walker	3	6	23
Ketel One vodka	(3)	(6)	9
Cîroc	(13)	(15)	(1)
Baileys	3	2	19
Guinness	_	1	18
Tanqueray	(1)	(1)	15
Don Julio	16	19	39
Bulleit	22	23	43
Buchanan's	12	7	25

⁽i) Spirits brands excluding ready to drink.

⁽ii) Organic equals reported volume movement.

Europe, Russia and Turkey

Diageo is the largest premium drinks business in Europe. Within the geography of Europe there are three markets: Europe, Russia and Turkey. In Europe consumer marketing programmes are developed at a market level to drive consistency, efficiency and scale across all countries. In Russia we are driving our premium core, standard and value brands and reserve portfolio, whilst in Turkey, we use our local businesses' route to consumer to drive growth in international premium spirits. In Europe our reputation as a trusted and respected company and for groundbreaking innovation, is key to our ability to attract and retain the people we need to deliver our Performance Ambition.

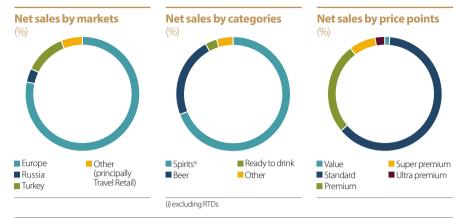
Our markets

Europe comprises Great Britain, Ireland, France, Continental Europe (including Northern Europe, Germany, Austria and Switzerland, Poland, Iberia, the Mediterranean and the Europe Partner Markets distribution businesses), while Russia and Turkey are standalone markets. Europe is managed as a single market with country teams focusing on sales and customer marketing execution.

Supply operations

The International Supply Centre (ISC) comprises the supply operations in the United Kingdom, Ireland and Italy. The group owns 29 whisky distilleries in Scotland, a Dublin based brewery, maturation and packaging facilities in Scotland, England,





Key financials	2016 £ million	Exchange £ million	Reclassifi- cation ⁽ⁱ⁾ £ million	Acquisitions and disposals £ million	Organic movement £ million	2017 £ million	Reported movement %
Net sales	2,544	211	37	(96)	128	2,824	11
Marketing	404	22	5	(2)	14	443	10
Operating profit before exceptional items	801	64	14	(10)	67	936	17
Exceptional operating items(ii)	_					(33)	
Operating profit	801					903	13

- (i) Reclassification comprises changes to a reallocation of the results of the Travel Retail operations to the geographical regions and the results of Lebanon, other Middle Eastern and North African countries which were formerly reported in Asia Pacific and Africa geographical regions now being included in Europe, Russia and Turkey.
- (ii) For further details of exceptional operating items see pages 110 and 111.

Ireland and Italy. The ISC exports whisky, vodka, gin, rum, beer, wine, cream liqueurs, and other spirit-based drinks to over 180 countries. Through our planned £1 billion investment in Scotch whisky production and inventory, distilling capacity has increased by over 25% since 2012. Raki, vodka and wine are produced at a number of sites in Turkey and Smirnov vodka and other local brands are produced in Russia.

Route to consumer

In Great Britain we sell and market our products through Diageo GB (spirits, beer and ready to drink) and Justerini & Brooks Fine Wines (wines private clients). Products are distributed through independent wholesalers and directly to retailers. In the on-trade, products are sold through major brewers, multiple retail groups and smaller regional independent brewers and wholesalers. In the Republic of Ireland and Northern Ireland, Diageo sells and distributes directly to the on-trade and the off-trade as well as wholesalers. In France our products are sold through a joint venture arrangement with Moët Hennessy. In Continental Europe, we distribute our spirits brands primarily through our own distribution companies. Europe Partner Markets distributes our beer brands in mainland Europe, focusing on Germany, Russia and France, our largest mainland European beer markets.

In Russia we operate through wholly owned subsidiaries.

In Turkey, we sell our products via the distribution network of Mey İçki, our wholly owned subsidiary. Mey İçki distributes both local brands (raki, other spirits and wine) and Diageo's global spirits brands.

Sustainability and responsibility

Concern over harmful drinking is high on the public agenda in this region, so our work to promote responsible drinking is both a key issue and a key strength. Our responsible drinking programmes aim to tackle drink driving, underage drinking and heavy episodic drinking. For example, our Smashed programme in Great Britain brings theatre to schools to discourage underage drinking, and we work with retailers from Tesco in the UK to Auchan in Italy to provide consumer information about responsible drinking. This focus is at the heart of our Learning for Life programme, which is helping to train a new generation of people in the hospitality industry in Europe. Of those taking part, more than 70% secured lasting employment within 12 months of completing the programme.

Our manufacturing operations, notably our distilleries in Scotland and our Guinness brewery in Ireland, aim for leadership in safety standards and environmental sustainability. Our plans for a new distillery at St James's Gate in Dublin include the same high standards of environmental performance and management that we expect from any of our new facilities, and build on the leading performance of the new Brewhouse at St James's Gate.

The region delivered 5% net sales growth reflecting continued strong performance in Europe and good net sales growth in Russia and Turkey. In Europe, net sales were up 4% with Continental Europe and Great Britain the main contributors. Europe continued to gain share in spirits, taking 20bps over the year. Strong performance on Johnnie Walker, Baileys and Captain Morgan continued. Tanqueray had double digit growth in most countries across Europe and Guinness net sales were up 2% supported by innovations from the 'The Brewers Project'. Strong performance in reserve brands continued with 9% growth. In Russia, whilst the prior year price increases continued to impact performance with volume down 4%, net sales grew 7% with share gains in Bell's and Johnnie Walker. In Turkey, volumes were down 2% but net sales grew 4%, also driven by price rises following excise increases. Gross margins were up across the three markets driven by positive mix in Europe and price in Russia and Turkey. Operating margin in the region increased 91bps driven mainly by positive price/ mix and ongoing productivity initiatives partially offset by other one off operating costs.

Key highlights

- In **Europe** net sales were up 4%:
- In Great Britain, net sales grew 3%.
 Tanqueray grew strong double digit due

- to expanded distribution, gaining share of 80bps in the gin category. Captain Morgan grew 6%, taking 300bps of share and gained category leading status. Innovation success with Hop House 13 Lager and Smirnoff Cider also contributed to growth this year. Reserve brands were up 15% driven by Tanqueray and the launch of Haig Club Clubman. Smirnoff gained share due to momentum of the 'We're Open' platform but net sales fell 7%, due to changes in the commercial footprint leading to efficiencies including inventory reduction.
- Net sales in **Ireland** were flat. Guinness net sales were up 2% driven by continued success of Hop House 13 Lager, offset by other beer brands where net sales declined 4%. Net sales growth in spirits of 10% was driven by Gordon's and Smirnoff.
- In France, net sales were flat. Continued strong performance in Captain Morgan and Zacapa, was offset by weakness in JEB and Smirnoff including ready to drink.
- In Continental Europe, net sales were up 7%:

Net sales in **Iberia** were up 7% due to changes in the commercial footprint in the prior year and Scotch share gain in a growing scotch category, with Johnnie Walker net sales growth of 7% and JɛB returning to growth of 3%. Tanqueray net sales were up 9% in a growing gin category.

In **Germany, Austria and Switzerland**, net sales grew 10% driven by double digit growth in Baileys, Johnnie Walker and

Markets:	Organic volume movement %	Reported volume movement %	Organic net sales movement %	Reported net sales movement %
Europe, Russia and Turkey	3	1	5	11
Europe	3	-	4	9
Russia	(4)	(4)	7	41
Turkey	(2)	(2)	4	6
Spirits ⁽¹⁾	3	4	5	15
Beer	2	(1)	2	10
Ready to drink	(2)	(2)	(3)	5

Global giants and local stars(i):	Organic volume movement ⁽ⁱⁱ⁾ %	Organic net sales movement %	Reported net sales movement %
Guinness	2	2	10
Johnnie Walker	10	10	34
Smirnoff	(2)	(4)	2
Baileys	8	6	16
Yenì Raki	(2)	4	5
Captain Morgan	14	12	23
JεB	2	_	14
Tanqueray	33	29	43

⁽i) Spirits brands excluding ready to drink.

Tanqueray, all achieving share gains in their respective categories.

Benelux net sales were down 2% within a declining spirits category. Performance continued to be impacted by a significant tax increase implemented in the prior year in Belgium.

In **Italy**, net sales were up 5%, mainly due to strong net sales growth in Tanqueray in a growing gin category.

Poland net sales grew 9% due to performance improvement in scotch and reserve brands.

Europe Partner Markets grew net sales 12% due to an expanded distribution footprint and performance improvement in Johnnie Walker, Captain Morgan and Guinness.

- Russia net sales grew 7%. While performance continues to be impacted by the economy and recent history of price increases, Russia achieved double digit growth in Bell's and Johnnie Walker, with share gains across both brands. Performance improved due to broader distribution in the off-trade, increased activations and consistent execution of growth drivers as well as innovation success with Bell's Spiced.
- In Turkey, net sales grew 4% reflecting the impact of price rises taken in response to increases in excise duties. This performance was delivered in a challenging market, driven by 5% growth in raki. Johnnie Walker continued to deliver double digit growth.
- Marketing increased 3% and benefited from productivity initiatives which improved efficiency and effectiveness of the brand investment. The region continues to be focused on the key growth opportunities including reserve brands, gin, scotch, beer and innovation with up-weighted spend in the second half.

⁽ii) Organic equals reported volume movement except Johnnie Walker 19% and JEB 3% which were impacted by the reclassification of Middle Eastern and North African countries to the region.

32 DIAGEO ANNUAL REPORT 2017 Business reviews: Africa

Africa

In Africa our strategy is to grow Diageo's leadership across beer and spirits by providing brand choice across a broad range of consumer motivations, profiles, price points and occasions. We are focused on growing beer faster than the market and accelerating the growth of spirits through continued investment in infrastructure and brands with mainstream spirits being critical to realising the potential of the region. Local sourcing is a key element of our strategy in Africa as it directly supports our commercial operations, while indirectly supporting our position by bringing wider benefits to society as a whole.

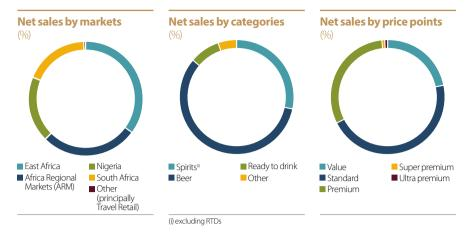
Our markets

The region comprises East Africa (Kenya, Tanzania, Uganda, Burundi, Rwanda and South Sudan), Africa Regional Markets (including Ghana, Cameroon, Ethiopia, Angola and a sorghum beer business in South Africa), Nigeria and South Africa (including the Republic of South Africa and Mozambique).

Supply operations

We operate 12 breweries in Africa, three sites that produce sorghum beer in South Africa, one cider plant and five facilities which provide blending and malting services. In addition, our beer and spirits brands are produced under licence by third-parties in 16 African countries.





Key financials	2016 £ million	Exchange £ million	Reclassifi- cation ⁽ⁱ⁾ £ million	Acquisitions and disposals £ million	Organic movement £ million	2017 £ million	Reported movement %
Net sales	1,401	78	(13)	15	75	1,556	11
Marketing	143	13	(2)	5	7	166	16
Operating profit	212	7	(7)	(14)	20	218	3

(i) Reclassification comprises changes to a reallocation of the results of the Travel Retail operations to the geographical regions and the results of North African countries which were formerly reported in the Africa geographical regions now being included in Europe, Russia and Turkey.

Route to consumer

In Africa our largest businesses are in Nigeria, where we own 54.32% of a listed company whose principal brands are Guinness, Orijin, Harp and Malta, and in East Africa, where we own 50.03% of East African Breweries Limited (EABL). EABL produces and distributes beer and spirits brands to a range of consumers in Kenya and Uganda, and owns 51% of Serengeti Breweries Limited located in Tanzania. Within Africa Regional Markets, we have wholly owned subsidiaries in Cameroon, Ethiopia and Reunion and majority owned subsidiaries in Ghana and the Seychelles. Angola is supplied via a third party distributor. In South Africa and Mozambique we sell spirits, beer, cider and ready to drink products through wholly owned subsidiaries. Diageo has agreements with the Castel Group who license, brew and distribute Guinness in several countries across Africa Regional Markets. Diageo sells spirits through distributors in the majority of other sub-Saharan countries.

Sustainability and responsibility

We have a large production footprint, and our overall approach is to consider the broader context of our contribution as a local taxpayer, employer and member of the community. Our sourcing strategy is particularly important, and we aim to source 80% of agricultural raw materials locally by

2020, from some 50,000 farmers. In 2017 we had reached 76%. Through our Sustainable Agriculture Strategy, we are supporting farmers in our supply chain to develop economically, environmentally and socially sustainable farming practices. For example, we are carrying out a pilot in Northern Tanzania to help barley farmers improve their livelihoods through better resilience to drought and broader sustainable agriculture practices.

Fifteen of our production sites in Africa are in water-stressed areas, so we focus closely on managing water efficiently and enhancing access to clean water to surrounding communities through our pan-African Water of Life programme. This provided more than 173,000 additional people with safe water in 2017, securing a basic resource that underpins their community.

A major focus of our work in Africa centres on preventing drink driving. This year our partnership with the United Nations Training and Research Institute (UNITAR) brought together regional and local stakeholders to promote road safety in Nigeria and South Africa. We also support awareness and education campaigns in all our major markets and work with transportation authorities on training and enforcement initiatives. And we work with partners, such as community health care workers in Ethiopia, to reduce underage drinking.

DIAGEO ANNUAL REPORT 2017 33 Business reviews: Africa

Africa delivered net sales growth of 5% with all markets contributing to growth except East Africa, which remained flat. East Africa performance was driven by mainstream spirits up 24%, with strong growth of Kenya Cane offset by beer, down 4%, due to a significant increase in duty in Kenya in December 2015. Africa Regional Markets were up 5% driven by the relaunch of Meta in Ethiopia and in Ghana, good growth of Guinness and Malta Guinness, partially offset by a decline in Orijin due to increased competition in the bitters category. Nigeria was up 16% as the beer market continues to shift towards the value segment with Satzenbrau, up 61%, capitalising on the trend. South Africa was up 7%, due to growth of Smirnoff 1818. Beer performance in the region with net sales up 3%, was driven by Senator and Satzenbrau, partially offset by Guinness down 5% and Tusker down 10%. Mainstream spirits showed strong growth, up 21%. Scotch was up 5% and in growth across all markets except South Africa, driven by Johnnie Walker supported by the 'Keep Walking' campaign. Operating margin increased 60bps supported by productivity savings in supply, zero based budgeting on indirect spend and organisation effectiveness benefits, partially offset by an increase in marketing spend and route to consumer investments.

Key

- In wa the aff offset by growth in Senator of 14%. Growth in value beers was supplemented by Ngule, a new value price point innovation in Uganda. Spirits grew 17% driven by mainstream spirits, up 24%. Reserve brands grew double digit following enhanced outlet partnerships and activation supported by brand ambassadors.
- In Africa Regional Markets, net sales grew 5% reflecting strong growth in Ethiopia, and a solid contribution by Ghana and Cameroon. These markets continued to benefit from the enhanced route to consumer delivering improved distribution, availability and execution.
- In Ethiopia, net sales increased 28% driven by Meta, up 23%, following the relaunch last year. Spirits growth was fuelled by Johnnie Walker strong double digit growth driven by the new distributor model.
- Ghana net sales increased 4%. Growth in beer offset a decline in spirits driven by Orijin Bitters which lapped its launch. Guinness net sales were up 15% and Malta Guinness, up 14% both benefiting from the 'First Beer On Us' campaign, offsetting declines in other beer brands, predominantly Star.

Organic

Reported

Reported

highlights	- In Cameroon, net sales growth of 3% was
East Africa , net sales were flat. Beer as down 4%, driven by the impact of	driven largely by ready to drink, up 42%. This was led by Orijin ready to drink
de duty increase on bottled beer fecting Guinness and Tusker, partially	following the launch last year. Spirits also contributed to the good performance
fset by growth in Senator of 14%.	driven predominately by Johnnie Walker Black Label, up 17%. Malta Guinness

in the category. • In **Nigeria**, net sales increased 16% driven by beer growth up 11%. The beer value category continues to grow and now represents more than 50% of the market volume. Satzenbrau with net sales up 61% and the Dubic Malt launch, more than offset the decline in Guinness, Malta Guinness and Harp. Strong mainstream spirits growth was driven by increased support and the successful launch of brands including McDowell's in the first half of the year, which is now produced locally at Benin. Scotch net sales were up strong double digit, driven by Johnnie Walker increased investment. Ready to drink was down 15%, driven by the highly competitive category affecting Orijin, partly offset by strong performance in Smirnoff Double Black and Guarana and Smirnoff Ice. The recent launch of Orijin Zero is extending reach into the non-alcoholic drinks market.

declined due to rising competition

- **South Africa** net sales grew 7% driven by growth in mainstream spirits, up 15%, led by strong growth of Smirnoff 1818 which was partially offset by Guinness decline and scotch down 1% with volume down 6% following the negative category trend and impacted by price increases across the portfolio.
- Marketing was up 5% in the region. In Africa Regional Markets investment was focused behind the activation of Guinness campaigns and Johnnie Walker 'Step up' across all markets, and in Ethiopia on the Meta relaunch. South Africa investment was behind Johnnie Walker and Bell's to revitalize the scotch category with activations at scale through liquid on lips. In Nigeria investment remained flat, with special focus on Satzenbrau and mainstream spirits launches. Fast Africa investment was focused on Johnnie Walker, while efficiencies on Tusker were reinvested in mainstream spirits.

Markets:	Organic volume movement %	volume movement %	net sales movement %	net sales movement %
Africa	3	3	5	11
East Africa	5	5	-	16
Africa Regional Markets	_	_	5	18
Nigeria	10	10	16	(16)
South Africa	(1)	2	7	40
Spirits ⁽ⁱ⁾	9	7	13	24
Beer	1	1	3	4
Ready to drink	(10)	3	(3)	14

Global giants and local stars(i):	Organic volume movement ⁽ⁱⁱ⁾ %	Organic net sales movement %	Reported net sales movement %
Guinness	(5)	(5)	(7)
Johnnie Walker	(1)	3	5
Smirnoff	4	22	47
Other beer:			
Malta Guinness	(12)	2	(11)
Tusker	(7)	(10)	5
Senator	10	14	32
Satzenbrau	22	61	18

Spirits brands excluding ready to drink.

⁽ii) Organic equals reported volume movement except for Johnnie Walker (10)% which was impacted by the reclassification of Algeria and Morocco to the Europe, Russia and Turkey region.

Latin America and Caribbean

In Latin America and Caribbean the strategic priority is continued leadership in scotch, while broadening our category range through vodka, rum, liqueurs and local spirits. We continue to invest in routes to market and in the breadth and depth of our portfolio of leading brands. We are also enhancing our supply structure to enable the business to provide both the emerging middle class and an increasing number of wealthy consumers with the premium brands they aspire to. In this region's changing regulatory landscape, our presence is supported by our reputation as a trusted and respected business, based on our stance on responsible drinking, and community development programmes.

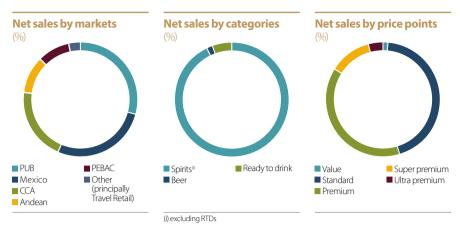
Our markets

Our Latin America and Caribbean (LAC) business comprises five markets: PUB (Paraguay, Uruguay and Brazil), Mexico, CCA (Central America and Caribbean), Andean (Colombia and Venezuela) and PEBAC (Peru, Ecuador, Bolivia, Argentina and Chile).

Supply operations

The majority of brands sold in the region are manufactured by our International Supply Centre in Europe. In recent years, we have acquired a number of supply operations and





Key financials	2016 £ million	Exchange £ million	Reclassifi- cation ⁽ⁱ⁾ £ million	Acquisitions and disposals £ million	Organic movement £ million	2017 £ million	Reported movement %
Net sales	863	131	(13)	(26)	89	1,044	21
Marketing	167	22	1	(2)	7	195	17
Operating profit before exceptional	400	2-	(44)	(5)			
items	199	35	(11)	(5)	32	250	26
Exceptional							
operating items(ii)	(118)					-	
Operating profit	81					250	209

- Reclassification comprise changes to a reallocation of the results of the Travel Retail operations to the geographical regions.
- (ii) Ypióca impairment.

expanded our co-packer network across the region. In 2015 we acquired the remaining 50% equity interest in Tequila Don Julio in Mexico, which resulted in full ownership of the brand and its production facilities. In 2012 we acquired Ypióca in Brazil, including its cachaça production site, and in 2011 we acquired a controlling interest in Anejos de Altura (Guatemala) which produces Zacapa. We also have partnerships with 14 brewers and 10 co-packing partners.

Route to consumer

We drive an efficient route to consumer through differentiated models tailored to each markets' size and needs. In Mexico and Peru our in-market companies sell directly to retailers and wholesalers. In Brazil, we distribute the majority of Ypióca through a reseller network in Ceará state, and serve the rest of the country and brands via distributors, wholesalers, and multiple retail groups. In Andean we partner with geographically exclusive distributors, but in Colombia a subsidiary sells to the key accounts directly. In Chile we also serve retailers directly, while the rest of the channels are covered by a single distributor.

In most of CCA and Argentina we partner with distributors in each country who are responsible for the execution of the sales and marketing programmes.

Sustainability and responsibility

Diageo has long been known in the region for our flagship community re-investment programme, Learning for Life, and our overall approach to developing an industry that brings economic and social value to society. Our commercial and brand teams have been working to increase the scale and impact of Learning for Life, to deliver more for our communities, partners, customers and our business. In Mexico, for example, Project Entrepreneur creates new businesses, and has resulted in around 12,000 new jobs in Mexico City.

Key issues we address in the region are underage drinking and drink driving. For example, we support schemes with retailers in Brazil, Mexico and Colombia to ensure they check for identification to prevent underage sales. In the Dominican Republic, we worked with industry partners to support legislation to establish a maximum blood alcohol level for driving.

Latin America and Caribbean delivered 2% growth in volume and 9% growth in net sales, with strong performance from Mexico, Andean and PEBAC, Mexico net sales were up 20% driven by scotch and strong double digit growth from Don Julio. Andean performance was driven by Colombia with net sales growth of 20%. Both Andean and PEBAC growth was mainly driven by scotch. PUB grew net sales 4% as the rate of decline in Brazil slowed due to lapping the impact of prior year tax increases, and performance improvement in Uruguay and Paraguay. Across the region, scotch net sales grew 12% and a decline in vodka was offset by growth in tequila, Baileys and rum. Operating margin for the region increased 111bps benefiting from product mix in Mexico and Colombia, productivity led marketing efficiencies and overhead savings through both indirect spend and organisational effectiveness programmes.

Key highlights

 In PUB (Paraguay, Uruguay and Brazil), net sales grew 4%. In Brazil, the decline in net sales slowed as performance lapped the impact from the tax increase in December 2015. Net sales declined in vodka and ready to drink, which offset the 4% growth in scotch, where Black & White grew 28% gaining 11 percentage points share of primary scotch. In cachaça, Ypióca net sales grew 5% with Ypióca Ouro (Gold variant) growing double digit driven by strong in store execution and commercial incentives. Paraguay and Uruguay continued to grow due to improved performance in the export channels. Net sales for reserve brands in PUB continued their strong performance with 18% growth driven by Ketel One vodka and Johnnie Walker Gold Label Reserve.

- In **Mexico**, net sales increased 20% driven by strong performance across all categories except ready to drink and vodka. Scotch continues to be a key category driver with net sales growth for Johnnie Walker at 16% and Buchanan's at 14%. In primary scotch, Black & White net sales grew double digit. Reserve grew net sales 33% driven by Don Julio which grew 42% taking 2pps of share. Net sales also grew in rum, Baileys and gin.
- In CCA (Central America and Caribbean), net sales declined 1%.
 The domestic markets grew net sales 3% driven by scotch, Smirnoff ready to drink and Guinness. Export channels net sales declined 9% as market conditions remained challenging given the continued currency weakness against the US dollar.
- Andean (Colombia and Venezuela) continued strong growth with net sales up 21%. Colombia net sales increased 20% driven by route to consumer

- expansion and implementation of commercial standards. Growth in Colombia was across all categories except vodka with scotch up 23% driven by Buchanan's and Johnnie Walker continuing to grow our leadership position in the category. In Venezuela volume decreased 27% as volatility in the market continued. Although net sales grew significantly faster, with price increases in the high inflation environment, the business remains small with net sales of approximately £10m.
- PEBAC (Peru, Ecuador, Bolivia, Argentina and Chile) delivered net sales growth of 13%, mainly driven by Chile and Argentina. Growth in Chile was driven by scotch. Argentina's growth was driven by a route to market change, implemented in F16.
- Marketing increased by 4%, and benefited from procurement savings resulting in an underlying investment increase of 9%. Investment on scotch was spread across price points with support focused behind Johnnie Walker, Buchanan's and Black & White.

Markets:	Organic volume movement %	Reported volume movement %	Organic net sales movement %	Reported net sales movement %
Latin America and Caribbean	2	2	9	21
PUB	(3)	(3)	4	38
Mexico	16	16	20	27
CCA	(4)	(10)	(1)	1
Andean	(11)	(11)	21	39
PEBAC	43	46	13	18
Spirits ^(f)	3	4	12	27
Beer	1	(29)	17	(36)
Ready to drink	(16)	(17)	(3)	20

Global giants and local stars(1):	Organic volume movement ⁽ⁱⁱ⁾ %	Organic net sales movement %	Reported net sales movement %
Johnnie Walker	2	11	23
Buchanan's	19	23	32
Smirnoff	(2)	(10)	10
Old Parr	(1)	3	20
Baileys	8	15	28
Ypióca	1	5	41
Black & White	46	21	40

Spirits brands excluding ready to drink.

⁽ii) Organic equals reported volume movement except for Smirnoff 4% and Baileys 9% due to acquisitions and disposals.

36 DIAGEO ANNUAL REPORT 2017 Business reviews: Asia Pacific

Asia Pacific

Our strategy in Asia Pacific, which encompasses both developed and emerging markets, is to operate across categories in international spirits, local spirits, ready to drink formats and beer. We focus on the highest growth categories and consumer opportunities, driving continued development of super and ultra premium scotch, and leveraging the emerging middle class opportunity through a combination of organic growth and selective acquisitions.

Our markets

Asia Pacific comprises India, Greater China (China, Taiwan, Hong Kong and Macau), Australia (including New Zealand), South East Asia (Vietnam, Thailand, Philippines, Indonesia, Malaysia, Singapore, Cambodia, Laos, Myanmar, Nepal and Sri Lanka), North Asia (Korea and Japan) and Travel Retail Asia and Middle East.

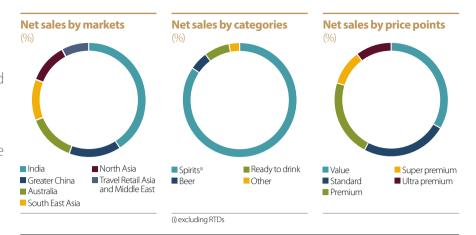
Supply operations

We have distilleries at Chengdu, in China that produce Chinese white spirit and in Bundaberg, Australia that produce rum. United Spirits Limited (USL) operates 23 owned manufacturing units in India and Nepal and leases one manufacturing facility in India. USL and Diageo brands are also produced under licence by third-parties in 36 manufacturing units in India. In addition, we have bottling plants in Korea, Thailand, Indonesia and Australia with ready to drink manufacturing capabilities.

Route to consumer

In South East Asia, spirits and beer are sold through a combination of Diageo companies, joint venture arrangements, and third party





Key financials			Reclassifi-	Acquisitions	Organic		Reported
	2016 £ million	Exchange £ million	cation [®] £ million	and disposals £ million		2017 £ million	movement %
Net sales	2,076	346	(30)	(43)	70	2,419	17
Marketing	301	47	(4)	-	(1)	343	14
Operating profit before exceptional							
items	395	85	(11)	(1)	19	487	23
Exceptional							
operating items(ii)	(49)					(9)	
Operating profit	346					478	38

- (i) Reclassification comprises changes to a reallocation of the results of the Travel Retail operations to the geographical regions and the results of Lebanon, other Middle Eastern countries which were formerly reported in the Asia Pacific geographical region now being included in Europe, Russia and Turkey.
- (ii) For further details of exceptional operating items see pages 110 and 111.

distributors. In Thailand, Malaysia and Singapore, we have joint venture arrangements with Moët Hennessy, sharing administrative and distribution costs. Diageo operates wholly owned subsidiaries in the Philippines and Vietnam. In Vietnam we own a 45.56% equity stake in Hanoi Liquor Joint Stock Company. In Indonesia, Guinness is brewed by, and distributed through, third party arrangements.

In Greater China the majority of our brands are now sold through our wholly owned subsidiary. Some brands are distributed through a joint venture arrangement with Moët Hennessy. In addition, we are the sole distributor of Shui Jing Fang, a super premium Chinese white spirit, through our controlling 39.71% equity stake in a listed company. Diageo operates a wholly owned subsidiary in Taiwan.

In India, we manufacture, market and sell Indian whisky, rum, brandy and other spirits through our 54.78% shareholding in USL. Diageo also sells its own brands through USL.

In Australia, we manufacture, market and sell the Diageo products and in New Zealand we operate through third party distributors.

In North Asia, we have our own distribution company in South Korea, whilst in Japan, the majority of sales are through joint venture agreements with Moët Hennessy and Kirin.

Airport shops and airline operators are

serviced through a dedicated Diageo sales and marketing organisation. In the Middle East, we sell our products through third-party distributors.

Sustainability and responsibility

We have spent time re-aligning our programmes based on material issues to our business and our stakeholders, such that they better support our commercial agenda and our relationships in the many and varied markets that make up this region. We are moving our efforts towards programmes focused where we source, make and sell.

For example, we have developed community water programmes in India around our production sites, reducing the amount we use while ensuring safe drinking water for around 40,000 people. Our Model Villages programme is also tackling illicit alcohol and heavy episodic drinking. We are working with local NGOs and communities to support more balanced lifestyles and with women's groups to support their empowerment.

To address local concerns we focus on preventing underage drinking, and this year launched Smashed, our theatre education programme, in many countries including China, Taiwan and Indonesia. We are also continuing to focus on preventing heavy drinking among university students in Korea and Australia.

Business reviews: Asia Pacific DIAGEO ANNUAL REPORT 2017 37

Asia Pacific net sales grew 3% with strong growth in Greater China and solid performance in Australia and South East Asia. This was partly offset by the continued contraction of the scotch category in Korea which led to a further decline in net sales and there was also weakness in travel retail in the region. In Greater China, net sales grew 25% as a result of strong momentum in Chinese white spirits and scotch performance, up 5%. The business in India grew net sales by 2%, largely driven by IMFL whisky and scotch, despite the impact of demonetisation and the Supreme Court ruling banning sales in certain outlets near highways. South East Asia net sales grew 3% and Australia net sales also grew 3% driven by scotch and ready to drink innovation. Operating margin improved 20bps benefiting from mix, driven by strong growth from reserve brands, overhead efficiency benefits from the productivity programme across all markets, and in India, margin improvement was supported in particular by significant supply efficiencies. These benefits were partially offset by lapping the profit on the sale of United Breweries shares in the prior year.

Key highlights

- India net sales were up 2% despite the impact of demonetisation and the recent Supreme Court ruling prohibiting the sale of alcohol in certain outlets near highways. Prestige and above grew 7% as McDowell's No. 1 and Signature continued to benefit from their renovation, with net sales growth of 9% and 31%, respectively. Scotch grew net sales 6% driven by Johnnie Walker and Black & White. Popular brands declined 5% particularly within the rum category. The focus on route to consumer continues with perfect stores now representing over a third of total business. Distribution and share of shelf have grown, driving net sales growth and share on key scotch brands.
- **Greater China** net sales were up 25%. Chinese white spirits grew 69%, driven by route to consumer initiatives and brand equity investment. Scotch net sales growth was up 5% driven by Johnnie Walker, The Singleton and other malts.
- Australia net sales increased 3% driven by growth in scotch. The relaunch of the Johnnie Walker 'Keep Walking' campaign

Markets: movement % % % movement % % % movement % %		Organic volume	Reported volume	Organic net sales	Reported net sales
Asia Pacific (1) (6) 3 17 India (2) (7) 2 14 Greater China 25 25 25 45 Australia - - - 3 25 South East Asia 7 13 3 15 North Asia 11 11 (3) 18 Travel Retail Asia and Middle East (14) (17) (13) (15) Spirits ⁽⁰⁾ (1) (7) 4 16	Markots	movement ⁽ⁱ⁾	movement	movement	movement
India (2) (7) 2 14 Greater China 25 25 25 45 Australia - - 3 25 South East Asia 7 13 3 15 North Asia 11 11 (3) 18 Travel Retail Asia and Middle East (14) (17) (13) (15) Spirits ⁽⁰⁾ (1) (7) 4 16					
Greater China 25 25 25 45 Australia - - - 3 25 South East Asia 7 13 3 15 North Asia 11 11 (3) 18 Travel Retail Asia and Middle East (14) (17) (13) (15) Spirits ⁽ⁱⁱ⁾ (1) (7) 4 16	Asia Pacific	(1)	(6)	3	17
Australia - - 3 25 South East Asia 7 13 3 15 North Asia 11 11 (3) 18 Travel Retail Asia and Middle East (14) (17) (13) (15) Spirits ⁽ⁱⁱ⁾ (1) (7) 4 16	India	(2)	(7)	2	14
South East Asia 7 13 3 15 North Asia 11 11 (3) 18 Travel Retail Asia and Middle East (14) (17) (13) (15) Spirits ⁽ⁱⁱ⁾ (1) (7) 4 16	Greater China	25	25	25	45
North Asia 11 11 (3) 18 Travel Retail Asia and Middle East (14) (17) (13) (15) Spirits ⁽ⁱⁱ⁾ (1) (7) 4 16	Australia	-	_	3	25
Travel Retail Asia and Middle East (14) (17) (13) (15) Spirits [®] (1) (7) 4 16	South East Asia	7	13	3	15
Spirits ⁽ⁱⁱ⁾ (1) (7) 4 16	North Asia	11	11	(3)	18
·	Travel Retail Asia and Middle East	(14)	(17)	(13)	(15)
Beer ⁽ⁱⁱⁱ⁾ 1 46 – 17	Spirits ⁽ⁱⁱ⁾	(1)	(7)	4	16
	Beer ⁽ⁱⁱⁱ⁾	1	46	_	17
Ready to drink - - - 20	Ready to drink	_	_	_	20

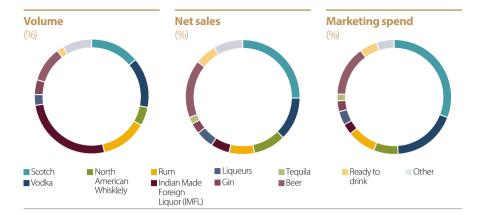
Global giants and local stars(ii):	Organic volume movement ^(iv) %	organic net sales movement %	net sales movement %
Johnnie Walker	3	1	7
McDowell's	(1)	1	13
Windsor	(11)	(12)	5
Smirnoff	(1)	1	17
Guinness	-	(1)	18
Bundaberg	(4)	_	21
Shui Jing Fang ^(v)	66	65	81

- (i) Difference between organic and reported volume for Asia Pacific is driven by the move to the franchise model for some popular segment brands in India.
- (ii) Spirits brands excluding ready to drink.
- (iii) Following a review of group's reporting of volume an adjustment was made to include Malaysia and Singapore contract brew volume in the reported beer figures which increased the reported volume in Asia Pacific by 0.3 million equivalent cases (2016 – 0.4 million equivalent cases).
- (iv) Organic equals reported volume movement except for Johnnie Walker (2)%, Smirnoff (2)% and McDowell's (7)% which were impacted by the reclassification of Lebanon and other Middle East countries to the Europe, Russia and Turkey region and the move from an owned to a franchise model in India.
- (v) Organic growth figures represent total Chinese white spirits of which Shui Jing Fang is the predominant brand.

- and innovations including blender's batch select cask and red rye finish contributed to Johnnie Walker net sales growth of 4%. Reserve was up 9%. Whilst the ready to drink category remains challenging, innovation launches including Bundaberg Lazy Bear, Smirnoff Pure and Pimm's Premixes, delivered significant net sales for the business through addressing consumer demand for low tempo refreshing drinks.
- South East Asia net sales grew 3% with growth in the Philippines and Key Accounts offsetting the declines in Thailand and Indonesia. In the Philippines the focus on route to consumer is driving significant increases in distribution in the modern trade and secondary outlets, while also improving execution standards and activation. The 'Keep Walking Philippines' campaign launch during the first half supported by occasion-driven activation during the second half led to double digit growth for Johnnie Walker. Scotch grew net sales 7% driven by Key Accounts, which continues to lap a period of planned inventory reduction, and the Philippines. The mourning period in Thailand, following the death of the king, impacted performance with net sales down 10% following the closure of on-trade outlets for varying periods over the one year formal mourning period. In Indonesia, total beer net sales declined 5% impacted by structural trade changes. Guinness decline was mitigated by the launch of Ginseng under the Guinness 7ero brand.
- In **North Asia**, net sales declined 3%. In Korea net sales declined 7% as Windsor continued to be impacted by the contraction of the traditional on-trade, increased competition and shifts to lower alcohol by volume local whisky segments. This was partially offset by net sales growth of 41% for W Ice by Windsor, a low alcohol variant and by Guinness as the international beer category grows. Japan grew net sales 6% driven by scotch with net sales growth of 21% offsetting the decline in ready to drink.
- Travel Retail Asia and Middle East continued to decline net sales at 13% with lower spend by travellers and currency volatility impacting performance.
- Marketing investment remained broadly flat with marketing efficiencies across the region offset by up-weighted investment behind Chinese white spirits.

38 DIAGEO ANNUAL REPORT 2017 Business reviews: Category review

Category review



- **Scotch** represents 25% of Diageo's net sales and was up 5% with broad based growth across all regions except Asia Pacific which was impacted by Windsor decline in line with the scotch category contraction in Korea. This was more than offset by growth driven by Johnnie Walker up 6% and Buchanan's up 16%. Performance was consistently strong across all price segments, growing net sales in standard and primary from brands such as Johnnie Walker Red Label up 6% and Black & White up 16%. Premium segments grew 5% with Buchanan's continuing to perform strongly in Latin America and Caribbean and North America. Scotch reserve brands grew net sales 4%, driven by Johnnie Walker Gold Label Reserve and The Singleton up 8%.
- Vodka represents 12% of Diageo's net sales and declined 4%, driven by soft performance in all the regions except for Africa where net sales grew 22%. Net sales decline was driven predominantly by Cîroc and Ketel One vodka in North America. Smirnoff declined 1%. This was driven by Great Britain, where despite gaining share, it was impacted by changes to the commercial footprint that led to efficiencies, including an inventory reduction, and declined 7%. Smirnoff was also down 2% in US Spirits, partially offset by a strong growth of Smirnoff 1818 in South Africa.
- North American whisk(e)y represents 9% of Diageo's net sales and grew 11%.
 Performance continued to be driven by strong growth and share gains in Crown Royal and Bulleit in US Spirits.

Key categories	Reported volume movement ⁽ⁱⁱⁱ⁾ %	Organic net sales movement %	Reported net sales movement %
Spirits ⁽ⁱ⁾	1	5	19
Scotch	4	5	18
Vodka ⁽ⁱⁱ⁾	(2)	(4)	10
North American whisk(e)y	8	11	29
Rum ⁽ⁱⁱ⁾	(2)	4	19
Indian-Made Foreign Liquor			
(IMFL) whisky	1	6	21
Liqueurs	4	3	12
Gin ⁽ⁱⁱ⁾	8	8	20
Tequila	27	26	43
Beer	1	2	7
Ready to drink	(4)		17

- (i) Spirits brands excluding ready to drink.
- (ii) Vodka, rum, gin including IMFL brands.
- (iii) Organic equals reported volume movement except for Spirits (2)%, Rum (6)%, IMFL whisky (2)%, Liqueurs 1%, Gin 3% and Ready to drink 0% which were impacted by disposals and the move from an owned to a franchise model in India.

Global giants, local stars and reserve ⁽ⁱ⁾ :	Organic volume movement ⁽ⁱⁱ⁾ %	Organic net sales movement %	Reported net sales movement %
Global giants			
Johnnie Walker	4	6	18
Smirnoff	(1)	(1)	13
Baileys	6	5	18
Captain Morgan	7	6	22
Tanqueray	12	9	24
Guinness	(1)	-	8
Local stars			
Crown Royal	10	12	30
Yenì Raki	(3)	4	5
Buchanan's	16	16	29
JεB	3	-	13
Windsor	(11)	(12)	5
Old Parr	-	5	22
Bundaberg	(4)	-	21
Black & White	24	16	37
Ypióca	1	5	41
McDowell's	(1)	2	15
Shui Jing Fang ⁽ⁱⁱⁱ⁾	66	65	81
Reserve			
Scotch malts	3	2	17
Cîroc	(10)	(12)	1
Ketel One vodka	-	(5)	11
Don Julio	25	25	43
Bulleit	23	24	44

- (i) Spirits brands excluding ready to drink
- (ii) Organic equals reported volume movement except for McDowell's No.1 (6)%, which was impacted by the move from an owned to a franchise model in India.
- (iii) Organic growth figures represent total Chinese white spirits of which Shui Jing Fang is the predominant brand.

39

- Rum represents 7% of Diageo's net sales and grew 4%. In Europe, Africa and Latin America and Caribbean net sales grew double digit while North America was up 3%, driven by the turnaround of Captain Morgan. In India net sales declined 8% driven by McDowell's No.1 Rum.
- **IMFL whisky** represents 5% of Diageo's net sales and grew 6%. The relaunches of two of the biggest brands McDowell's No.1 and Signature have contributed to this growth with both brands growing double digit.
- Liqueurs represents 5% of Diageo's net sales and grew 3% driven by growth in all regions except Africa. Baileys was up 5%, led by Europe, following an exceptional on-trade execution and positive results of the 'Don't mind if I Baileys' advertising campaign.
- **Gin** represents 3% of Diageo's net sales and grew 8%. Strong double digit growth in Europe, Africa and Latin America and Caribbean fuelled growth in the category. Tanqueray was the largest contributor, followed by Gordon's.
- **Tequila** represents 2% of Diageo's net sales and grew 26%. The performance was driven by continued double digit growth of Don Julio in US Spirits and Mexico.
- **Beer** represents 16% of Diageo's net sales and grew 2%. Strong performance in the value beer portfolio in Africa was driven by Satzenbrau in Nigeria and Senator in Kenya. Guinness growth in Europe was led by innovation from the 'The Brewers Project' including Guinness Hop House 13 Lager. This was offset by declines in Tusker and Guinness Extra Stout as a result of the increase of duty on bottled beer in Kenya as well as a decline in Guinness in Nigeria.
- **Ready to drink** represents 6% of Diageo's net sales and remained flat. North America delivered strong performance in Smirnoff launches offset predominantly by declines in Orijin in Nigeria.

- **Global giants** represent 41% of Diageo net sales and grew 3%, driven by Europe up 6% and Latin America and Caribbean up 9%. All Global Giants grew with the exception of Guinness which remained flat and Smirnoff which was down 1%.
- Johnnie Walker net sales were up 6% with growth in all regions. Latin America and Caribbean and Europe were the largest contributors with 11% and 9% growth, respectively. North America was up 6%, accelerating growth in the second half. In Asia Pacific, net sales grew 1%, with growth driven by South East Asia, China and India partially offset by Travel Retail Asia and Middle East. Reserve variants grew 6% driven by Johnnie Walker Gold Label Reserve and Johnnie Walker Green Label.
- Smirnoff net sales were down 1%. Declines in US Spirits, Europe and Latin America and Caribbean were partly offset by Asia Pacific up 1%, and Africa growth up 22% driven by the strong performance of Smirnoff 1818 in South Africa. The decline in Europe was driven by Great Britain, Benelux and France performance, partly offset by Iberia up 16% and Ireland up 9%.
- Baileys net sales grew 5% across all regions driven by 6% growth in its biggest market, Europe, following an exceptional on-trade execution. Latin America and Caribbean contributed with double digit growth behind Mexico Mother's Day shopper platform and North America contributed with brand innovations.
- Captain Morgan net sales grew 6% across all regions, with a strong performance in Europe driven by Europe Partner Markets, France and Great Britain. In US Spirits net sales grew 4% and gained share, supported by innovation.
- Tanqueray net sales grew 9% across all regions except for North America. Europe led the growth with strong double digit growth driven by Great Britain, Italy and Germany, Austria and Switzerland.
- Guinness net sales were flat. Africa declined 5% largely driven by the shift to value beer in Kenya and Nigeria partially offset by growth in Europe and Africa Regional Markets. Guinness in Europe grew 2% driven by expansion of distribution in Europe Partner Markets supported by media investment and the success of Hop House 13 Lager in Great Britain and Ireland.

- Local stars represent 20% of net sales and grew 9%. This was driven by Crown Royal in North America growing 12%, Buchanan's up 16% and double digit growth in Chinese white spirits. Solid growth in Yenì Raki in Turkey and McDowell's more than offset the declines in Windsor in Korea. Black & White growth of 16% was driven by Latin America and Caribbean and Asia Pacific.
- Reserve brands represent 16% of net sales and grew 7%, across all regions. Chinese white spirits and strong performance in Don Julio growth in US Spirits and Mexico were partly offset by Cîroc and Ketel One vodka declines in US Spirits. Scotch reserve brands grew 4% with Johnnie Walker driving the growth. Bulleit continued its strong growth with net sales up 24%. Tanqueray No. TEN grew strong double digit, up 25%. Malts up 2%, was driven by Lagavulin in North America and The Singleton in Asia Pacific and North America.

DIAGEO ANNUAL REPORT 2017 Sustainability & Responsibility review

Our role in society

Sustainability & Responsibility review

Our vision is to create a positive role for alcohol in society, and an inclusive business that can play its part in a low-carbon and water-resilient economy. Our 2020 sustainability and responsibility targets are designed to help us on that journey, by addressing the issues most material to our stakeholders, and to us as a business. They are core to our growth, now and in the future.



Our sustainability and responsibility strategy is designed to support Diageo's overall growth and performance. It aims to make a positive contribution to society while building our business by growing our brands' relationships with consumers, strengthening our supply chain, supporting our productivity, and mitigating risk.

Key to our strategy is our assessment of our most material issues – those which are important to our stakeholders, the environment, and the future success of our business. These are reflected in our risk register and our growth plans too. That means looking at what will matter to the world, and our business, in 2020, 2030, and even 2050. As a result, we prioritise addressing climate change, water, non-communicable diseases, and empowering women – issues central to the UN's Global Goals for Sustainable Development.

Our 2020 targets help drive this strategy, which is underpinned by a commitment to acting as a good corporate citizen, with exemplary governance and ethics, respect for human rights and a focus on creating shared value. We measure and drive our

performance in three interdependent areas:

- Creating a positive role for alcohol in society
- Building thriving communities
- Reducing our environmental impact

Proud of our contribution

Our brands give enjoyment to millions of people, and we are proud of them – not just of their heritage, quality and craftsmanship, but of the value they create.

We directly employ 30,400 people, and in 2017, we paid over £7.4 billion in taxes and other duties to governments. Our brands can use their connection to people's lives to build positive social impacts such as challenging prejudice, inspiring personal progress, and fostering inclusivity. And our value chain as a whole is built on interdependent relationships, from the farmers who grow our ingredients, to our employees and contractors, to the retailers and premises who sell our products.

Maximising our contribution

Our 2020 targets each include metrics to evaluate the impacts of our work and help

us coordinate our efforts. We aim to create value and contribute to the UN Global Goals at scale, bringing the maximum benefit for our stakeholders, and for us.

A key way we achieve greater impact and create value is to work with partners who bring expertise and scale to our programmes as discussed in this review.

Throughout our business, an important focus this year has been on delivering productivity and efficiency, maximising impact at reduced cost. We made structural changes that enabled our strategy to be better implemented in each market, strengthening synergies between our programmes. Our focus on improving our performance management systems is helping us drive performance in our programmes and increasing the value we create.

Reporting our contribution

In this review, we report at a high level against our 2020 targets. Please see our Sustainability & Responsibility Performance Addendum for disclosures against GRI and the UN Global Compact (UNGC).



Ensuring that alcohol plays a positive role in society is at the heart of our licence to operate, and essential to our performance now and in the future. It is a material issue to everyone who works at Diageo as well as to our stakeholders more broadly: we're proud of what we do, and we maintain that pride by working to ensure that our business has a positive impact on the people around us.

Our contribution includes working to reduce harmful drinking, promoting rigorous company and industry standards for responsible marketing, and providing consumers with information to help them make responsible choices. We aim to make an impact at scale – whether through global partnerships, through industry collaboration, or by harnessing innovation and technology to reach and inform more people than ever before.

Reducing harmful drinking

We share the WHO goal of reducing harmful drinking by 10% across the world by 2025, and we work on a wide range of initiatives and programmes aimed at preventing drink driving, underage drinking and heavy episodic drinking among other issues.

We aim to achieve impact by raising awareness and shifting attitudes and behaviour to encourage informed choices around drinking – or not drinking – and we work with others to maximise the contribution we can make. Our partnerships with international organisations, governments, law enforcement agents, educators, parents and civil society allow us to gain important insights and to reach more people.

Increasingly, we are focusing our efforts on partnerships that can deliver measurable impact, at scale and where it is most needed. In 2016, for example, we began a two-year partnership with the UN Institute for Training and Research (UNITAR) aimed at reducing death and injuries from traffic accidents in more than 60 countries, with a focus on those with the highest road traffic death rates. In its first year, the partnership began advocacy and programme work in countries including Mexico, Nigeria, South Korea and South

Africa, where national and local government officials, representatives from academia, the private sector and civil society gathered to build capacity and exchange best practices and approaches that improve road safety. We have also been working in India with government agencies, leading national news channel NDTV and a leading nationwide chain of petrol stations on a campaign to encourage responsible drinking and reduce drink driving particularly in young adults. Since the campaign began in 2013, we have reached 50 cities in 15 states, and gathered more than three million pledges never to drink and drive. As part of the programme, we have trained police officials to better enforce drink driving laws, and educated thousands of commercial and student drivers on the dangers of drinking and driving.

We have also significantly scaled up our partnerships to bring 'Smashed', a theatre-based education programme that aims to teach teenagers the dangers of underage drinking, to eight countries. Since it began 10 years ago, the programme has reached 1,400 schools and more than 300,000 young people. This year, as a result of expanding the programme, we reached 135,000. 'Smashed' is really helping to tackle perceptions of

underage drinking, as seen by the change in awareness of those reached by the programme before and after they took part. There was a 30% increase in awareness of where to get help, a 19% increase in awareness of the influence of peer pressure on behaviour, and a 38% increase in awareness of alcohol misuse. And, 98% of teachers say they would welcome 'Smashed' back in the following school year. Overall in 2017, we supported 264 programmes to reduce harmful drinking in 57 countries.

Informing consumers

We want to provide our consumers with the information, tools and resources to make informed, personal choices. Harnessing innovation and technology to reach more people is an essential part of this.

In response to the growing demand for our DRINKiQ training on the effects of drinking, in 2016 we developed a new, mobile-friendly e-learning version of the training in order to reach more individuals and organisations. The new online tool uses interactive learning and tests to allow people to gain insights on how drinking affects the body, and gives them the tips they need to make the right choices. The e-learning was launched in March 2017 in the UK, US and Australia, with plans to launch in 20 more countries.

Our labels and packaging give us another key way to help consumers make smart choices about drinking, or choosing not to drink. Through our Diageo Consumer Information Standards, we deliver consistent, mandatory minimum standards for the information that must be included on labels and packaging on all our brands in all geographies (where legally permitted). Labels and packaging must include alcohol content and nutrition information per serve, alcohol content by volume (ABV), at least one and up to three responsible drinking symbols, a reference to DRINKiQ.com, a list of allergens, and recycling and sustainability symbols. Alcohol content and nutrition information about all of our brands is also available on DRINKiQ.com.

We have also taken an important step towards meeting consumers' increasing interest in the environmental footprint of their brands. This year we published illustrative environmental footprints for five of our global brands, drawing on a series of assessments to understand and estimate their greenhouse gas (carbon) and water impact across their life cycles. An approximation of these brands' carbon and water impact is available at www.diageo.com, alongside comparisons with a number of generic beverages and information on how we are working to address our impacts.

42 DIAGEO ANNUAL REPORT 2017 Sustainability & Responsibility review

Responsible marketing

The Diageo Marketing Code and Digital Code are our mandatory minimum standards for responsible marketing and we review them every 12-18 months to ensure they represent best practice.

Five industry bodies publicly report breaches of their self-regulatory codes. This year, we were found in breach on one occasion: the ASA in the UK found that a TV advertisement for Captain Morgan was in breach of their code on the grounds that it implied drinking alcohol could contribute to an individual's popularity or confidence. While disagreeing with this judgement, Diageo withdrew the advert from all media channels immediately.

Advocating effective public policy

We comply with all laws and regulations, wherever we operate, as a minimum requirement – but we go beyond this to advocate for alcohol policies and regulations where they do not exist, such as mandating a minimum legal purchasing age of not less than 18; a maximum blood alcohol concentration (BAC) level for drivers of no more than 0.08mg; and lower BACs for novice and commercial drivers. For example, we worked with industry partners to encourage the passage of a new transportation law in the Dominican Republic, including a maximum blood alcohol content law for drivers for the first time.

Our 2020 target

Industry collaboration

To support greater impact, we work with our peers to implement the globa Beer, Wine and Spirits Producers' Commitments to Reduce Harmful Drinking, including:

- Reducing underage drinking
- Strengthening and expanding marketing codes of practice
- Providing consumer information and responsible product innovation
- Reducing drink driving
- Enlisting the support of retailers to reduce harmful drinking.

KPI:

The Global Producers' Commitments are set to expire in December 2017 and we are pleased that, working together with our industry colleagues, we have continued to make good progress against all focus areas. For example, our collective efforts resulted in 236 education programmes operating in 73 countries and 10,744,296 underage

Complaints about advertising upheld by industry bodies that report publicly

Country	Body	complaints upheld	upheld about Diageo brands
Australia	Alcohol Beverage Code	7	0
Ireland	Advertising Standards Authority for Ireland (ASAI)	3	0
United Kingdom	The Portman Group	1	0
	Advertising Standards Authority (ASA)	9	1
United States	Distilled Spirits Council of the United States (DISCUS)	2	0

individuals reached, up from 9,750,367 in 2015, a 10% increase. We also continued to work with retailers and others to ensure the legal purchase age laws in countries are enforced. For example, in Brazil, Diageo works in partnership with Walmart and small retailers to reinforce the law through age verification programmes. The 2016 (latest available) annual report on progress against these Commitments can be found at www.producerscommitments.org.

Our 2020 target

Impactful programmes

 Going beyond industry commitments, we will work in partnership to support programmes to address harmful drinking in our top 19 countries. We will evaluate these initiatives for efficacy and impact and report on the results.

KPI:

Number of countries that evaluate responsible drinking programmes.

This year, 95% of our top 19 countries assessed the effectiveness of their programmes, measuring increases in awareness or shifts in attitudes or behaviour. For example, since 2012, Guinness Ghana has worked to reduce drink driving by commercial drivers through the Twa Kwano Mmom Don't Drink and Drive campaign. This year, working with the police force, we ran 17,600 random breathalyser tests at transport terminals and on roads. Since the start of the programme, we have conducted close to 76,000 breathalyser tests, and educated more than 7,000 drivers all over the country on road safety and the effects of alcohol.

This campaign, which is increasing in reach and impact year on year, has been endorsed by the Ministry of Health, Ministry of Transport, National Road Safety Commission and the Motor Traffic and Transport Department of the Ghana Police Service.

For more examples of our evaluation in action, please see the 'Our role in society' section of www.diageo.com.

Industry

Complaints

Our 2020 target


<u>Training</u>

 Reach 1 million adults with training materials that will enable them to become responsible drinking (RD) ambassadors.

KPI:

Number of adults, above legal drinking age, who have completed interactive training (face-to-face or online) on responsible drinking, which can also include training on responsible serving, selling and marketing.

We are reaching more people than ever before, linking our programmes to increase our scale. Our new e-learning DRINKiO tool, launched in March 2017. helped us surpass our 1 million target. We have reached and enabled more than 1,150,000 RD ambassadors since 2015. This year alone we reached 397,843 people through training programmes such as DRINKiQ, Learning for Life, Diageo Bar Academy, Plan W and others. These programmes reach a broad audience including consumers, retail and hospitality industry workers, police and government agency personnel, and members of the medical profession.



We want to strengthen the value we create by helping the communities we live and work in to thrive. That means making Diageo a great, safe, and diverse place to work; building sustainable and inclusive supply chains; and delivering programmes that empower communities and individuals and enable them to grow.

Human rights

Our business is built on long-term relationships based on trust and shared value, and respect for human rights is fundamental to who we are and how we do business

We have a well-developed and embedded policy framework that addresses human rights, and details our commitment to acting ethically and with integrity in all our business dealings. We do not tolerate discrimination, harassment, bullying or abuse; we comply with wage and working time laws; we respect our employees' decisions to join or not join a trade union; and we do not tolerate forced or compulsory labour. In 2016 we published our Modern Slavery Statement, describing the activities we are undertaking to prevent slavery and human trafficking in our business operations and supply chain in line with the UK Modern Slavery Act 2015 and the California Transparency in Supply Chains Act 2010.

Our human rights commitments apply throughout our value chain: we will not work with anyone, including any supplier, who we discover does not adopt these values. Further details of our policies are available at www.diageo.com.

Our 2020 target

 Act in accordance with the UN Guiding Principles on Business and Human Rights.

KPI:

Number of markets in which we have carried out HRIAs

We have been signatories to the UN Guiding Principles on Business and Human Rights (UNGP) since 2014. This year, we continued to embed human rights throughout our value chain, using our robust and comprehensive Human Rights Impact Assessment (HRIA) in our markets, prioritised by risk and based on a global mapping process. The HRIA considers our entire value chain from sourcing to selling. It is based on international and local risk assessments, and leads to mitigation plans where we need to address specific human rights issues or strengthen our processes to prevent them arising. The HRIA was initially piloted in Kenya in 2015, and in 2017, we carried out HRIAs in Uganda, Mexico, Brazil, Turkey, Thailand and Ghana. We aim to conduct HRIAs in all markets by 2020.

In line with the UNGP, we have identified three issues as particularly salient to our business: labour rights, including the risk of child labour, especially in agricultural supply networks; treatment of contract workers; and sexual harassment in the hospitality sector in some countries.

These issues were identified as external risk factors in the places where we operate, rather than through reported incidents in our value chain. Nonetheless, we are focusing resources on awareness programmes around child protection, and measures to protect workers, including seasonal contract workers and sales teams working in bars. Because human rights issues such as these are often systemic, we will also work with others to address them at scale.

Empowering and enabling communities through our programmes

We are proud of our long record of direct investment in programmes that address the developmental challenges facing communities where we source, make and sell our products. Our programmes support the three main strands of our strategy, which align with a number of the UN Global Goals:

- Enabling entrepreneurship, employability and skills (Goal 4)
- Improving health and wellbeing (Goal 3), including through access to clean water, sanitation and hygiene (Goal 6)
- Helping to empower women (Goal 5).

Working in partnership to deliver holistic impact

This year, Diageo invested £9 million or 0.3% of operating profit ($2016 - £14.3 \text{ million}^{(0)}$) in projects that matter most to our stakeholders. Our Social Impact Framework (SIF) guides the implementation of programmes, using key performance indicators to quantify their impacts. This allows us to measure potential benefits and make a stronger case for investment.

Through our online global performance management system, developed this year, our SIF is also helping us better quantify the value of existing programmes. This work is in its early stages, and we are just beginning to see results for some of our programmes. For example, we have learnt that Learning for Life is leading to greater awareness of the benefits of more balanced consumption. Data from the tool is also indicating where we might have greater impact through partnerships: this year, we worked with the UNDP and the NGOs CARE and WaterAid, among others, to improve livelihoods in our value chain.

(i) Restated: 2016 investment was £14.3 million rather than the £16.3 million reported in 2016.

44 DIAGEO ANNUAL REPORT 2017 Sustainability & Responsibility review

Our partnership work around our distillery and bottling plant in Alwar, Rajasthan, in India, is an example of how working with the community, government and an NGO has brought together WASH (water, sanitation and hygiene), water replenishment, and women's empowerment initiatives in a single, impactful programme.

Our 2020 target

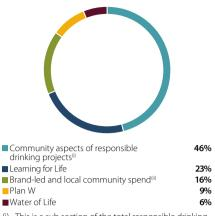
 Our community programmes enable those who live and work in our communities, particularly women, to have the skills and resources to build a better future for themselves.
 We will evaluate and report on the tangible impacts of our programmes.

KPI:

Each programme has its own KPI.

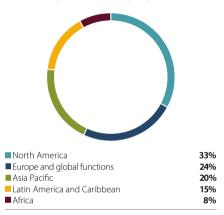
- Water of Life has reached more than 10 million people in 21 countries in Africa since 2006, including 173,044 this year. It is focused on access to water, sanitation and hygiene in line with UN Global Goal 6. We are developing projects in rural areas that supply our raw materials, to ensure the programme is aligned with our business.
- Plan W, which contributes to UN Global Goal 5, aims to empower women in our business and wider value chain to play a greater role in the economy. Our programmes support women's economic empowerment by working closely with the hospitality sector, and by enabling women to build their own businesses. We also work with whole households, including men, to support broader women's empowerment. To date, Plan W has empowered more than 300,000 women and reached more than 1.7 million people.
- Learning for Life supports vocational and life-skills training, and strengthens our value chain through its emphasis on hospitality, retail, and entrepreneurship, while delivering long-term opportunities for the young people involved. More than 123,000 young people have taken part since we launched the programme in 2008, with more than 70% gaining permanent jobs.

Community investment by focus area



- (i) This is a sub section of the total responsible drinking budget.
- (ii) Category includes cause-related brand campaigns, local market giving and disaster relief.

Community investment by region



Our people

We aim to create a diverse, inclusive and welcoming culture, where people are proud of their work, empowered to succeed, and know that their safety and other human rights are respected.

Health and safety

Our global Zero Harm programme is designed to ensure that all our people go home safe, every day. It has brought significant improvements in safety, with a 21% reduction in lost-time accidents (LTAs) this year compared with 2016, and an LTA rate of 1.14, approaching our 2020 target of less than one LTA per 1,000 employees and no fatalities. We are evolving our approach to focus on employee wellbeing as a key leading indicator of safety. Our new Health, Safety and Wellbeing Policy reflects this more integrated approach.

Our 2020 target

 Keep our people safe by achieving less than one lost-time accident (LTA) per 1,000 employees and no fatalities.

KPI:

Number of LTAs; number of fatalities.

We regret that our good progress in safety in many locations was overshadowed by the death of a contractor cleaner at our Rosa site in India, who fell from the packing hall roof. Our investigation showed that our protocols and procedures are the right ones, and we are working to ensure consistent compliance in all markets.

Turning to our LTAs, we saw a 21% improvement in both these and medical treatment cases across the business, and 16 of our 21 markets achieved or bettered our 2020 target of one LTA per 1,000 employees. We are pleased to have achieved this progress.

Further improvements in our USL business in India and continued excellence in high-performing sites, along with continued sustained performance in our more developed markets, underpin several years of progress.

Our overall aim remains zero accidents, and the health, safety and wellbeing of our employees remains top priority. We are renewing our focus on compliance to our primary standards, and are moving to enhance our ability to predict and prevent incidents through greater integration of wellbeing into our health and safety policy and programmes.

Diversity and inclusion

We strive to create an inclusive culture, from recruitment onwards, that gives everyone the freedom to succeed, irrespective of their gender, race, religion, disability, age or sexual orientation. Our training and education programme includes retraining, if needed, for people who have become disabled.

We are proud of the fact that 40% of our Executive and 40% of our Board are women, and more than 30% of leadership positions are now held by women. We are now focusing on delivering our target of 35% of leadership positions held by women by 2020.

Throughout the company, we set ambitious plans to achieve our gender diversity targets and each of our markets has a multi-year talent plan with stretching goals. We are also reviewing our policies to further support our diversity and inclusion agenda.

Our wider ambition is to ensure that our workforce reflects the consumer demographics of our markets, especially our three priority markets of India, UK and US.

Our 2020 target

 Build diversity, with 35% of leadership positions held by women and measures implemented to help female employees attain and develop in leadership roles.

KPI:

% of leadership positions held by women.

This year, 30% of leadership roles were held by women. At the most senior level, 40% of our Board members and 40% of our Executive Committee members are women.

Engaged and empowered employees

We want our people to be engaged – passionate about our strategy, connected to our values and purpose, and motivated to perform at their best as advocates of our brands. We measure employee engagement as one of our overarching KPIs, as set out on page 9, using our annual employee Values Survey. This year we simplified and improved our survey. While our engagement metrics are unchanged, we have changed the way we measure other aspects of performance (see footnote to KPI on page 46).

We support employees through clear policies, competitive reward programmes, coaching and development opportunities, alongside health and wellbeing initiatives. We aim to engage them through collaborative campaigns and to give them the freedom to succeed by fostering a culture of open communication. A two-way channel of communication between employees and leadership is particularly important, and our Chief Executive's weekly blog and regular global leadership broadcasts play a significant role.

Employees are inspired by local and brand community projects, and by business-wide initiatives such as International Women's Day and Learning for Life. Each March, our #proudofwhatwedo campaign invites employees to celebrate locally and share globally the achievements that make them proud, and this year, our Proud to Work for Diageo Values Survey metric increased to 89%. We also measured whether employees believe that Diageo makes the most of our people's diversity to improve business performance, with 72% responding favourably.

Lost-time accident frequency rate per 1,000

full-time employees(i)	2013	2014	2015	2016	2017
North America	1.64	0.84	1.83	0.37	0.70
Europe, Russia and Turkey	2.12	2.08	2.51	1.28	1.46
Africa	2.55	0.56	1.20	0.77	1.26
Latin America and Caribbean	10.88	4.7	0.66	2.27	1.79
Asia Pacific	1.26	1.62	1.21	2.01	0.81
Diageo (total)	2.97	1.66	1.66	1.44	1.14△

- (i) Number of accidents per 1,000 employees and directly supervised contractors resulting in time lost from work of one calendar day or more.
- Δ Within PwC's independent limited assurance scope. Please see page 158 for further details.

Number of days lost to accidents per 1,000

full-time employees	2013	2014	2015	2016	2017
Diageo (total)	66.0	49.7	89.4	57	36
Fatalities	2013	2014	2015	2016	2017
Diageo (total)	4	1	1	1	1

Average number of employees by region by gender(i) Men Women Total % North America 1,124 40 2,785 1.661 60 Europe, Russia and Turkey 6,758 61 4,364 39 11,122 3,769 76 1,196 4.965 Africa 24 Latin America and Caribbean 1,758 63 1,023 37 2,781 Asia Pacific 79 1,860 21 6,920 8,780 Diageo (total) 20,866 69 9,567 31 30,433

Average number of employees

by role by gender	Men	%	Women	%	Total
Senior manager ⁽ⁱⁱ⁾	449	70	192	30	641
Line manager ⁽ⁱⁱⁱ⁾	3,560	68	1,656	32	5,216
Supervised employee(iv)	16,857	69	7,719	31	24,576
Diageo (total)	20,866	69	9,567	31	30,433

Men	Women	Total	% of regional headcount
267	169	436	15.7
866	686	1,552	14.0
383	177	560	11.3
307	175	482	17.3
882	545	1,427	16.3
2,705	1,752	4,457	14.6
60.7	39.3		_
	267 866 383 307 882 2,705	267 169 866 686 383 177 307 175 882 545 2,705 1,752	267 169 436 866 686 1,552 383 177 560 307 175 482 882 545 1,427 2,705 1,752 4,457

Leavers by region by gender ⁽ⁱ⁾	Men	Women	Total	% of regional headcount
North America	206	177	383	13.8
Europe, Russia and Turkey	877	826	1,703	15.3
Africa	797	255	1,052	21.2
Latin America and Caribbean	509	290	799	28.7
Asia Pacific	874	398	1,272	14.5
Diageo (total)	3,263	1,946	5,209	17.1
Percentage of total leavers	62.6	37.4		

- (i) Employees have been allocated to the region in which they reside.
- (ii) Top leadership positions in Diageo, excluding Executive Committee.
- (iii) All Diageo employees (non-senior managers), with one or more direct reports.
- (iv) All Diageo employees (non-senior managers), who have no direct reports.

46 DIAGEO ANNUAL REPORT 2017 Sustainability & Responsibility review

Our 2020 target(i)

 Increase employee engagement to 80%, becoming a top quartile performer on measures such as employee satisfaction, pride and loyalty.

KPI:

Employee satisfaction, loyalty, advocacy and pride, measured through our Values Survey.

93% of our people participated in the annual Values Survey (23,043 of the 24,733 invited), a best-in-class response rate. 75% identified themselves as being engaged, down from 77% in 2016. This small shift, in a year of significant organisational change, shows that, overall, we have continued to bring our people with us as we focus on productivity improvements to enable investment in growth.

(i) In 2017, we improved our annual Values Survey to simplify the process and ensure the results were relevant to the business, reducing the survey from 40 questions to 15. As a result, we no longer measure our previous performance enablement metric and we have ceased reporting on what was formerly the second 2020 target in this area, 'Raise our performance enablement score, which measures a link between engagement and performance commitment, to 83%.'

Sustainable supply chains

Our business has always depended on, and created value for, the communities from whom we buy our raw materials. In recent years we have deepened this essential relationship, focusing on building capability among our supplier communities and strengthening environmental practices in our supply chain.

As a responsible business, we comply with legal and regulatory requirements, including those related to human rights and working conditions – but we aim to go further. We want our supply chain to be a resilient foundation for our business success, while enabling us to contribute to reducing poverty and inequality, addressing environmental challenges, increasing wellbeing, and improving livelihoods in line with the UN Global Goals.

Sustainable agriculture strategy

In July 2016 we launched 'Building Sustainable Supply Chains', our strategy for sustainable agriculture. It sets out our aims for making our agricultural supply chains environmentally, socially and economically sustainable. While we will tailor our approach

for different raw materials and markets, the strategy is built on three core principles:

- Securing a supply for our business, while contributing to economic and wider growth
- Respecting human rights, building capacity and creating shared value with farming communities
- Using resources efficiently, minimising environmental impact, and safeguarding future crops and ecosystems.

We aim to expand our strategy for sustainable agriculture to cover all raw materials used in our products, but we are initially focusing on six priority raw materials – barley, maize, sugar, sorghum, agave and aniseed.

Identifying risks and opportunities

We have been working to understand the risks and opportunities in our supply chain, and this year we completed our work to map our agricultural supply chain to tier 1, which includes around 200 suppliers. This analysis also supports our work on human rights (see page 43, and our Modern Slavery Statement, published on our website).

Our 2020 targets

 Establish partnerships with farmers to develop sustainable agricultural supplies of key raw materials.

KPI:

Number of smallholders in our farming development programmes.

We support more than 45,000 farmers in Africa, creating resilient and viable farms through a variety of programmes, including: training; better access to seeds and fertilisers to improve yields; providing access to capital through micro-loans; supporting farmers' groups; and encouraging sustainable practices that protect natural resources.

We are aligned to industry standards through the Farm Sustainability
Assessment (FSA) developed by the Sustainable Agriculture Initiative (SAI)
Platform, and other standards where appropriate, working with large-scale farmers. We have begun to measure sustainability practices in our supply chains through a system of benchmarking while avoiding duplication or increasing burdens on farmers. For small-scale farmers, we have tested a smallholder FSA in Tanzania and will continue to work with the SAI and others on the development of this tool.

• Source 80% of our agricultural raw materials locally in Africa by 2020.

KPI:

% of agricultural raw materials sourced locally in Africa.

We sourced 76% this year compared to 73% last year. Our continuing progress is closely related to our capacity-building among farmers. Our research demonstrates the positive impact this has on farmers and their families but we need to continue to build their resilience. Our Sourcing for Growth report on Ethiopian barley farming, available on www.diageo.com, examines this in more detail.

 Deliver our responsible sourcing commitments with suppliers to improve labour standards and human rights in our supply chains.

KPI:

% of potential high-risk supplier sites audited.

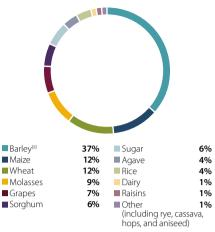
We continued to work through SEDEX, a not-for-profit organisation enabling suppliers to share assessments and audits of ethical and responsible practices with customers, and AIM-PROGRESS, a forum of consumer goods companies which promotes responsible sourcing practices. We also have a Know Your Business Partner (KYBP) programme to assess suppliers against the risk of bribery and corruption, as well as money laundering.

To date, 1,224 of Diageo's supplier sites assessed as a potential risk have completed a SEDEX self-assessment. Of these, 424 were assessed as a potential high risk, with 65% independently audited over the past three years. Of these audits, we commissioned 157 and 117 came through SEDEX or AIM-PROGRESS. 147 were conducted in the past year. Our audit programme helps embed human rights further across our business, as described on page 43.

47

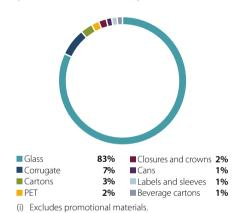
Global raw materials⁽ⁱ⁾ by volume

(Total – 1.5 million tonnes)



- Figures represent raw materials we buy directly, and excludes raw materials used to make the neutral spirit we purchase.
- (ii) Includes malted barley.

Global packaging materials(i) by volume (Total – 1.4 million tonnes)





Our business success is inextricably linked with the natural environment. Not only do we rely on a supply of high-quality raw materials and water to make our brands, but our business shares with others the social and financial risks associated with climate change, water scarcity, soil degradation or the loss of biodiversity. We therefore aim to be a business which uses natural resources efficiently across the whole value chain, and where possible, improves the environment we operate in. Our strategy aligns with and supports the UN Global Goals, particularly on water and climate change.

We are absolutely committed to minimising our environmental impact, in particular reducing carbon emissions to address climate change. We aim to reduce harm to habitats or biodiversity, making improvements where we can, and to be a responsible steward of water. While we have most control over our own operations, where we have achieved the fastest results, we are also working to reduce our impacts throughout our value chain.

Continuing to improve our environmental performance is the right thing to do, both in itself and because of the interdependency between the environment and the communities around us. It also makes business sense. We welcome recent trends in the disclosure of climate change risk and the work in the UK of the Financial Stability Board's Task Force on Climate-related Financial Disclosure (TCFD), which aims to improve how companies report on climate change risk. Mitigating climate change through appropriate water stewardship is particularly critical for our business, and is an important element in our Water Blueprint, described below. Leadership in these issues will strengthen our business, reduce costs and mitigate risks. The measures we take will improve our efficiency and make our operations and supply chains more robust.

Climate change action

As members of the We Mean Business Coalition, we are committed to carbon emissions reduction targets, eliminating commodity-driven deforestation, and providing climate change information in corporate filings. We are also committed to procuring 100% of our electricity from renewable sources by 2030, and reducing emissions from short-lived climate pollutants.

This year, alongside improvements in greenhouse gas performance in our own operations, we continued our work on assessing, quantifying and identifying

opportunity areas in our upstream and downstream supply chain emissions. Increasing our understanding of our indirect (Scope 3) emissions is an important step towards our target to reducing total supply chain emissions by 30%. We have also increased our understanding of the environmental footprint of our brands: this year, we published indicative carbon and water footprints of five global brands, which included comparisons with other beverages to contextualise our impact for consumers and other stakeholders.

48 DIAGEO ANNUAL REPORT 2017 Sustainability & Responsibility review

Performance against key 2020 t	кы	2017 performance	Cumulative performance vs baseline [®]
Reduce water use through a 50% improvement in water use efficiency	% improvement in litres of water used per litre of packaged product	3.3%	40.0%
Return 100% of wastewater from our operations to the environment safely	% reduction in wastewater polluting power, measured in BOD ('000 tonnes)	10.6%	44.5%
Replenish the amount of water used in our final product in water-stressed areas	% of water replenished in water-stressed areas (m³)	24.8%	45.5%
Reduce absolute greenhouse gas (GHG) emissions from direct operations by 50%	% reduction in absolute GHG (kt CO ₂ e)	5.6%	40.5%
Achieve a 30% reduction in absolute greenhouse gas emissions along the total supply chain	% reduction in absolute GHG (kt CO ₂ e)	7.7%	22.1%
Reduce total packaging by 15%, while increasing recycled content to 45% and making 100% of	% of total packaging by weight	0.8%	8.8%
packaging recyclable	% of recycled content by weight	1.0%	41.0%
	% of recyclable packaging by weight	0.0%	98.7%
Achieve zero waste to landfill	% reduction in total waste to landfill (tonnes)	37.9%	93.8%

⁽i) Baseline year is 2007, except for packaging which is 2009 and water replenishment which is 2015.

Water: our continuing strategic focus

Water is an essential resource to our business, and its careful management is a commercial priority as well as a responsibility to the communities and habitats with which we share it. Good water stewardship is a vital part of our strategy for mitigating and adapting to climate change, since climate change and water scarcity are inextricably linked.

Our strategic aim is to reduce our overall impact, especially in water-stressed regions in Africa, India and Brazil, which requires a deep commitment to collaboration with multiple stakeholders. The map on page 15 shows where our sites are located in water-stressed areas: these sites account for approximately a third of our total production by volume.

We continue to deliver our Water Blueprint, launched in 2015, which outlines our strategic approach to protecting and managing our water resources globally, particularly in relation to markets where there is significant water stress. It includes our approach to reducing water use in our own operations and agricultural supply

chains; replenishing water in water-stressed areas; and supporting community water programmes which combined create greater collaboration and impact in water management. This strategy incorporates our global supply chain, so that we can better understand and manage our total impact on water, and also includes a commitment to global water advocacy, working in partnership with key NGOs such as WaterAid.

Our 2020 targets

Water stewardship

 Reduce water use through a 50% improvement in water use efficiency

KPI:

% improvement in litres of water used per litre of packaged product.

This year our water efficiency improved by 3.3% compared to 2016 and 40% against our 2007 baseline. The steady improvement reflects the continuous application of efficiency measures across our operations, with particular gains coming from our distilleries and packaging plants in India, where water efficiency improved by 17%. 539,933 cubic metres of water were used for agricultural purposes on land under Diageo's operational control. This is reported separately from water used in our direct operations.

Return 100% of wastewater from our operations to the environment safely

KPI:

% reduction in wastewater polluting power, measured in BOD ('000 tonnes).

Wastewater polluting power has improved by 10.6% versus prior year. This is mainly attributable to improvements in the treatment of wastewater across sites in India, Africa and progress in commissioning the bioenergy facility at Cameronbridge Distillery in Scotland. When fully operational, the bioenergy

plant and auxiliary wastewater treatment plant at Cameronbridge will reduce BOD significantly, converting the organic materials to biogas for subsequent use as energy, and displacing fossil fuels.

 Replenish the amount of water used in our final product in waterstressed areas

KPI:

% of water replenished in water-stressed areas (m³).

Cumulatively 45.5% of total water used in final product in water-stressed areas was replenished. Of this, 53.6% has been replenished in India, where we run holistic programmes that bring together WASH, community empowerment and water replenishment initiatives. In Kenya, Ghana, Uganda and Tanzania, there was an increased emphasis on water replenishment during this reporting year through our continued investment in WASH programmes in the communities where we source raw materials. We ensure that we replenish in catchments impacted by our sites and their supply chain that are water-stressed.

In addition, the volume of water recycled or reused in our own production was 1,169,696m³, representing 5.6% of total water withdrawals.

 Equip our suppliers with tools to protect water resources in our most water-stressed locations.

KPI:

% of key suppliers engaged in water management practices.

We engage suppliers through CDP's Supply Chain Water Programme, which we joined in 2015. This year, we engaged 107 of our largest suppliers to disclose their water management practices through this programme, with a 77% response rate. Of these suppliers, 54% reported having water reduction targets in place. Our next step is to complete water risk mapping of the sites of all our key suppliers, building on our risk assessment of our third-party operations in India. This will help us better understand the water impact of our supply chain and then directly support suppliers with a comprehensive water stewardship guide.

Water efficiency by region,

by year (l/l) ^{(i), (ii)}	2007	2015	2016	2017
North America	6.67	5.35	5.20	5.72
Europe, Russia and Turkey	7.89	6.73	5.79	5.76
Africa	8.48	5.14	4.55	4.32
Latin America and Caribbean	34.66	6.26	4.58	3.84
Asia Pacific	7.02	5.68	5.00	4.25
Diageo (total)	8.21	5.84	5.13	4.96△

DIAGEO ANNUAL REPORT 2017

Wastewater polluting power by region, by year (ROD/t)(i)

by region, by year (BOD/t) ⁽¹⁾	2007	2015	2016	2017
North America	242	13	101	276
Europe, Russia and Turkey	22,927	31,543	19,494	17,613
Africa	9,970	670	436	181
Latin America and Caribbean	11	50	48	38
Asia Pacific	95	489	299	64
Corporate	-	-	-	-
Diageo (total)	33,245	32,765	20,378	18,172
Total under direct control	32,415	32,535	20,999	17,969△

- (i) 2007 baseline data and data for each of the intervening years in the period ended 30 June 2016 have been restated in accordance with Diageo's environmental reporting methodologies.
- (ii) In accordance with Diageo's environmental reporting methodologies, total water used excludes irrigation water for agricultural purposes on land under the operational control of the company.
- Δ Within PwC's independent limited assurance scope. Please see page 158 for further details.

Carbor

 Reduce absolute greenhouse gas emissions from direct operations by 50%.

KPI:

% reduction in absolute GHG (kt CO₂e).

We use the World Resources Institute/ World Business Council for Sustainable Development Greenhouse Gas Protocol as a basis for reporting our emissions, and we include all facilities over which we have operational control for the full year. We reduced greenhouse gas emissions in our direct operations this year by 5.6% through a range of measures and initiatives, including further reduction in coal use in India.

Diageo's total direct and indirect carbon emissions (location/gross) this year were 809,077 tonnes, comprising direct emissions (Scope 1) of 618,104 tonnes and indirect (Scope 2) emissions of 190,973 tonnes. In 2016, total direct and indirect carbon emissions, (location basis/gross), were 841,866 tonnes; (direct emissions 656,524 and indirect emissions 185,342 tonnes). The intensity ratio for this year was 191^Δ grams per litre packaged, compared to 202 grams per litre in 2016.

This year, 53.6% of electricity at our production sites came from low-carbon sources such as wind, hydro and nuclear, compared to 52.7% in 2016, and 23.2% of our electricity was from renewable sources only. In the United Kingdom, 100% of our electricity came from low-carbon sources.

 Achieve a 30% reduction in absolute greenhouse gas emissions along the total supply chain.

KPI:

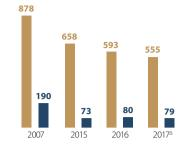
% reduction in absolute GHG (kt CO₂e).

In 2017, our total supply chain carbon footprint was 3.2 million tonnes, a reduction of 22.1% versus the baseline and 7.7% versus 2016, driven predominantly by emissions reductions in distribution and logistics and direct operations. We will continue to improve the methodology to aggregate total supply chain carbon and are partnering with our suppliers and customers to reduce our footprint.

We achieved an excellent response rate, 93%, from the 155 key suppliers we engaged on measuring and managing their carbon emissions through the CDP. Of these suppliers, 48% reported having an emissions reduction target in place. At the same time, we have introduced a new performance review system for suppliers, alongside our own background data assurance method, which enables us to analyse and assess the Scope 3 emissions our suppliers report to CDP, and drive further reductions.

50 DIAGEO ANNUAL REPORT 2017 Sustainability & Responsibility review

Direct and indirect carbon emissions by weight (1,000 tonnes CO₂e)^(0,0) (market-/net-based)



■ Direct ■ Indirect

- (i) CO₂e figures are calculated using the WRI/WBCSD GHG Protocol guidance available at the beginning of our financial year, the kWh/CO₂e conversion factor provided by energy suppliers, the relevant factors to the country of operation, or the International Energy Agency, as applicable.
- (ii) 2007 baseline data, and data for each of the intervening years in the period ended 30 June 2016, have been restated in accordance with the WRI/ WBCSD GHG Protocol and Diageo's environmental reporting methodologies.
- Within PwC's independent limited assurance scope.
 Please see page 158 for further details.
 - Ensure all our new refrigeration equipment in trade is HFC-free, with a reduction in associated greenhouse gas emissions from 2015.

KPI:

% of new equipment sourced HFC-free from 1 July 2015.

Eliminating HFCs plays a role in reducing our overall carbon footprint. 100% of the 25,000 new fridges we purchased since July 2015 were HFC-free. In 2016 we reported that 99% of new fridges purchased were HFC-free; we have replaced the 200 units purchased in error that were not HFC-free, to bring our total back to 100% this year.

<u>Packaging</u>

 Reduce total packaging by 15%, while increasing recycled content to 45% and making 100% of packaging recyclable.

KPI:

% of total packaging by weight.

% of recycled content by weight.

% of recyclable packaging by weight.

We achieved a 0.8% reduction in packaging weight versus 2016 (8.8% versus our 2009 baseline); and a 1.0% increase in recycled content versus 2016. The overall recycled content in our packaging now

Carbon emissions by weight by

region (1,000 tonnes CO ₂ e) ^{(1), (11)}	2007	2015	2016	2017
North America	213	53	45	49
Europe, Russia and Turkey	405	330	283	264
Africa	271	243	244	235
Latin America and Caribbean	8	15	15	16
Asia Pacific	151	80	72	59
Corporate	20	10	10	11
Diageo (total)	1,068	731	672	634△

- (i) CO₂e figures (market/net) are calculated using the WRI/WBCSD GHG Protocol guidance available at the beginning of our financial year, the kWh/CO₂e conversion factor provided by energy suppliers, the relevant factors to the country of operation, or the International Energy Agency, as applicable.
- (ii) 2007 baseline data, and data for each of the intervening years in the period ended 30 June 2016, have been restated in accordance with the WRI/WBCSD GHG Protocol and Diageo's environmental reporting methodologies.
- Δ Within PwC's independent limited assurance scope. Please see page 158 for further details

Total waste to landfill by

2007	2015	2016	2017
40,142	123	148	146
22,442	7,208	2,974	1,241
37,062	7,507	6,081	3,937
246	218	155	390
8,583	2,984	922	346
604	690	648	718
109,079	18,730	10,928	6,778△
	40,142 22,442 37,062 246 8,583 604	40,142 123 22,442 7,208 37,062 7,507 246 218 8,583 2,984 604 690	40,142 123 148 22,442 7,208 2,974 37,062 7,507 6,081 246 218 155 8,583 2,984 922 604 690 648

- (i) 2007 baseline data and data for each of the intervening years in the period ended 30 June 2016 have been restated in accordance with Diageo's environmental reporting methodologies.
- Δ Within PwC's independent limited assurance scope. Please see page 158 for further details.

stands at 41%, and packaging recyclability remains at 98.7%.

Glass makes up a significant proportion of our packaging weight, and we work with our suppliers and other partners to improve recycled content. Partnership work with a number of suppliers has increased the proportion of recycled content in glass in, for example, flint glass for Smirnoff and Johnnie Walker. Our Sustainable Packaging Commitments, refreshed in 2016, are used by brands and technical teams as well as suppliers and support our ongoing programme to produce packaging with lower environmental impact. This year we published a supplementary guideline on plastics to support our sustainable packaging strategy and in recognition of the increasing concern about the impact of plastics on the environment.

 Sustainably source all of our paper and board packaging to ensure zero net deforestation.

KPI:

% sustainably sourced paper and board packaging.

We define sustainably sourced as Forest Stewardship Council (FSC) or Programme for the Endorsement of Forest Certification (PEFC) certified, or recycled fibre. This year we continued embedding our sustainable sourcing requirements with our suppliers. To date we have engaged over 250 suppliers with 70% responding. Collectively these suppliers have self-reported that 78% of the paper and board packaging they supply meets our sustainable sourcing criteria. Over the next year we will continue our programme of engagement with suppliers to increase this percentage and drive improvements.

Waste

· Achieve zero waste to landfill.

KPI:

% reduction in total waste to landfill (tonnes)

We achieved a 37.9% reduction in waste to landfill compared to last year. This performance was driven by a new initiative to recover and reuse carton materials in South Africa. Meanwhile, in Turkey, the re-use of by-products from wastewater treatment facilities in a number of applications was used as a source of energy in brick manufacture and in land application as fertiliser.



Trust in business has never been more important, and we know that doing business with integrity is key to our performance ambition. Our global risk and compliance framework is designed to support our business through focus on the right behaviours and to provide rigorous oversight of our risk management, controls and compliance environment. We expect good governance and ethics to contribute to our performance and safeguard our reputation, and we continue to invest to make our programme more engaging and efficient.

Leadership and ethical business

There is no room for complacency when it comes to doing business with integrity, and the importance of ethical business conduct has been repeatedly emphasised by our senior leadership to all employees this year: each one of us holds the hard-earned reputation of Diageo and our brands in our hands. While our employees have received renewed compliance training this year, described below, we believe that our culture must encourage levels of integrity that are beyond compliance, and this is encouraged through a range of creative engagement activities.

Communications and compliance training

In July 2016 we retrained all our people on our refreshed Code of Business Conduct (our Code) through eLearning, which for the first time integrated our Annual Certification of Compliance (ACC). All employees at manager level and above certified that they fully understood what was expected of them. In July 2016, the ACC was completed by all eligible employees, a total of 9,403 people. In USL, which runs its own ACC training, 2,176 (100%) of eligible employees completed the ACC. Next year, USL will be integrated into Diageo's global eLearning programme.

The Code eLearning training was delivered within a year of the launch of our refreshed Code to every employee in every market.

It covered all areas of our Code, with specific emphasis on key topics reinforced by scenario-based animated films. Employees were able to complete it in one of 19 languages on their desktop, laptop, tablet or smartphone, with a face-to-face classroom training option delivered at sites where employees do not use computers. All new joiners are required to complete the training within 30 days.

KPI

Number of eligible employees completing the Annual Certification of Compliance (ACC).

100% of manager level and above employees completed the ACC as part of our combined Master the Code eLearning and ACC.

Managing third parties

We continue to improve our third-party due diligence programme. As part of this we have implemented a global tool which supports a more streamlined and automated way to assess third parties against the risk of bribery, corruption and money laundering, and to mitigate those risks across the business.

Monitoring and auditing

This year we further rationalised and simplified both our assurance delivery methodology and our controls assurance framework to focus on key risk areas. Deep

dives into key operating areas, and expansion of our continuous monitoring tool, created opportunities to leverage our shared service centres, allowing us to deliver assurance in a more efficient and effective way.

Reporting and investigation

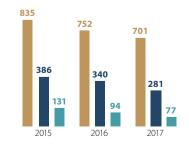
We want employees to feel comfortable raising concerns about potential breaches of our Code or policies. We expect anyone who comes across a breach to report it immediately, either through our confidential whistleblowing helpline SpeakUp, to their manager, or to a member of the global risk and compliance, human resources or legal teams. Alongside the independent phone lines, our www.diageospeakup.com website was refreshed in 2017 to make it simpler to report. It is now available in all our Code languages, and is also available to our business partners.

There were 701 suspected breaches reported this year, of which 281 (40%) were subsequently substantiated. Of the suspected breaches, 282 were reported through SpeakUp, compared with 311 in 2016. Of the total number reported, seven related to human rights issues. All human rights issues identified through this process feed into our wider human rights programme and inform our work in this area. Each issue is investigated with appropriate actions put in place.

All reports are taken seriously, and we follow up and investigate those that require action. We monitor breaches to identify trends or common areas and use any findings to inform the development of our compliance and ethics programme. This year, 77 people exited the business as a result of breaches of our Code or policies.

Overall case volumes fell by 7% with the number of employees exiting the business as a result of breaches falling by 18%. We believe this continues to be a positive indication of the maturity of our compliance programme and the impact of our training and communication with employees and third parties.

Reported and substantiated breaches



- Reported
- Substantiated
- ■Code-related leavers

Definitions and reconciliations of non-GAAP measures to GAAP measures

Diageo's strategic planning process is based on the following non-GAAP measures. They are chosen for planning and reporting, and some of them are used for incentive purposes. The group's management believes these measures provide valuable additional information for users of the financial statements in understanding the group's performance. These non-GAAP measures should be viewed as complementary to, and not replacements for, the comparable GAAP measures and reported movements therein.

Volume

Volume is a non-GAAP measure that is measured on an equivalent units basis to nine-litre cases of spirits. An equivalent unit represents one nine-litre case of spirits, which is approximately 272 servings.

A serving comprises 33ml of spirits, 165ml of wine, or 330ml of ready to drink or beer. Therefore, to convert volume of products other than spirits to equivalent units, the following guide has been used: beer in hectolitres, divide by 0.9; wine in nine-litre cases, divide by five; ready to drink in nine-litre cases, divide by 10; and certain pre-mixed products that are classified as ready to drink in nine-litre cases, divide by five.

Organic movements

In the discussion of the performance of the business, 'organic' information is presented using pounds sterling amounts on a constant currency basis excluding the impact of exceptional items and acquisitions and disposals. Organic measures enable users to focus on the performance of the business which is common to both years and which represents those measures that local managers are most directly able to influence.

Calculation of organic movements

The organic movement percentage is the amount in the row titled 'Organic movement' in the tables below, expressed as a percentage of the amount in the row titled '2016 adjusted'. Organic operating margin is calculated by dividing operating profit before exceptional items by net sales after excluding the impact of exchange rate movements and acquisitions and disposals.

(a) Exchange rates

'Exchange' in the organic movement calculation reflects the adjustment to recalculate the prior year results as if they had been generated at the current year's exchange rates.

Exchange impacts in respect of the external hedging of intergroup sales of products and the intergroup recharging of third party services are allocated to the geographical segment to which they relate. Residual exchange impacts are reported in Corporate.

(b) Acquisitions and disposals

For acquisitions in the current year, the post acquisition results are excluded from the organic movement calculations. For acquisitions in the prior year, post acquisition results are included in full in the prior year but are included in the organic movement calculation from the anniversary of the acquisition date in the current year. The acquisition row also eliminates the impact of transaction costs that have been charged to operating profit in the current or prior year in respect of acquisitions that, in management's judgement, are expected to complete.

Where a business, brand, brand distribution right or agency agreement was disposed of, or terminated, in the period up to the date of the external results announcement, the group, in the organic movement calculations, excludes the results for that business from the current and prior year. In the calculation of operating profit, the overheads included in disposals are only those directly attributable to the businesses disposed of, and do not result from subjective judgements of management. In addition, disposals include the elimination of the results (for volume, sales and net sales only) of operations in India where United Spirits Limited (USL) previously fully

consolidated the results but which are now operated on a royalty or franchise model where USL now only receives royalties for sales made by that operation.

(c) Exceptional items

Exceptional items are those which, in management's judgement, need to be disclosed by virtue of their size or nature. Such items are included within the income statement caption to which they relate, and are separately disclosed in the notes to the consolidated financial statements, and are excluded from the organic movement calculations.

Exceptional operating items are those that are considered to be material and are part of the operating activities of the group such as impairments of fixed assets, duty settlements, property disposals and changes in post employment plans. Charges in respect of material global restructuring programs were disclosed as exceptional operating items until and including the year ended 30 June 2015.

Gains and losses on the sale of businesses, brands or distribution rights, step up gains and losses that arise when an investment becomes an associate or an associate becomes a subsidiary and other material, unusual non-recurring items, that are not in respect of the production, marketing and distribution of premium drinks, are disclosed as non-operating exceptional items below operating profit in the consolidated income statement.

It is believed that separate disclosure of exceptional items and the classification between operating and non-operating further helps investors to understand the performance of the group.

Organic movement calculations for the year ended 30 June 2017 were as follows:

53

	North America million	Europe, Russia and Turkey million	Africa million	Latin America and Caribbean million	Asia Pacific million	Corporate million	Total million
Volume (equivalent units)							
2016 reported	47.0	43.9	31.3	20.6	103.6	_	246.4
Reclassification ⁽ⁱⁱ⁾	0.1	0.5	(0.2)	=	_	-	0.4
Disposals(iii)	(0.5)	(1.2)	(0.1)	(0.4)	(13.3)	_	(15.5)
2016 adjusted	46.6	43.2	31.0	20.2	90.3		231.3
Acquisitions and disposals(iii)	-	-	0.3	0.5	7.6	_	8.4
Organic movement	0.8	1.2	0.9	0.4	(0.8)		2.5
2017 reported	47.4	44.4	32.2	21.1	97.1		242.2
Organic movement %	2	3	32.2	21.1	(1)	 n/a	242.2 1
organic movement //					(1)	11/4	
Sales							
2016 reported	4,037	4,593	1,875	1,078	4,022	36	15,641
Exchange ⁽ⁱ⁾	667	312	153	158	683	5	1,978
Reclassification ⁽ⁱⁱ⁾	19	37	(12)	(13)	(31)	-	-
Disposals ⁽ⁱⁱⁱ⁾	(137)	(128)	(9)	(41)	(255)	-	(570)
2016 adjusted	4,586	4,814	2,007	1,182	4,419	41	17,049
Acquisitions and disposals(iii)	_	3	32	7	196	_	238
Organic movement	139	168	93	114	308	5	827
2017 reported	4,725	4,985	2,132	1,303	4,923	46	18,114
Organic movement %	3	3	5	10	7	12	5
Netcolor							
Net sales 2016 reported	3,565	2,544	1,401	863	2,076	36	10,485
Exchange ⁽ⁱ⁾	588	2,344	78	131	346	5	1,359
Reclassification ⁽ⁱⁱ⁾	19	37	(13)	(13)	(30)		1,339
Disposals(iii)	(132)	(99)	(6)		(91)		(262)
	. ,		1,460	(34) 947	. , ,		(362)
2016 adjusted Acquisitions and disposals(iii)	4,040	2,693 3		8	2,301 48	41	11,482 80
· · · · · · · · · · · · · · · · · · ·	121		21 75		70	5	
Organic movement 2017 reported	4,161	2,824	1,556	89 1,044	2,419	<u>5</u> 46	488 12,050
Organic movement %	4,101		1,556	9	2,419	12	12,030
Organic movement %	3_		<u> </u>	9	<u> </u>	12	4
Marketing							
2016 reported	541	404	143	167	301	6	1,562
Exchange ⁽ⁱ⁾	86	22	13	22	47	3	193
Reclassification ⁽ⁱⁱ⁾	=	5	(2)	1	(4)	-	-
Disposals ⁽ⁱⁱⁱ⁾	(9)	(2)	_	(4)	=	_	(15)
2016 adjusted	618	429	154	186	344	9	1,740
Acquisitions and disposals(iii)	_	_	5	2	_	_	7
Organic movement	24	14	7	7	(1)	_	51
2017 reported	642	443	166	195	343	9	1,798
Organic movement %	4	3	5	4		-	3
Operating profit before exceptional items							
2016 reported	1,551	801	212	199	395	(150)	3,008
Exchange ⁽ⁱ⁾	270	64	7	35	395 85	(150)	3,008
Reclassification ⁽ⁱⁱ⁾	15	14				(15)	440
Acquisitions and disposals(iii)			(7)	(11)	(11)		
2016 adjusted	(13) 1,823	(10) 869	(3)	(5) 218	(1) 468	(164)	(31) 3,423
					400		
Acquisitions and disposals(iii)	- 76	- 67	(11)	- 22	10	(1)	(12)
Organic movement	76 1,899	936	20 218	32 250	19 487	(24)	190 3,601
2017 reported Organic movement %	1,899	936	10	15	487	(189)	3,601
organic movement /0				13		(13)	U
	4		10				
Organic operating margin %							
2017	45.6%	33.2%	14.9%	24.1%	20.5%	n/a	30.2%
				24.1% 23.0% 111	20.5% 20.3% 20	n/a n/a n/a	30.2% 29.8%

⁽¹⁾ For the reconciliation of sales to net sales and operating profit before exceptional items to operating profit see page 25 and page 106.

Notes: Information in respect of the organic movement calculations

⁽²⁾ Percentages and margin improvement are calculated on rounded figures.

⁽i) The exchange adjustments for sales, net sales, marketing and operating profit are principally in respect of the US dollar, the euro, the Kenyan schilling and the Indian rupee, partially offset by the Nigerian naira.

⁽ii) Reclassification comprises (a) the results of Lebanon, other Middle Eastern and North African countries which were formerly reported in Asia Pacific and Africa geographical regions now being included in Europe, Russia and Turkey and (b) the results of the Travel Retail operations have been reallocated to the geographical regions to better reflect the region in which the sale to the customer is made. In addition following a review of the group's reporting of volume an adjustment was made to include Malaysia and Singapore contract brew volume in the reported beer figures which increased volume in Asia Pacific by 0.3 million equivalent cases (2016 – 0.4 million equivalent cases).

⁽iii) In the year ended 30 June 2017 the acquisitions and disposals that affected volume, sales, net sales, marketing and operating profit were as follows:

	Volume equ. units million	Sales £ million	Net sales £ million	Marketing £ million	Operating profit £ million
Year ended 30 June 2016					
Acquisitions					
Integration costs	_	-	_	_	1
	-	-	-	_	1
Disposals					
North America Wines	(0.3)	(112)	(110)	(8)	(8)
Percy Fox	(0.8)	(84)	(67)	(1)	(5)
Grand Marnier	(0.2)	(31)	(24)	=	(4)
Bouvet	_	(8)	(8)	_	(1)
Argentina	(0.3)	(18)	(15)	(2)	(2)
South Africa – ready to drink and beer	(0.1)	(7)	(5)	-	(2)
Jamaica and Red Stripe	(0.5)	(59)	(47)	(4)	(8)
Bushmills	_	(3)	(2)	-	(1)
USL franchise	(13.3)	(246)	(82)	_	_
CGI (Kenya)	_	(2)	(2)	_	(1)
	(15.5)	(570)	(362)	(15)	(32)
Acquisitions and disposals	(15.5)	(570)	(362)	(15)	(31)
Year ended 30 June 2017					
Acquisitions					
South Africa – ready to drink and beer	0.3	32	21	5	(11)
Argentina	0.3	4	5	_	_
Transaction costs	_	-	_	_	(1)
	0.6	36	26	5	(12)
Disposals					
Argentina	0.2	3	3	2	_
USL franchise	7.6	196	48	_	_
Yellow tail		3	3	_	-
	7.8	202	54	2	_
Acquisitions and disposals	8.4	238	80	7	(12)

55

Earnings per share before exceptional items

Earnings per share before exceptional items is calculated by dividing profit attributable to equity shareholders of the parent company before exceptional items by the weighted average number of shares in issue.

Earnings per share before exceptional items for the year ended 30 June 2017 and 30 June 2016 are set out in the table below.

	2017 £ million	2016 £ million
Profit attributable to equity shareholders of the parent company – continuing operations	2,717	2,244
Exceptional operating items attributable to equity shareholders of the parent company	28	171
Non-operating items attributable to equity shareholders of the parent company	(20)	(115)
Tax in respect of exceptional operating and non-operating items attributable to equity shareholders of the parent company	1	(58)
	2,726	2,242
Weighted average number of shares	million	million
Shares in issue excluding own shares	2,512	2,508
Dilutive potential ordinary shares	11	10
	2,523	2,518
	pence	pence
Basic earnings per share before exceptional items	108.5	89.4
Diluted earnings per share before exceptional items	108.0	89.0

Free cash flow

Free cash flow comprises the net cash flow from operating activities aggregated with the net cash received/paid for loans receivable and other investments and the net cash cost paid for property, plant and equipment and computer software that are included in net cash flow from investing activities.

The remaining components of net cash flow from investing activities that do not form part of free cash flow, as defined by the group's management, are in respect of the acquisition and sale of businesses.

The group's management regards the purchase and disposal of property, plant and equipment and computer software as ultimately non-discretionary since ongoing investment in plant, machinery and technology is required to support the day-to-day operations, whereas acquisitions and sales of businesses are discretionary.

Where appropriate, separate explanations are given for the impacts of acquisitions and sale of businesses, dividends paid and the purchase of own shares, each of which arises from decisions that are independent from the running of the ongoing underlying business.

Free cash flow reconciliations for the years ended 30 June 2017 and 30 June 2016 are set out in the table below.

	£ million	£ million
Net cash from operating activities	3,132	2,548
Disposal of property, plant and equipment and computer software	46	57
Purchase of property, plant and equipment and computer software	(518)	(506)
Movements in loans and other investments	3	(2)
Free cash flow	2,663	2,097

Operating cash conversion

Operating cash conversion is calculated by dividing cash generated from operations excluding cash inflows and outflows in respect of exceptional items, dividends received from associates, maturing inventories, other items and post-employment payments in excess of the amount charged to operating profit by operating profit before depreciation, amortisation, impairment and exceptional operating items.

The ratio is stated at the budgeted exchange rates for the respective year in line with management reporting and is expressed as a percentage.

Operating cash conversion for the years ended 30 June 2017 and 30 June 2016 were as follows:

	2017 £ million	2016 £ million
Operating profit	3,559	2,841
Exceptional operating items	42	167
Depreciation and amortisation ⁽ⁱ⁾	361	355
Retranslation to budgeted exchange rates	(582)	18
	3,380	3,381
Cash generated from operations	4,177	3,360
Cash payments in respect of exceptional items ⁽ⁱⁱ⁾	45	80
Post employment payments less amounts included in operating profit [®]	111	58
Net movement in maturing inventories ⁽ⁱⁱⁱ⁾	138	144
Dividends received from associates	(223)	(173)
Other items ^{(i), (iv)}	(25)	15
Retranslation to budgeted exchange rates	(614)	75
	3,609	3,559
Operating cash conversion	106.8%	105.3%

- (i) Excluding exceptional items.
- (ii) Exceptional cash payments for exceptional restructuring and for discontinued operations were £14 million (2016 £52 million) and £31 million (2016 £nil), respectively. In addition, the year ended 30 June 2016 included £28 million of payments in respect of disengagement agreements relating to United Spirits Limited.
- (iii) Excluding non-cash movements such as exchange and impact of acquisitions and disposals of £35 million (2016 £(83) million).
- (iv) Excluding payment of £31 million in respect of discontinued operations in the year ended 30 June 2017 (2016 £nil).

Return on average total invested capital

Return on average total invested capital is used by management to assess the return obtained from the group's asset base and is calculated to aid evaluation of the performance of the business.

The profit used in assessing the return on average total invested capital reflects operating profit before exceptional items attributable to the equity shareholders of the parent company plus share of after tax results of associates and joint ventures after applying the tax rate before exceptional items for the year. Average total invested capital is calculated using the average derived from the consolidated balance sheets at the beginning, middle and end of the year. Average capital employed comprises average net assets attributable to equity shareholders of the parent company for the year, excluding post employment benefit net liabilities (net of deferred tax) and average net borrowings. This average capital employed is then aggregated with the average restructuring and integration costs net of tax, and goodwill written off to reserves at 1 July 2004, the date of transition to IFRS, to calculate average total invested capital.

Calculations for the return on average total invested capital for the years ended 30 June 2017 and 30 June 2016 are set out in the table below.

	2017 £ million	2016 £ million
Operating profit	3,559	2,841
Exceptional operating items	42	167
Profit before exceptional operating items attributable to non-controlling interests	(119)	(108)
Share of after tax results of associates and joint ventures	309	221
Tax at the tax rate before exceptional items of 20.6% (2016 – 19.0%)	(781)	(593)
	3,010	2,528
Average net assets (excluding net post employment liabilities)	11,828	10,202
Average non-controlling interests	(1,715)	(1,558)
Average net borrowings	8,488	9,130
Average integration and restructuring costs (net of tax)	1,639	1,639
Goodwill at 1 July 2004	1,562	1,562
Average total invested capital	21,802	20,975
Return on average total invested capital	13.8%	12.1%

57

Tax rate before exceptional items

Tax rate before exceptional items is calculated by dividing the total tax charge on continuing operations before tax charges and credits in respect of exceptional items, by profit before taxation adjusted to exclude the impact of exceptional operating and non-operating items, expressed as a percentage. The measure is used by management to assess the rate of tax applied to the group's continuing operations before tax on exceptional items.

The tax rates from operations before exceptional and after exceptional items for the years ended 30 June 2017 and 30 June 2016 are set out in the table below.

	2017 £ million	2016 £ million
Tax before exceptional items (a)	736	552
Tax in respect of exceptional items	(4)	(56)
Taxation on profit from continuing operations (b)	732	496
Profit from continuing operations before taxation and exceptional items (c)	3,581	2,902
Non-operating items	20	123
Exceptional operating items	(42)	(167)
Profit before taxation (d)	3,559	2,858
Tax rate before exceptional items (a/c)	20.6%	19.0%
Tax rate from continuing operations after exceptional items (b/d)	20.6%	17.4%

Other definitions

Volume share is a brand's retail volume expressed as a percentage of the retail volume of all brands in its segment. Value share is a brand's retail sales value expressed as a percentage of the retail sales value of all brands in its segment. Unless otherwise stated, share refers to value share.

Price/mix is the number of percentage points by which the organic movement in net sales differs to the organic movement in volume. The difference arises because of changes in the composition of sales between higher and lower priced variants/markets or as price changes are implemented.

Shipments comprise the volume of products made to Diageo's immediate (first tier) customers. Depletions are the estimated volume of the first onward sales made by our immediate customers. Both shipments and depletions are measured on an equivalent units basis.

References to emerging markets include Russia, Eastern Europe, Turkey, Africa, Latin America and Caribbean, and Asia Pacific (excluding Australia, Korea and Japan).

References to reserve brands include, but not limited to, Johnnie Walker Blue Label, Johnnie Walker Green Label, Johnnie Walker Gold Label Reserve, Johnnie Walker Platinum Label 18 year old, John Walker & Sons Collection, Johnnie Walker The Gold Route, Johnnie Walker The Royal Route and other Johnnie Walker super premium brands; Roe & Co; The Singleton, Cardhu, Talisker, Lagavulin and other malt brands; Buchanan's Special Reserve, Buchanan's Red Seal; Bulleit Bourbon, Bulleit Rye; Tanqueray No. TEN, Tanqueray Malacca Gin; Cîroc, Ketel One vodka; Don Julio, Zacapa, Bundaberg SDIx, Shui Jing Fang, Jinzu gin, Haig Club whisky, Orphan Barrel whiskey and DeLeón Tequila.

References to global giants include the following brand families: Johnnie Walker, Smirnoff, Captain Morgan, Baileys, Tanqueray and Guinness. Local stars spirits include Buchanan's, Bundaberg, Crown Royal, JeB, McDowell's, Old Parr, Yenì Raki, Black & White, Shui Jing Fang, Windsor and Ypióca. Global giants and local stars exclude ready to drink and beer except Guinness. References to Shui Jing Fang represent total Chinese white spirits of which Shui Jing Fang is the predominant brand.

References to ready to drink also include ready to serve products, such as pre-mix cans in some markets, and progressive adult beverages in the United States and certain markets supplied by the United States.

References to beer include cider and some non-alcoholic products such as Malta Guinness.

References to the group include Diageo plc and its consolidated subsidiaries.

This Strategic Report was approved by a duly appointed and authorised committee of the Board of Directors on 26 July 2017 and signed on its behalf by David Harlock, Company Secretary.

Board of Directors and Company Secretary

Javier Ferrán (60)



Chairman, Non-Executive Director 3*

Nationality: Spanish

Appointed Chairman, January 2017 (Appointed Chairman Designate and Non-Executive

Director July 2016)

Current external appointments: Partner, Lion Capital LLP; Non-Executive Director, Associated British Foods plc and Coca-Cola European Partners plc; Member, Advisory Board of ESADE Business School

Previous relevant experience: President and CEO, Bacardi Limited; Non-Executive Director, SAB Miller plc

Ivan Menezes (58)



Chief Executive, Executive
Director 2*
Nationality: American/British

Nationality: American/British
Appointed Chief Executive
July 2013 (Appointed Executive
Director July 2012)

Current external appointments: Member of the Council, Scotch Whisky Association; Non-Executive Director, Coach Inc; Member of the Global Advisory Board, Kellogg School of Management, Northwestern University Previous Diageo roles: Chief Operating Officer; President, North America; Chairman, Diageo Asia Pacific; Chairman, Diageo Latin America and Caribbean; senior management positions, Guinness and then Diageo Previous relevant experience: marketing and strategy roles, Nestlé, Booz Allen Hamilton Inc. and Whirlpool

Kathryn Mikells (51)



Chief Financial Officer, Executive Director ² Nationality: American

Appointed Chief Financial
Officer and Executive Director
November 2015

Current external appointments: Non-Executive
Director, The Hartford Financial Services Group, Inc.
Previous relevant experience: Corporate Executive Vice
President and Chief Financial Officer, Xerox Corporation;
Senior Vice President and Chief Financial Officer, ADT
Corporation; Executive Vice President and Chief Financial
Officer, Nalco Holding Company and UAL Corporation

Lord Davies of Abersoch (64)



Senior Non-Executive Director 1,3,4* Nationality: British

Appointed Senior Non-Executive Director and Chairman of the Remuneration

Committee October 2011 (Appointed Non-Executive Director September 2010)

Current external appointments: Partner and Chairman, Corsair Capital LLC; Chairman, Cydar Medical and LetterOne Holdings S.A; Vice Chairman, Teneo; Chair of Trustees, Royal Academy of Arts

Previous relevant experience: Chairman, Chime Communications PLC, Jack Wills; Minister for Trade, Investment and Small Business for the UK Government; Group Chief Executive, Standard Chartered PLC

Peggy B Bruzelius (67)



Non-Executive Director 1,3,4 Nationality: Swedish

Appointed Non-Executive Director April 2009 Current external appointments: Chairman,

Lancelot Asset Management; Non-Executive Director, Akzo Nobel NV, Lundin Petroleum AB and Skandia Liv AB **Previous relevant experience:** Non-Executive Director, Axfood AB, Husqvarna AB; Syngenta AG and Scania AB; Vice Chairman, Electrolux AB; CEO, ABB Financial Services AB; Executive Vice President, Skandinaviska Enskilda Banken AB

Ho KwonPing (64)



Non-Executive Director 1,3,4
Nationality: Singaporean
Appointed Non-Executive
Director October 2012
Current external
appointments: Executive

Chairman and Founder, Banyan Tree Holdings Limited; Chairman, Laguna Resorts & Hotels Public Company Limited, Thai Wah Public Company Limited and Singapore Management University; Governor, London Business School; Chairman of School Advisory Committee, School of Hotel and Tourism Management of the Hong Kong Polytechnic University

Previous relevant experience: Member, Global Advisory Board of Moelis & Company; Chairman, MediaCorp Pte. Ltd, Non-Executive Director, Singapore Airlines Limited, Singapore Power Limited and Standard Chartered PLC

Betsy D Holden (61)



Non-Executive Director 1,3,4 Nationality: American

Appointed Non-Executive Director September 2009 Current external appointments: Senior Advisor,

McKinsey & Company; Non-Executive Director, Time Inc and Western Union Company; Member of the Executive Committee Board of Trustees, Duke University; Member of the Executive Committee, Kellogg School of Management Global Advisory Board

Previous relevant experience: Non-Executive Director, Catamaran Corporation, MediaBank LLC and Tribune Company; President, Global Marketing and Category Development and Co-Chief Executive Officer, Kraft Foods, Inc; Member of the North American Advisory Board, Schneider Electric

Nicola S Mendelsohn (45)



Non-Executive Director 1,3,4
Nationality: British
Appointed Non-Executive
Director September 2014

Director September 2014

Current external

appointments: Vice president,

Facebook EMEA; Director, Women's Prize for Fiction; Co-Chair, Creative Industries Council; Co-President, Norwood; Member, Mayor's Business Advisory Board Previous relevant experience: Executive Chairman, Karmarama; Deputy Chairman, Grey London; Board Director, BBH and Fragrance Foundation; President, Institute of Practitioners in Advertising; Board Member, CEW; Trustee, White Ribbon Alliance; Chair of the Corporate Board, Women's Aid

Philip G Scott (63)



Non-Executive Director 1,3,4

Nationality: British

Appointed Non-Executive Director October 2007 (Former Chairman of the Audit Committee). He will retire from

the Diageo Board at the September 2017 Annual General Meeting.

Previous relevant experience: Non-Executive Director, Royal Bank of Scotland Group plc; President, Institute and Faculty of Actuaries; Chief Financial Officer, Aviva plc

Alan JH Stewart (57)



Non-Executive Director 1*,3,4

Nationality: British

Appointed Chairman of the Audit Committee January 2017 (Appointed Non-Executive Director September 2014)

Current external appointments: Chief Financial Officer, Tesco plc; Member of the Advisory Board, Chartered Institute of Management Accountants; Member of the Main Committee & Chairman of Pension Committee, the 100 Group of Finance Directors

Previous relevant experience: Chief Financial Officer, Marks & Spencer and AWAS; Non-Executive Director, Games Workshop plc; Group Finance Director, WH Smith plc; Chief Executive, Thomas Cook UK

David Harlock (56)



Company Secretary and General Counsel Corporate Centre

Nationality: British

Appointed Company Secretary and General Counsel Corporate

Centre July 2016

Previous Diageo roles: General Counsel Corporate, Africa, Russia, Turkey; General Counsel Africa, Turkey, Russia & Eastern Europe; General Counsel M&A and Global Functions; Regional Counsel International; Counsel International

Previous relevant experience: Hogan Lovells

Dr Franz B Humer ceased to be Chairman and Non-Executive Director on 1 January 2017.

Emma Walmsley ceased to be a Non-Executive Director on 21 September 2016.

Ursula Burns has been appointed as a Non-Executive Director with effect from 2 April 2018. She will seek election at the 2018 Annual General Meeting.

Key to committees

- 1. Audit
- 2. Executive (comprising senior management)
- 3. Nomination
- 4. Remuneration
- *Chairman of committee

Executive Committee

David Cutter (49)



President, Global Supply and Procurement

Nationality: Australian

Appointed President, Global Supply and Procurement July 2014

Previous Diageo roles: Supply Director, International Supply Centre; President, Supply Americas; Supply Director, Asia Pacific

Previous relevant experience: leadership roles, Frito-Lay and SC Johnson

Current external appointments: Member of the Council, Scotch Whisky Association

Sam Fischer (49)



President, Diageo Greater China and Asia Nationality: Australian

Appointed President, Greater China and Asia September 2014 **Previous Diageo roles:**

Managing Director, Diageo Greater China; Managing Director of South East Asia, Diageo Asia Pacific; General Manager, Diageo IndoChina and Vietnam

Previous relevant experience: Senior management roles across Central Europe and Indochina, Colgate Palmolive

Victoria Frame (44)



Group Strategy Director Nationality: British

Appointed Group Strategy Director May 2017 **Previous relevant experience:** MD International and Chief

Marketing Officer, Barry's Bootcamp; Partner, Bain & Company; Roles at Marakon Associates and CITI

Brian Franz (52)



Chief Productivity Officer Nationality: American/British

Appointed Chief Productivity Officer August 2015 **Previous Diageo roles:** CIO and Head of GDBS, IS Services

Previous relevant experience: Senior Vice President and CIO, PepsiCo International; Commercial CIO, various CIO and management roles, General Electric

Alberto Gavazzi (51)



President, Diageo Latin America and Caribbean Nationality: Brazilian/Italian Appointed President, Latin America and Caribbean July 2013

Previous Diageo roles: Managing Director, West Latin America and Caribbean; Global Category Director Whiskey, Gins and Reserve Brands; General Manager Brazil, Paraguay and Uruguay; Vice President Consumer Marketing, Chicago; Marketing Director, Brazil Previous relevant experience: Colgate-Palmolive; Unilever PLC

John Kennedy (52)



President, Diageo Europe, Russia, Turkey and India

Nationality: American

Appointed President, Diageo Europe, Russia, Turkey and India July 2016

Previous Diageo roles: President, Europe and Western Europe; Chief Operating Officer, Western Europe; Marketing Director, Australia; General Manager for Innovation, North America; President and Chief Executive Officer, Diageo Canada; Managing Director, Diageo Ireland

Previous relevant experience: brand management roles. GlaxoSmithKline and Quaker Oats

Anand Kripalu (58)



CEO, United Spirits Limited
Nationality: Indian

Appointed CEO, United Spirits Limited September 2014 **Previous Diageo roles:** CEO-designate, United

Spirits Limited

Previous relevant experience: Various management roles at Mondelez International, Cadbury and Unilever Current external appointments: Non-Executive Director, Marico

Deirdre Mahlan (55)



President, Diageo North America Nationality: American

Appointed President, Diageo North America December 2015 **Previous Diageo roles:** Chief

Financial Officer and Executive Director; Deputy Chief Financial Officer; Head of Tax and Treasury

Previous relevant experience: Member, Main Committee of the 100 Group of Finance Directors; senior finance positions, Joseph E. Seagram & Sons, Inc.; Senior manager. PricewaterhouseCoopers

Current external appointments: Non-Executive Director, Experian plc

Daniel Mobley (41)



Corporate Relations Director Nationality: British

Appointed Corporate Relations Director June 2017 **Previous Diageo roles:** Corporate Relations Director, Europe

Previous relevant experience: Regional Head of Corporate Affairs India & South Asia, Standard Chartered; Regional Head of Corporate Affairs Africa, Standard Chartered; Group Head of Government Relations, Standard Chartered; Extensive government experience including in HM Treasury and Foreign & Commonwealth Office

Siobhan Moriarty (55)



General Counsel
Nationality: Irish

Appointed General Counsel July 2013

Previous Diageo roles: General Counsel Designate; Corporate

M&A Counsel; Regional Counsel Ireland; General Counsel Europe

Previous relevant experience: various positions in law firm private practice. Dublin and London

Mairéad Nayager (42)



Human Resources Director

Nationality: Irish

Appointed Human Resources Director October 2015 **Previous Diageo roles:** HR Director, Diageo Europe; HR

Director, Brandhouse, South Africa; HR Director, Diageo Africa Regional Markets; Talent & Organisational Effectiveness Director, Diageo Africa; Employee Relations Manager, Diageo Ireland

Previous relevant experience: Irish Business and Employers' Confederation

John O'Keeffe (45)



President, Diageo Africa

Nationality: Irish

Appointed President Africa

Previous Diageo roles: CEO and Managing Director, Guinness

Nigeria; Global Head of Innovation and Beer and Baileys; Managing Director Russia and Eastern Europe; various management and marketing positions

Syl Saller (60)



Chief Marketing Officer

Nationality: American/British Appointed Chief Marketing Officer July 2013

Previous Diageo roles: Global Innovation Director; Marketing

Director, Diageo Great Britain

Previous relevant experience: brand management and marketing roles, Allied Domecq PLC, Gillette Company and Holson Burnes Group, Inc; Non-Executive Director, Dominos Pizza Group plc

Charlotte Lambkin, formerly Corporate Relations Director, ceased to be an Executive Committee member on 31 December 2016.

Anna Manz, formerly Group Strategy Director, ceased to be an Executive Committee member on 30 September 2016.

60 DIAGEO ANNUAL REPORT 2017 Corporate governance report

Corporate governance report

Letter from the Chairman of the Board of Directors and the Company Secretary

Dear Shareholder

On behalf of the Board, we present the corporate governance report for the year ended 30 June 2017.

This report describes Diageo's corporate governance structures and procedures and the work of the Board, its committees and the Executive Committee, to give a sense of how all these things are carried out.

The Board is ultimately responsible for corporate governance (the way in which companies are directed and controlled) and its responsibilities include: setting strategic aims and values; providing the leadership to put them into effect; supervising and constructively challenging management (who are responsible for the day to day operational running of the business); and reporting to shareholders on their stewardship. We continue to believe that Diageo's Board has a balance of qualities that enables it to discharge its responsibilities effectively.

Recent debate around corporate governance has continued to focus on diversity in various forms. At Diageo, we have long believed that supporting and respecting all aspects of the diversity of our people is an important contributor to business performance as well as being the right thing to do. We believe also that reputation is critical to commercial success and can only be enhanced by behaviours of which we are proud.

The principal corporate governance rules applying to Diageo (as a UK company listed on the London Stock Exchange (LSE)) for the year ended 30 June 2017 are contained in The UK Corporate Governance Code as updated and published by the Financial Reporting Council (FRC) in April 2016 (the Code) and the UK Financial Conduct Authority (FCA) Listing Rules, which require us to describe, in our Annual Report, our corporate governance from two points of view: the first dealing generally with our application of the Code's main principles and the second dealing specifically with non-compliance with any of the Code's provisions. The two descriptions together are designed to give shareholders a picture of governance arrangements in relation to the Code as a criterion of good practice.

Throughout the year, Diageo has complied with all relevant provisions set out in the Code, which is publicly available under the heading 'Corporate Governance' at the website of the FRC, www.frc.org.uk. save that there was no performance evaluation of Franz Humer given his retirement as Chairman during the year.

Diageo must also comply with corporate governance rules contained in the FCA Disclosure Guidance and Transparency Rules as well as certain related provisions in the Companies Act 2006 (the Act).

As well as being subject to UK legislation and practice, as a company listed on the New York Stock Exchange (NYSE), Diageo is subject to the listing requirements of the NYSE and the rules of the US Securities and Exchange Commission (SEC). Compliance with the provisions of the US Sarbanes-Oxley Act of 2002 (SOX), as it applies to foreign private issuers, is continually monitored. As Diageo follows UK corporate governance practice, differences from the NYSE corporate governance standards are summarised in Diageo's 20-F filing and on our website at www.diageo.com/en-row/ourbusiness/aboutus/corporategovernance.

J Ferrán Chairman **D Harlock**Company Secretary

Board of directors

Membership of the Board and Board Committees

The Chairman, Senior Non-Executive Director and other members of the Board, Audit Committee, Nomination Committee and Remuneration Committee are as set out in this Annual Report in the biographies of Directors and members of the Executive Committee.

There is a clear separation of the roles of the Chairman and the Chief Executive. The Chairman, Javier Ferrán (who was appointed to the Board on 22 July 2016 and succeeded Dr Humer as Chairman on 1 January 2017), is responsible for the running of the Board and for ensuring all Directors are fully informed of matters, sufficient to make informed judgements. As Chief Executive, Ivan Menezes has responsibility for implementing the strategy agreed by the Board and for managing the company and the group. He is supported in this role by the Executive Committee.

The Non-Executive Directors, all of whom the Board has determined are independent, are experienced and influential individuals from a range of industries, backgrounds and countries. No individual or group dominates the Board's decision-making processes.

A summary of the terms and conditions of appointment of the Non-Executive Directors is available at www.diageo.com/en-row/ourbusiness/aboutus/corporategovernance.

Activities and duties of the Board

The Board manages overall control of the company's affairs with reference to the formal schedule of matters reserved for the Board for decision. The schedule was last reviewed in July 2015 and is available at www.diageo.com/en-row/ourbusiness/aboutus/corporategovernance.

The Board has agreed an approach and adopted guidelines for dealing with conflicts of interest and responsibility for authorising conflicts of interest is included in the schedule of matters reserved for the Board. The Board confirmed that it was aware of no situations that may or did give rise to conflicts with the interests of the company other than those that may arise from Directors' other appointments as disclosed in their biographies.

In order to fulfil their duties, procedures are in place for Directors to seek both independent advice and the advice and services of the Company Secretary who is responsible for advising the Board, through the Chairman, on all governance matters. The Non-Executive Directors meet without the Chairman present, and also meet with the Chairman without management present, on a regular basis.

The terms of reference of Board Committees are available at www.diageo.com/en-row/ourbusiness/aboutus/corporategovernance.

Induction, training and business engagement

There is a formal induction programme for new Directors, which includes meeting with Executive Committee members and other senior executives individually and visiting a number of operations and sites around the group.

Following the initial induction for Non-Executive Directors, a continuing understanding of the business is developed through appropriate business engagements. Visits to customers, engagements with employees, and brand events were arranged during the year.

In addition, Executive Committee members and other senior executives are invited, as appropriate, to Board and strategy meetings to make presentations on their areas of responsibility.

All Directors are also provided with the opportunity, and encouraged, to attend regular training to ensure they are kept up to

date on relevant legal developments or changes and best practice and changing commercial and other risks.

DIAGEO ANNUAL REPORT 2017

Performance evaluation

During the year an evaluation of the Board's effectiveness, including the effectiveness of the Audit Committee, the Nomination Committee and the Remuneration Committee was undertaken internally by way of written questionnaire followed by the Chairman of the Board meeting individually with all Directors.

The results were presented to and discussed by the Board which agreed that the Board and its Committees continued to operate effectively, meeting the requirements and spirit of the Code. The culture, capability and diversity of the Board contributed to the Board's effectiveness.

The Board agreed to take various actions – the planning of future Non-Executive Director succession over the short and medium term, the selection of appropriate Board agenda items flowing from the Annual Strategy Conference, understanding in more depth the challenges to Diageo's business coming from volatility in emerging markets, ensuring the right balance between discussion and decision in Board meetings and continued focus on risk and the company's risk appetite through the Audit Committee. It is the Board's intention to continue to review annually its performance and that of its committees and individual directors. The evaluation later in 2017 will be externally facilitated.

The Chairman has confirmed that the Non-Executive Directors standing for re-election at this year's AGM continue to perform effectively, both individually and collectively as a board, and that each demonstrate commitment to their roles. It was agreed that a performance evaluation of the former Chairman by the Senior Non-Executive Director was not necessary given the changeover in January 2017. An evaluation of the current Chairman will be included as part of the 2017 evaluation.

Nomination Committee

Role of the Nomination Committee

The Nomination Committee is responsible for keeping under review the composition of the Board and succession to it, and succession planning for senior leadership positions. It makes recommendations to the Board concerning appointments to the Board.

Any new Directors are appointed by the Board and, in accordance with the company's articles of association, they must be elected at the next AGM to continue in office. All existing Directors retire by rotation every year.

Activities of the Nomination Committee

The principal activities of the Nomination Committee during the year were: the consideration of potential new Non-Executive Directors; the review of individual Director performance; a review of the Executive Committee membership and succession planning for it and for senior leadership positions, in addition to a review of diversity within the group.

The recruitment process for Non-Executive Directors typically includes the development of a candidate profile and the engagement of a professional search agency (which has no other connection with the company) specialising in the recruitment of high calibre Non-Executive Directors. Reports on potential appointees are provided to the committee, which, after careful consideration, makes a recommendation to the Board.

In respect of the appointment of Javier Ferrán a focussed search was undertaken with professional search agency JCA Group (which has no other connection with the company). This search resulted in the Nomination Committee meeting on a number of separate occasions before making a recommendation to the Board that Mr Ferrán be appointed as the designated successor to the Chairman.

62 DIAGEO ANNUAL REPORT 2017 Corporate governance report

In respect of the appointment of Ursula Burns the recruitment process included the development of a candidate profile and the engagement of a professional search agency (JCA Group, which has no other connection with the company) specialising in the recruitment of high calibre Non-Executive Directors. Reports on potential appointees were provided to the committee, which, after careful consideration, made a recommendation to the Board. The Board approved her appointment.

Diversity

Diageo supports diversity within its Board of Directors, including gender diversity. Further information is given in the section of this Annual Report on sustainability & responsibility, our people.

Remuneration Committee

Role of the Remuneration Committee

The role of the Remuneration Committee and details of how the company applies the principles of the Code in respect of Directors' remuneration are set out in the directors' remuneration report.

The Chairman and the Chief Executive may, by invitation, attend Remuneration Committee meetings, except when their own remuneration is discussed. No Director is involved in determining his or her own remuneration.

Executive direction and control

Executive Committee

The Executive Committee, appointed and chaired by the Chief Executive, supports him in discharging his responsibility for implementing the strategy agreed by the Board and for managing the company and the group.

It consists of the individuals responsible for the key components of the business: North America, Europe, Africa, Latin America and Caribbean, Asia Pacific, International Supply Centre and Corporate.

The Executive Committee focuses its time and agenda to align with the Performance Ambition and how to achieve Diageo's financial and non-financial performance objectives. Performance metrics have been developed to measure progress. There is also focus on the company's reputation. In support, monthly performance delivery calls, involving the senior leadership group, focus on progress against the six performance drivers.

To support the market visits made by the presidents in the ordinary course of their business, a small group led by the Chief Executive makes regular market visits focused on the execution of strategy and designed to assist in continuing the development of strategy and in the delivery of performance against the Performance Ambition.

Committees appointed by the Chief Executive and intended to have an ongoing remit, including the Audit & Risk Committee, Finance Committee and Filings Assurance Committee are shown (with their remits) at www.diageo.com/en-row/ourbusiness/aboutus/corporategovernance.

Additional information

Internal control and risk management

An ongoing process has been established for identifying, evaluating and managing risks faced by the group. This process, which complies with the requirements of the Code, has been in place for the full financial year and up to the date the financial statements were approved and accords with the guidance issued by the FRC in September 2014, Guidance on Risk management, Internal Control and related Financial and Business Reporting. The Board confirms that, through the activities of the Audit Committee described below, a robust assessment of the principal risks facing the company, including those that would threaten its business model, future performance, solvency or liquidity has been carried out. These risks and mitigations are set out above in the section of this Annual Report dealing with principal risks.

The Board acknowledges that it is responsible for the company's systems of internal control and risk management and for reviewing their effectiveness. The Board confirms that, through the activities of the Audit Committee described below, it has reviewed the effectiveness of the company's systems of internal control and risk management.

During the year, in line with the Code, the Board considered the nature and extent of the risks it was willing to take to achieve its strategic goals and reviewed the existing internal statement of risk appetite (which was considered and recommended to the Board by both the Audit & Risk Committee and the Audit Committee). In accordance with the Code, the Board has also considered the company's longer term viability, based on a robust assessment of its principal risks. This was done through the work of the Audit Committee which recommended the Viability Statement (as set out above) to the Board.

The company has in place internal control and risk management systems in relation to the company's financial reporting process and the group's process for preparation of consolidated accounts. Further, a review of the consolidated financial statements is completed by management to ensure that the financial position and results of the group are appropriately reflected therein.

Compliance and ethics programme

Diageo is committed to conducting its business responsibly and in accordance with all laws and regulations to which its business activities are subject. We hold ourselves to the principles in our Code of Business Conduct, which is embedded through a comprehensive training and education programme for all employees.

Our Code of Business Conduct and other Diageo global policies are available at www.diageo.com/en-row/ourbusiness/aboutus/corporategovernance.

In accordance with the requirements of SOX (and related SEC rules), Diageo has adopted a code of ethics covering its Chief Executive, Chief Financial Officer, presidents and other identifiable persons in the group, including those performing senior accounting and controller functions. No amendments to, or waivers in respect of, the code of ethics were made during the year.

Corporate governance report DIAGEO ANNUAL REPORT 2017 63

The full text of the code of ethics is available at www.diageo.com/en-row/ourbusiness/aboutus/corporategovernance.

Both the Audit & Risk Committee and the Audit Committee regularly review the strategy and operation of the compliance and ethics programme through the year.

Further information is given in the section of this Annual Report on sustainability & responsibility, governance and ethics.

Relations with shareholders

The Board's primary contact with institutional shareholders is through the Chief Executive and Chief Financial Officer. The Chief Executive and Chief Financial Officer are supported by the investor relations department, who are in regular contact with institutional shareholders and sell-side analysts. A monthly investor relations report, including coverage of the company by sell-side analysts, is circulated to the Board.

The Board also ensures that all Directors develop an understanding of the views of major institutional shareholders through an independent survey of shareholder opinion. In addition, major shareholders are invited to raise any company matters of interest to them at meetings with the chairman of the Board and the chairman of the Remuneration Committee. Reports on any meetings are made to the Board.

Private shareholders are invited to write to the Chairman or any other Director and express their views on any issues of concern at any time and the AGM provides an opportunity for private shareholders to put their questions in person.

Political donations

The group has not given any money for political purposes in the United Kingdom and made no donations to EU political organisations and incurred no EU political expenditure during the year.

The group made contributions to non-EU political parties totalling £0.4 million during the year (2016 – £0.4 million). These contributions were made exclusively to federal and state candidates and committees in North America (consistent with applicable laws), where it is common practice to make political contributions. No particular political persuasion was supported and contributions were made with the aim of promoting a better understanding of the group and its views on commercial matters, as well as a generally improved business environment.

Going concern

The Directors confirm that, after making appropriate enquiries, they have reasonable expectation that the group has adequate resources to continue in operational existence. Accordingly, they continue to adopt the going concern basis in preparing the financial statements. Further information on going concern is given in this Annual Report under note 1 Accounting information and policies – going concern. Although not assessed over the same period as the going concern, the viability of the group has been assessed above.

Management's report on internal control over financial reporting

Management, under the supervision of the Chief Executive and Chief Financial Officer, is responsible for establishing and maintaining adequate control over the group's financial reporting.

Management has assessed the effectiveness of Diageo's internal control over financial reporting (as defined in Rules 13(a)-13(f) and 15(d)-15(f) under the US Securities Exchange Act of 1934) based on the framework in 'Internal Control – Integrated Framework', issued by the Committee of Sponsoring Organisations of the Treadway Commission (COSO) in 2013. Based on this assessment, management concluded that, as at 30 June 2017, internal control over financial reporting was effective.

During the period covered by this report, there were no changes in internal control over financial reporting that have materially affected or are reasonably likely to materially affect the effectiveness of internal control over financial reporting.

PricewaterhouseCoopers LLP (PwC), an independent registered public accounting firm, who also audit the group's consolidated financial statements, has audited the effectiveness of the group's internal control over financial reporting, and has issued an unqualified report thereon, which is included in PwC's integrated audit report below and which will be included in the company's Form 20-F to be filed with the SEC.

Directors' responsibilities in respect of the Annual Report and financial statements

The Directors are responsible for preparing the Annual Report, the information filed with the SEC on Form 20-F and the group and parent company financial statements in accordance with applicable law and regulations.

Responsibility statement

Each of the Directors, whose names are set out in the Board of Directors and Executive Committee section of this Annual Report, confirms that to the best of his or her knowledge:

- the Annual Report and Accounts for the year ended 30 June 2017, taken as a whole, is fair, balanced and understandable, and provides the information necessary for shareholders to assess the group's position and performance, business model and strategy;
- the consolidated financial statements contained in the Annual Report and Accounts for the year ended 30 June 2017, which have been prepared in accordance with IFRS as issued by the IASB and as adopted for use in the EU, give a true and fair view of the assets, liabilities, financial position and profit of the group; and
- the management report represented by the Directors' Report contained in the Annual Report and Accounts for the year ended 30 June 2017 includes a fair review of the development and performance of the business and the position of the group, together with a description of the principal risks and uncertainties that the group faces.

The responsibility statement was approved by the Board of Directors on 26 July 2017.

64 DIAGEO ANNUAL REPORT 2017 Corporate governance report

Directors' attendance record at the AGM, scheduled Board meetings and Board committee meetings, for the year ended 30 June 2017 was as set out in the table below. For Board and Board committee meetings, attendance is expressed as the number of meetings attended out of the number that each Director was eligible to attend.

	Annual General Meeting 2016	Board (maximum 6) ^(iv)	Audit Committee (maximum 4)	Nomination Committee (maximum 5) ^(iv)	Remuneration Committee (maximum 5) ^(iv)
Dr Franz B Humer	✓	4/4	2/2 ⁽ⁱ⁾	3/3	2/2(i)
Javier Ferrán	✓	6/6	4/4 ⁽ⁱ⁾	5/5	5/5 ⁽ⁱ⁾
Ivan Menezes	✓	6/6	2/2 ⁽ⁱⁱ⁾	3/3(i)	5/5 ⁽ⁱ⁾
Kathryn Mikells	✓	6/6	4/4 ⁽ⁱ⁾	1/1 ⁽ⁱⁱ⁾	n/a
Lord Davies	✓	5/6	3/4	4/5	4/5
Peggy Bruzelius	✓	6/6	4/4	5/5	4/5
Betsy Holden	✓	6/6	4/4	5/5	5/5
Ho KwonPing	✓	6/6	4/4	5/5	5/5
Nicola Mendelsohn ⁽ⁱⁱⁱ⁾	✓	5/6	4/4	4/5	4/5
Philip Scott	✓	6/6	4/4	5/5	5/5
Alan Stewart	✓	6/6	4/4	4/5	5/5
Emma Walmsley	✓	2/2	1/1	2/2	1/1

⁽i) Attended by invitation. Javier Ferrán attended by invitation after his appointment as Chairman.

⁽ii) Attended by invitation, for part only.

⁽iii) Nicola Mendelsohn attended the Annual General Meeting by telephone.

⁽iv) Where Non-Executive Directors were unable to attend a meeting they gave their views to the chairman of the respective meetings ahead of the meetings being held. A Sub-Committee meeting of the Audit Committee was also held involving Mr Stewart and Mr Scott.

Report of the Audit Committee DIAGEO ANNUAL REPORT 2017 65

Letter from the Chairman of the Audit Committee

Dear Shareholder

On behalf of the Audit Committee, I am pleased to present its report for the year ended 30 June 2017.

I succeeded Philip Scott as Chairman of the Committee on 1 January 2017. Philip chaired the Committee for some nine years and I would like to take this opportunity to thank him and to pay tribute to his leadership of the Committee during his outstanding tenure.

The purpose of this report is to describe how the Committee has carried out its responsibilities during the year.

In overview, the role of the Audit Committee is to monitor and review: the integrity of the company's financial statements; internal control and risk management; audit and risk programmes; business conduct and ethics; "whistleblowing"; and the appointment of the external auditor.

The work of the Committee during the year gave attention to all elements of its remit. The Committee gave additional focus to the risk programme, beginning a series of review and training sessions covering each of its principal risks (as set out above in the Annual Report). It is the intention to continue this work, to cover each principal risk on a regular basis.

In discharging its duties, the Audit Committee seeks to balance independent oversight of the matters within its remit with providing support and guidance to management. I am confident that the Committee, supported by members of senior management and the external auditors, has carried out its duties in the year under review effectively and to a high standard.

Alan JH Stewart

Chairman of the Audit Committee

66 DIAGEO ANNUAL REPORT 2017 Report of the Audit Committee

Report of the Audit Committee

Role of the Audit Committee

The formal role of the Audit Committee is set out in its terms of reference, which are available at www.diageo.com/en-row/ourbusiness/aboutus/corporategovernance. Key elements of the role of the committee and work carried out during the year are set out as follows.

Financial statements

During the year, the Audit Committee met four times (and a sub-committee met once) and reviewed the annual reports and associated preliminary year end results announcement, focusing on key areas of judgement and complexity, critical accounting policies, provisioning and any changes required in these areas or policies. In addition, the Audit Committee reviewed the interim results announcement, which included the interim financial statements.

The company has in place internal control and risk management systems in relation to the company's financial reporting process and the group's process for preparation of consolidated accounts. A review of the consolidated financial statements is completed by management (through the work of its filings assurance committee (FAC)) to ensure that the financial position and results of the group are appropriately reflected therein. The Audit Committee reviewed the work of the FAC and a report on the conclusions of the FAC process was provided to the Audit Committee by the Chief Financial Officer.

Significant issues and judgements that were considered in respect of the 2017 financial statements were as follows. These include the matters relating to risks disclosed in the UK external auditor's report.

- Disclosure on the quality of the earnings and one off items included in cash flow. The committee agreed that sufficient disclosure was made in the financial statements.
- The committee determined that exceptional items are appropriately classified considering their size and nature, and sufficient disclosure is provided in the financial statements (see note 4)
- Review of carrying value of assets in particular intangible assets.
 The committee agreed that the fair value of the company's assets was in excess of their carrying value (see notes 6 and 10).
- Exchange rate used to translate operations in Venezuela. The committee determined an appropriate rate used for the year ended 30 June 2017 for consolidation purposes, that represents the best estimation of the rate at which capital and dividend repatriations are expected to be realised (see note 1).
- Disclosure on taxation. The committee agreed that the separate presentation of the tax risk appropriately addresses the significant change in the international tax environment and sufficient and transparent disclosures are provided for the ongoing tax discussions (see page 21 and note 7).
- Review of legal cases. The committee agreed that adequate provision has been made for all material litigation and disputes, based on the currently most likely outcomes, including the litigation summarised in note 18.

- Assumptions used in respect of post employment plans. Having considered advice from external actuaries and assumptions used by companies with comparator plans, the committee agreed that the assumptions used to calculate the income statement and balance sheet assets and liabilities for post employment plans were appropriate (see note 13).
- Viability statement. The committee noted that severe but plausible risk scenarios had been identified; a robust risk assessment had been carried out; and the group's viability and going concern consideration proved with stress testing. Taking into account the company's balance sheet position, the committee expected the group to be able to meet its liabilities as they fell due over the three-year period ending 30 June 2020. The risk that the group would become insolvent during this timeframe was considered remote. The Committee recommended to the Board that the Viability statement above be approved.

As part of its review of the Annual Report, the committee considered whether the report is 'fair, balanced and understandable' (noting the Code's reference to 'position' as well as 'performance, business model and strategy'). On the basis of this work, the Audit Committee recommended to the Board that it could make the required statement that the Annual Report is 'fair, balanced and understandable'.

Internal control and risk management; audit and risk programme; business conduct and ethics (including 'whistleblowing')

At each of its meetings, the Audit Committee reviewed detailed reports from the heads of the Global Risk & Compliance (GRC) and Global Audit & Risk (GAR) teams (including coverage of the areas mentioned in the title of this section) and had sight of the minutes of meetings of management's Audit & Risk Committee. The work and reporting to the Committee of both GRC and GAR during the year focused on recent acquisitions, cyber security and change in the organisation. The Committee in turn were thus able to keep under review the operation of the controls and compliance framework in these areas. The Committee also received regular updates from the group general counsel on significant litigation and from the head of tax on the group's tax profile and key issues.

The GRC reporting included a consideration of key risks and related mitigations, including those set out in the section of this Annual Report dealing with principal risks. Based on this activity during the year, the Audit Committee made a recommendation to the Board covering the nature and extent of the risks it was willing to take to achieve its strategic goals and its internal statement of risk appetite (this was considered also by the Audit & Risk Committee). The Board agreed this recommendation.

Through the activities of the Audit Committee described in this report and its related recommendations to the Board, the Board confirms that it has reviewed the effectiveness of the company's systems of internal control and risk management and that there were no material failings identified and no significant failings identified which require disclosure in this Annual Report.

Following a tender process carried out during the year ended 30 June 2015, PwC were appointed as external auditors with effect from the year ended 30 June 2016.

During the year, the Audit Committee reviewed the external audit strategy and the findings of the external auditor from its review of the interim results and its audit of the consolidated financial statements.

The Audit Committee reviews annually the appointment of the auditor (taking into account the auditor's effectiveness and independence and all appropriate guidelines) and makes a recommendation to the Board accordingly. Any decision to open the external audit to tender is taken on the recommendation of the Audit Committee. There are no contractual obligations that restrict the company's current choice of external auditor.

The company has complied with the provisions of The Statutory Audit Services for Large Companies Market Investigation (Mandatory Use of Competitive Tender Processes and Audit Committee Responsibilities) Order 2014 ("CMA Order") for the financial year ended 30 June 2017.

The Audit Committee assesses the ongoing effectiveness and quality of the external auditor and audit process on the basis of meetings and a questionnaire-based internal review with the finance team and other senior executives.

The group has a policy on auditor independence and on the use of the external auditor for non-audit services, which is reviewed annually, most recently in July 2017. The review took into consideration the new regulations on non-audit services. Under this policy, the provision of any non-audit service must be approved by the Audit Committee, unless the proposed service is both expected to cost less than £250,000 and also falls within one of a number of service categories which the Audit Committee has pre-approved. Fees paid to the auditor for audit, audit related and other services are analysed in the notes to the consolidated financial statements. The nature and level of all services provided by the external auditor is a factor taken into account by the Audit Committee when it reviews annually the independence of the external auditor.

'Financial expert' and other attendees

For the purposes of the Code and the relevant rule under SOX, section 407, the Board has determined that Alan Stewart is independent and may be regarded as an Audit Committee financial expert.

The Chairman, the Chief Financial Officer, the group general counsel, the group financial controller, the head of GAR, the GRC director, the group chief accountant and the external auditor regularly attend meetings of the committee.

The Audit Committee met privately with the external auditor and with the head of global audit and risk as appropriate.

Training and deep dives

During the year, the Audit Committee had risk reviews and training sessions, presented by senior executives, on Scotch whisky inventory management and political violence and terrorism. In addition members of the Committee had (at a Board meeting) a session on crisis management.

68 DIAGEO ANNUAL REPORT 2017 Directors' remuneration report

Directors' remuneration report

Annual statement by the Chairman of the Remuneration Committee

Dear Shareholder

As Chairman of the Remuneration Committee, I am pleased to present the Directors' remuneration report for the year ended 30 June 2017. This report complies with the UK Directors' Remuneration Reporting Regulations 2013 and contains:

- The new directors' remuneration policy, which will be put forward for shareholder approval at the AGM on 20 September 2017; and
- The Annual report on remuneration, describing how the remuneration policy that was approved by shareholders at the AGM in September 2014 has been put into practice during the year ended 30 June 2017.

Diageo's remuneration principles

The principles underpinning executive remuneration remain fundamentally unchanged, with sustainable performance and long-term value creation for shareholders at the heart of our remuneration policies and practices:

- **Delivery of business strategy:** Short- and long-term incentive plans for Executive Directors and senior managers reward the achievement of Diageo's business strategy and performance goals.
- Sustainable, long-term performance: The focus is on the delivery of performance in a consistent and responsible way which also creates long-term value for our shareholders. Alignment between the interests of Executive Directors and shareholders remains a key principle, with Executive Directors required to acquire and hold Diageo shares over the long term.
- **Performance-related compensation**: Reward components offer a balanced mix of short- and long-term incentives conditional upon achieving stretching performance targets. Performance measures such as organic net sales, profit growth, cash efficiency and relative total shareholder return (TSR) are key drivers of growth for the business that are aligned with the creation of shareholder value.
- Competitive total remuneration: Reward levels are framed in the context of total remuneration packages paid by relevant global comparators. In competition with similar global companies, the ability to recruit and retain the best talent from all over the world is critical to Diageo's continued business success.
- **Simplicity and transparency:** The Committee seeks to embed simplicity and transparency in the design and delivery of executive reward programmes. Performance targets clearly align with the company's short- and long-term goals.

Remuneration in 2017 at a glance

Base salary 2% increases for both the Chief Executive and the Chief Financial Officer in October 2017 (versus

budgeted 2.5% in the United Kingdom and 3% in the United States for the wider workforce)

Allowances and benefits Unchanged from last year

Retirement benefits Chief Executive's pension contribution reduced from 40% to 30% of salary from 1 July 2016

Annual incentive Pay-out above target, delivering 68.0% and 69.7% of maximum opportunity for the Chief Executive

and Chief Financial Officer respectively

Long-term incentives Nil vesting of performance shares and share options

As a result of the long-term incentive performance conditions not being achieved, total variable pay to the Chief Executive and Chief Financial Officer in respect of the year ended 30 June 2017 is 35% and 50% lower respectively than in the year ended 30 June 2016.

Over the period 1 July 2014 to 30 June 2017 (the performance period for long-term incentive awards that vest in September 2017), Diageo's share price grew by 19%, from 1902.5 pence to 2268.5 pence, and the company paid a total dividend of 171.3 pence per share. Dividend distribution to shareholders in the year ended 30 June 2017 was increased by 5% compared to the previous year.

Looking ahead

Following a comprehensive review of the effectiveness of the directors' remuneration policy in the context of the external viewpoints of the investor community, the Committee concluded that the policy remains in line with business strategy and well-aligned to shareholder interests. As a result, there have been no material changes to the remuneration policy in terms of the design or quantum of executive remuneration. The key changes to the remuneration policy are as follows:

- Reduction of maximum company pension contribution from 30% to 20% of salary for new hires: Bringing executive pension arrangements more in line with the pension arrangements for other employees in the United Kingdom and United States, as well as enabling consistency in approach for the rest of the Executive Committee.
- Significant increase to the Chief Executive's shareholding requirement from 300% to 500% of salary, and for the Chief Financial Officer from 250% to 400% of salary: Positioning the shareholding requirement at or above the face value of their long-term incentive award opportunity after tax.
- Restriction on selling shares of 50% of the executive's vested long-term incentive awards (after the sale of shares to cover tax), until the shareholding requirement is met: To support executives meeting their shareholding requirements within five years of appointment.

Throughout the remuneration policy review, the company has proactively engaged with its largest shareholders to understand their views on the policy proposals, as well as continuing an open dialogue on the ongoing appropriateness of executive short- and long-term incentive plan design, the level of stretch in performance measures as part of the target-setting process, and ensuring that remuneration arrangements continue to attract and retain the highest quality global talent.

Whilst arrangements that defer part of the annual bonus into shares are common practice in the FTSE 100, the Committee is satisfied that the company's current annual bonus structure (payable entirely in cash) remains appropriate, as the increased shareholding requirement, the level of stretch in the long-term incentive plan, and the post-vesting holding period in concert provide appropriate alignment of executives with the interests of shareholders in fostering sustainable share price growth over the long term. There are also robust clawback and malus provisions under both the annual and long-term incentive plans, which apply to all members of the Executive Committee.

The Committee remains confident that the mix of performance shares and share options is an appropriate long-term incentive for the leaders of the business, and the share options element provides an additional stretch in that the share price has to grow materially in addition to the performance condition being achieved in order for it to provide value for executives. This strengthens the alignment between executives and shareholders in the commitment to fostering sustainable share price growth. Share option plans remain majority practice within Diageo's international peer group, against which the company needs to remain competitive in order to attract and retain the highest calibre of talent.

The directors' remuneration policy will be put forward for your consideration and approval by binding vote, and the annual remuneration report by advisory vote at the AGM on 20 September 2017.

We were very pleased to receive a strong vote in favour of our remuneration report last year. I highly value the direct engagement and feedback from our shareholders and their representative bodies on Diageo's remuneration policy and look forward to welcoming you and receiving your support again at the AGM this year.

Lord Davies of Abersoch

Senior independent Non-Executive Director and Chairman of the Remuneration Committee

E. Mervyn Javies

70 DIAGEO ANNUAL REPORT 2017 Directors' remuneration report

Directors' remuneration policy

This section of the report sets out the policy for Executive Directors' remuneration. The proposed policy is broadly consistent with the policy approved in 2014, save for the changes highlighted in the Remuneration Committee Chairman's statement. The policy will be put to shareholders for approval in a binding vote at the AGM in 2017, in accordance with section 439A of the Companies Act 2006, and, if approved, will formally come into effect from 20 September 2017, the date of the AGM.

Remuneration policy framework

The remuneration structures and performance measures used in executive incentive plans are designed to support Diageo's business strategy as follows:

 Focused on consistent growth drivers: As a public limited company, Diageo has a fiduciary responsibility to maximise long-term value for shareholders. Thus, variable elements of remuneration are dependent upon the achievement of performance measures that are identified as key consistent and responsible growth drivers for the business and that are aligned with the creation of shareholder value.

- Variable with performance: A significant proportion of total remuneration for the Executive Directors is linked to business and individual performance so that remuneration will increase or decrease in line with performance.
- **Share ownership:** Full participation in incentives is conditional upon building up a significant personal shareholding in Diageo to ensure the company's leaders think and act like owners.
- Cost effectiveness: Fixed elements of remuneration are determined by reference to the median of the market, individual experience and performance, and other relevant factors to ensure competitiveness while controlling fixed costs to maximise efficiency.

Future policy table

Set out below is the remuneration policy for Executive Directors which, if approved by shareholders, will be applied from the date of the AGM on 20 September 2017.

Base salary

Purpose and link to strategy

Supports the attraction and retention of the best global talent with the capability to deliver Diageo's strategy and performance goals.

Operation

- Normally reviewed annually or following a change in responsibilities with any increases usually taking effect from 1 October.
- The Remuneration Committee considers the following parameters when reviewing base salary levels:
- Pay increases for other employees across the group.
- Economic conditions and governance trends.
- -The individual's performance, skills and responsibilities.
- Base salaries (and total remuneration) at companies of similar size and international scope to Diageo, with roles typically benchmarked against the FTSE 30 excluding financial services companies, or against similar comparator groups in other locations dependent on the Executive Director's home market.

Opportunity

Salary increases will be made in the context of the broader employee pay environment, and will normally be in line with those made to other employees in relevant markets in which Diageo operates, typically the United Kingdom and the United States, unless there is a change in role or responsibility or other exceptional circumstances.

Benefits

Purpose and link to strategy

Provides market competitive and cost effective benefits.

Operation

- The provision of benefits depends on the country of residence of the Executive Director and may include but is not limited to a company car or car allowance, the provision of a car and contracted car service or equivalent, product allowance, life insurance, accidental death & disability insurance, medical cover, financial counselling and tax advice.
- The Remuneration Committee has discretion to offer additional allowances, or benefits, to Executive Directors, if considered appropriate and reasonable. These may include relocation expenses, housing allowance and school fees where a Director is asked to relocate from his/her home location as part of their appointment.

Opportunity

The benefits package is set at a level which the Remuneration Committee considers:

- Provides an appropriate level of benefits depending on the role and individual circumstances;
- Is appropriate in the context of the benefits offered to the wider workforce in the relevant market, and
- Is in line with comparable roles in companies of a similar size and complexity in the relevant market.

Post-retirement provisions

Purpose and link to strategy

Provides cost-effective, competitive post-retirement benefits.

Operation

- Provision of market competitive pension arrangements or a cash alternative based on a percentage of base salary.
- Further detail on current pension provisions for Executive Directors is disclosed in the Annual report on remuneration.

Opportunity

- The maximum company pension contribution is 20% of base salary for any new external appointments to an Executive Director position.
- Current legacy company contributions for Ivan Menezes and Kathryn Mikells in the year ended 30 June 2017 were 30% and 20% of base salary respectively. At his request, Ivan Menezes' company contribution was reduced from 40% to 30% effective 1 July 2016.

Annual incentive plan (AIP)

Purpose and link to strategy

Incentivises year on year delivery of Diageo's annual financial and strategic targets. Provides focus on key financial metrics and the individual's contribution to the company's performance.

Operation

- Performance measures, weightings and targets are set annually by the Remuneration Committee. Appropriately stretching targets are set by reference to the annual operating plan and historical and projected performance for the company and its peer group.
- The level of award is determined with reference to Diageo's overall financial and strategic performance and individual performance and is paid out in cash after the end of the financial year.
- The Committee has discretion to adjust the level of payment if it is not deemed to reflect appropriately the individual's contribution or the overall business performance. Any discretionary adjustments will be detailed in the following year's Annual report on remuneration.
- The Committee has discretion to apply clawback to bonus, i.e. the company may seek to recover bonus paid in exceptional circumstances, such as gross misconduct or gross negligence during the performance period.
- Details of the AIP for 2017 are set out in the Annual report on remuneration on pages 77 and 78.

Opportunity

For threshold performance, up to 50% of salary may be earned, with up to 100% of salary earned for on target performance and a maximum of 200% of salary payable for outstanding performance.

Performance conditions

Annual incentive plan awards are based 70%-100% on financial measures which may include, but are not limited to, measures of revenue, profit and cash and 0%-30% on broader objectives based on strategic goals and/or individual contribution. Details of the measures and weightings applicable for the year ending 30 June 2018 are set out on page 78. Details of the targets will be

disclosed retrospectively in next year's Annual report on remuneration, when they are no longer deemed commercially sensitive by the Board.

Diageo long-term incentive plan (DLTIP)

Purpose and link to strategy

Provides focus on delivering superior long-term returns to shareholders.

Operation

- An annual grant of performance shares and/or market price share options which vest subject to a performance test and continued employment normally over a period of three years.
- Measures and stretching targets are reviewed annually by the Remuneration Committee for each new award. Details of the measures, weightings and targets applicable for the financial year under review are provided in the Annual report on remuneration.
- Following vesting there is a further retention period of two years. Executive Directors are able to exercise an option or sell sufficient shares to cover any tax liability when an award vests, provided they retain the net shares arising for the two-year retention period.
- Notional dividends accrue on performance share awards to the extent that the performance conditions have been met, delivered as shares or cash at the discretion of the Remuneration Committee at the end of the vesting period.
- The Committee has discretion to reduce the number of shares which vest (subject to HMRC rules regarding approved share options), for example in the event of a material performance failure, or a material restatement of the financial statements.
 There is an extensive malus clause for awards made from September 2014. The Committee has discretion to decide that:
- the number of shares subject to the award will be reduced;- the award will lapse;
- retention shares (i.e. vested shares subject to the additional two-year retention period) will be forfeited;
- vesting of the award or the end of any retention period will be delayed (e.g. until an investigation is completed);
- additional conditions will be imposed on the vesting of the award or the end of the retention period; and/or
- any award, bonus or other benefit which might have been granted or paid to the participant in any later year will be reduced or not awarded.

Malus and clawback provisions will apply up to delivery of shares at the end of the retention period (as opposed to the vesting date). The company also has the standard discretion to take account of unforeseen events such as a variation to share capital.

Under the DLTIP plan rules, long-term incentive awards, when aggregated with awards under all of the company's other share plans, will not exceed 10% of the company's issued share capital (adjusted for share issuance and cancellation) in any rolling 10-year period. In addition, awards under executive schemes will not exceed 5% of the company's issued share capital in any rolling 10-year period.

• Further details of the DLTIP are set out in the Annual report on remuneration on pages 78-80.

Opportunity

- The maximum annual grants for the Chief Executive and Chief Financial Officer are 500% and 480% of salary in performance share equivalents respectively (where a market price option is valued at one-third of a performance share). Under the DLTIP no more than 375% of salary will be awarded in face value terms in options to any Executive Director in any year.
- Threshold vesting level of 20% of maximum with straight line vesting up to 100% at maximum for attaining financial metrics and a ranking profile for relative total shareholder return.

Performance conditions

- The vesting of awards is linked to a range of measures which may include, but are not limited to:
- a growth measure (e.g. net sales, profit growth);
- a measure of efficiency (e.g. operating margin, cumulative free cash flow, return on invested capital (ROIC)); and
- a measure of Diageo's relative performance in relation to its peers (e.g. relative total shareholder return).

Measures that apply to performance shares and market price options may differ, as is the case for current awards. Weightings of these measures may vary year-on-year. Details of the measures, including targets for the awards to be made in September 2017 are set out on page 80.

 The Remuneration Committee has discretion to amend the performance conditions in exceptional circumstances if it considers it appropriate to do so, e.g. in cases of accounting policy changes, merger and acquisition activities and disposals. Any such amendments would be fully disclosed and explained in the following year's Annual report on remuneration.

All-employee share plans

Purpose and link to strategy

To encourage broader employee share ownership through locally approved plans.

Operation

- The company operates tax-efficient all-employee share savings plans in various jurisdictions.
- Executive Directors' eligibility may depend on their country of residence, tax status and employment company.

Opportunity

Limits for all-employee share plans are set by the tax authorities. The company may choose to set its own lower limits.

Performance conditions

UK Freeshares: based on Diageo plc financial measures which may include, but are not limited to, measures of revenue, profit and cash.

Shareholding requirement

Purpose and link to strategy

Ensures alignment between the interests of Executive Directors and shareholders.

Operation

- The minimum shareholding requirement is 500% of base salary for the Chief Executive and 400% of base salary for any other Executive Directors.
- Executive Directors are expected to build up their shareholding within five years of their appointment to the Board.
- Executive Directors will be restricted from selling more than 50% of shares which vest under the long-term incentive plan (excluding the sale of shares to cover tax on vesting and other exceptional circumstances to be specifically approved by the Chief Executive and/or Chairman), until the shareholding requirement is met.

Chairman of the board and non-executive directors

Purpose and link to strategy

Supports the attraction, motivation and retention of world-class talent and reflects the value of the individual, their skills and experience, and performance.

Operation

- Fees for the Chairman and Non-Executive Directors are normally reviewed every two years.
- A proportion of the Chairman's annual fee is used for the monthly purchase of Diageo ordinary shares, which have to be retained until the Chairman retires from the company or ceases to be a Director.
- Fees are reviewed in the light of market practice in the FTSE 30, excluding financial services companies, and anticipated workload, tasks and potential liabilities.
- The Chairman and Non-Executive Directors do not participate in any of the company's incentive plans nor do they receive pension contributions or benefits. Their travel and accommodation expenses in connection with the attendance of Board meetings (and any tax thereon) are paid by the company.
- The Chairman and Non-Executive Directors are eligible to receive a product allowance or cash equivalent at the same level as the Executive Directors.

All Non-Executive Directors have letters of appointment. A summary of their terms and conditions of appointment is available at www.diageo.com/en/our-business/corporate-governance/compliance. The Chairman of the Board, Javier Ferrán, was appointed on 1 January 2017, under a letter of appointment for an initial three-year term, terminable on six months' notice by either party or, if terminated by the company, by payment of six months' fees in lieu of notice.

Opportunity

- Fees for Non-Executive Directors are within the limits set by the shareholders from time to time, with an aggregate limit of £1,200,000, excluding the Chairman's fees.
- Current fee levels are disclosed in the Annual report on remuneration on page 85.

NOTES TO THE POLICY TABLE

Performance measures and targets

Further details of AIP performance measures and DLTIP performance measures and targets that will apply for awards made in September 2017, and how they are aligned with company strategy and the creation of shareholder value, are set out in the Annual report on remuneration, on pages 78 and 80.

Performance targets are set to be stretching yet achievable, and take into account the company's strategic priorities and business environment. The Committee sets targets based on a range of reference points including the corporate strategy and broker forecasts for both Diageo and its peers.

Differences in remuneration policy for other employees

The remuneration approach for Executive Directors is consistent with the reward package for members of the Executive Committee and the senior management population.

Generally speaking, a much higher proportion of total remuneration for the Executive Directors is linked to business performance, compared to the rest of the employee population, so that remuneration will increase or decrease in line with business performance and to align the interests of Executive Directors and shareholders. The structure of the reward package for the wider employee population is based on the principle that it should be sufficient to attract and retain the best talent and be competitive within our broader industry, remunerating employees for their contribution linked to our holistic performance whilst mindful not to overpay. It is driven by local market practice as well as level of seniority and accountability, reflecting the global nature of Diageo's business.

Illustrations of application of the remuneration policy

The graphs below illustrate scenarios for the projected total remuneration of Executive Directors at three different levels of performance: minimum, on-target and maximum. Note that the projected values exclude the impact of any share price movements. These charts reflect projected remuneration for the financial year ending 30 June 2018.



Basis of calculation and assumptions:

The 'Minimum' scenario shows fixed remuneration only, i.e. base salary for the year ending 30 June 2018, total value of contractually agreed benefits for 2018, and the pension benefits to be accrued over the year ending 30 June 2018. These are the only elements of the Executive Directors' remuneration packages which are not subject to performance conditions.

The 'On-target' scenario shows fixed remuneration as above, plus a target pay-out of 50% of the maximum annual bonus and threshold performance vesting for long-term incentive awards of 20% of maximum award.

The 'Maximum' scenario reflects fixed remuneration, plus full pay-out of annual and long-term incentives.

Approach to recruitment remuneration

The Remuneration Committee's overarching principle for recruitment remuneration is to pay no more than is necessary to attract an Executive Director of the calibre required to shape and deliver Diageo's business strategy in recognition that Diageo competes for talent in a global marketplace. The Committee will seek to align the remuneration package with Diageo's remuneration policy as laid out above, but retains the discretion to offer a remuneration package which is necessary to meet the individual circumstances of the recruited Executive Director and to enable the hiring of an individual with the necessary skills and expertise. However, except as described below, variable pay will follow the policy.

Diageo is a global organisation operating in more than 180 countries around the world. The ability, therefore, to recruit and retain the best talent from all over the world is critical to the future success of the business. People diversity in all its forms is a core element of Diageo's global talent strategy and, managed effectively, is a key driver that will deliver Diageo's performance ambition.

On appointment of an external Executive Director, the Committee may decide to compensate for variable remuneration elements the Director forfeits when leaving their current employer. In doing so, the Committee will ensure that any such compensation would have a fair value no higher than that of the awards forfeited, and would generally be determined on a comparable basis taking into account factors including the form in which the awards were granted, performance conditions attached, the probability of the awards vesting (e.g. past, current and likely future performance) as well as the vesting schedules. Depending on individual circumstances at the time, the Committee has the discretion to determine the type of award (i.e. cash, shares or options, holding period and whether or not performance conditions would apply).

Any such award would be fully disclosed and explained in the following year's Annual report on remuneration. When exercising its discretion in establishing the reward package for a new Executive Director, the Committee will carefully consider the balance between the need to secure an individual in the best interests of the company against the concerns of investors about the quantum of remuneration and, if considered appropriate at the time, will consult with the company's biggest shareholders. The Remuneration Committee will provide timely disclosure of the reward package of any new Executive Director.

In the event that an internal candidate is promoted to the Board, legacy terms and conditions would normally be honoured, including pension entitlements and any outstanding incentive awards.

Service contracts and policy on payment for loss of office (including takeover provisions)

Executive Directors have rolling service contracts, details of which are set out below. These are available for inspection at the company's registered office.

Executive Director	Date of service contract
Ivan Menezes	7 May 2013
Kathryn Mikells	1 October 2015
Notice period	The contracts provide for a period of six months' notice by the Executive Director or 12 months' notice by the company. A payment may be made in lieu of notice equivalent to 12 months' base salary and the cost to the company of providing contractual benefits (excluding incentive plans). The service contracts also provide for the payment of outstanding pay and bonus, if Executive Directors are terminated following a takeover, or other change of control of Diageo plc. If, on the termination date, the Executive Director has exceeded his/her accrued holiday entitlement, the value of such excess may be deducted by the company from any sums due to him/her, except to the extent that such deduction would subject the Executive Director to additional tax under Section 409A of the Code (in the case of Ivan Menezes). If the Executive Director on the termination date has accrued but untaken holiday entitlement, the company will, at its discretion, either require the Executive Director to take such unused holiday during any notice period or make a payment to him/her in lieu of it, provided always that if the employment is terminated for cause then the Executive Director will not be entitled to any such payment. For these purposes, salary in respect of one day of holiday entitlement will be calculated as 1/261 of salary.
Mitigation	The Remuneration Committee may exercise its discretion to require a proportion of the termination payment to be paid in instalments and, upon the Executive Director commencing new employment, to be subject to mitigation except where termination is within 12 months of a takeover, or within such 12 months the Executive Director leaves due to a material diminution in status.
Annual incentive plan (AIP)	Where the Executive Director leaves for reasons including retirement, death in service, disability, ill-health, injury, redundancy, transfer out of the group and other circumstances at the Remuneration Committee's discretion ("Good Leaver Reasons") during the financial year, they are usually entitled to an incentive payment pro-rated for the period of service during the performance period, which is typically payable at the usual payment date. Where the Executive Director leaves for any other reason, no payment will be made. The amount is subject to performance conditions being met and at the discretion of the Committee. The Committee has discretion to determine an earlier payment date, for example on death in service.
Diageo 2014 long- term incentive plan (DLTIP)	When an Executive Director leaves for any reason other than Good Leaver Reasons, all unvested awards generally lapse immediately. In cases where Good Leaver Reasons apply, awards vest on the original vesting date unless the Remuneration Committee decides otherwise (for example in the case of death in service). The retention period for vested awards continues for all leavers other than in cases of disability, ill health or death in service, unless the Remuneration Committee decides otherwise. The proportion of the award released depends on the extent to which the performance condition is met. The number of shares is reduced on a pro-rata basis reflecting the length of time the Executive Director was employed by the company during the performance period, unless the Committee decides otherwise (for example in the case of death in service). On a takeover or other corporate event, awards vest subject to the extent to which the performance conditions are met and, unless the Committee decides otherwise, the awards are time pro-rated. Otherwise the Committee, in agreement with the new company, may decide that awards should be swapped for awards over shares in the new company; where awards are granted in the form of options then on vesting they are generally exercisable for 12 months (or six months for approved options). Awards may be adjusted on a variation of share capital, demerger or other similar event. The Remuneration Committee may amend the plans, except that any changes to the advantage of participants require shareholder approval, unless the change relates to the administration, or taxation of the plan or participants, or is needed to ensure that the plans operate effectively in another jurisdiction. Details of existing awards are set out in the Annual report on remuneration.
Repatriation	In cases where an Executive Director was recruited from outside the United Kingdom and has been relocated to the United Kingdom as part of their appointment, the company will pay reasonable costs for the repatriation of Good Leavers.

Non-Executive Directors' unexpired terms of appointment

All Non-Executive Directors are on three-year terms which are expected to be extended up to a total of nine years. The date of initial appointment to the Board and the point at which the current letter of appointment expires for Non-Executive Directors are shown in the table below.

Non-Executive Directors	Date of appointment to the Board	Current letter of appointment expires at AGM
Javier Ferrán	22 July 2016	September 2019
Lord Davies of Abersoch	1 September 2010	September 2019
Peggy B Bruzelius	24 April 2009	September 2018
Betsy D Holden	1 September 2009	September 2018
Ho KwonPing	1 October 2012	September 2018
Nicola S Mendelsohn	1 September 2014	September 2017
Philip G Scott	17 October 2007	September 2017
Alan JH Stewart	1 September 2014	September 2017

External appointments

Executive Directors may accept external appointments as Non-Executive Directors of other companies and retain any related fees paid to them, subject to the specific approval of the Board in each case.

Payments under previous policies

The Committee reserves the right to make any remuneration payments and payments for loss of office, notwithstanding that they are not in line with the policy set out above, where the terms of the payment were agreed (i) under a previous policy, in which case the provision of that policy shall continue to apply until such payments have been made; (ii) before the policy or the relevant legislation came into effect; or (iii) at a time when the relevant individual was not a director of the company and, in the opinion of the Committee, the payment was not in consideration for the individual becoming a director of the company. For these purposes, 'payments' include the satisfaction of awards of variable remuneration and, in relation to awards of shares, the terms of the payment which are agreed at the time the award is granted.

Consideration of employment conditions elsewhere in the company

When reviewing and determining pay for Executive Directors, the Committee takes into account the level and structure of remuneration as well as salary budgets for other employees in the group. More specifically, the Committee reviews annual salary increase budgets for the general employee population in the United Kingdom and United States as well as the remuneration structure and policy for the global senior management population.

Diageo employs 30,400 employees and operates in more than 180 countries around the world. Diageo runs annual employee surveys which give employees the opportunity to give feedback and express their views on a variety of topics, including remuneration. Any comments relating to Executive Directors' remuneration are fed back to the Remuneration Committee.

Consideration of shareholder views

The Committee values the continued dialogue with Diageo's shareholders and engages directly with them and their representative bodies at the earliest opportunity to take their views into account when setting and implementing the company's remuneration policies. This year, the company has engaged extensively with shareholders and their proxy advisers about the new directors' remuneration policy, as well as the base salary proposals for 2017, short- and long-term incentive plan design and target setting for long-term incentive awards to be made in 2017.

Annual report on remuneration

The following section provides details of how the company's 2014 remuneration policy was implemented during the year ended 30 June 2017, and how the Remuneration Committee intends to implement the proposed remuneration policy in the year ending 30 June 2018.

Single total figure of remuneration for Executive Directors (audited)

The table below details the Executive Directors' remuneration for the year ended 30 June 2017.

		Ivan Menezes ⁽ⁱ⁾					Kath	Kathryn Mikells ^{(i), (ii)}	
Fixed pay	2017 ′000	2017 ′000	2016 '000	2016 '000	2017 '000	2017 '000	2016 ′000	2016 '000	
Salary	£1,215	\$1,543	£1,027	\$1,520	£671	\$853	£419	\$620	
Benefits ⁽ⁱⁱ⁾	£92	\$117	£78	\$115	£198	\$251	£64	\$95	
Pension ⁽ⁱⁱⁱ⁾	£432	\$549	£486	\$719	£135	\$171	£83	\$123	
Total fixed pay	£1,739	\$2,209	£1,591	\$2,354	£1,004	\$1,275	£566	\$838	
Performance related pay									
Annual incentive	£1,660	\$2,109	£1,330	\$1,969	£1,120	\$1,422	£585	\$866	
Long-term incentives(iv)	-	-	£1,235	\$1,827	-	-	£1,660	\$2,457	
Other incentives ^(v)	-	-	-	-	£4	\$5	-	-	
Total remuneration for Executive Director appointment	£3,399	\$4,318	£4,156	\$6,150	£2,128	\$2,702	£2,811	\$4,161	
Other performance related pay									
(Granted prior to appointment as Exe	ecutive Director)								
Long-term incentives ^(vi)	_	-	£366	\$542	-	-	_		
TOTAL SINGLE FIGURE	£3,399	\$4,318	£4,522	\$6,692	£2,128	\$2,702	£2,811	\$4,161	

Notes

- (i) The amounts shown in sterling are converted using the cumulative weighted average exchange rate for the respective financial year. For the year ended 30 June 2017 the exchange rate was £1 = \$1.27 and for the year ended 30 June 2016 the exchange rate was £1 = \$1.48.
- (ii) Benefits is the gross value of all taxable benefits. For Ivan Menezes, these include medical insurance (£20k), company car allowance (£20k), contracted car service (£6k), financial counselling (£42k), product allowance, flexible benefits allowance and life and long-term disability cover. Kathryn Mikells' benefits include flexible benefits allowance (£18k), financial counselling (£14k), contracted car service, life cover and product allowance. 2017 remuneration includes one-off relocation costs in relation to her move from the United States to the United Kingdom, grossed up for tax (£162k).
- (iii) Pension benefits earned during the year represent the increase in the pension fund balances over the year in the Diageo North America Inc. pension plans over and above the increase due to inflation. As Ivan Menezes has been a deferred member of the Diageo Pension Scheme (DPS) in the United Kingdom since 31 January 2012, and receives standard statutory increases in deferment the United Kingdom pension amount that accrued over the two years in excess of inflation is nil. Kathryn Mikells became a director and started accruing benefits in the Supplemental Executive Retirement Plan (SERP) with effect from 9 November 2015. The pension input amount for the year ended 30 June 2016 only reflects the period from 9 November 2015 and Kathryn Mikells did not build up any pension benefits prior to that point.
- (iv) Long-term incentives represent the estimated gain delivered through share options and performance shares where performance conditions have been met in the respective financial year. For Ivan Menezes in 2017, performance shares and share options awarded under DLTIP in 2014 all lapsed due to the performance conditions not being met. Long-term incentives for 2016 have been adjusted to reflect the actual share price on the date of vesting on 5 September 2016. For further information on the PSP and SESOP performance conditions and vesting outcomes please refer to the 'LTIP awards vesting in the year ended 30 June 2017' section of the report. For Kathryn Mikells, 2016 long-term incentives represents the face value of 87,736 time-vesting replacement share awards (not subject to performance conditions) made on 9 November 2015 in recognition of share awards forfeited from her former employer, and granted in accordance with the remuneration policy on recruitment remuneration. The average closing share price of an ordinary share over the three dealing days prior to the date of grant was 1892.0 pence. There are no other long-term incentive awards vesting based on performance in the year ended 30 June 2017 to report for Kathryn Mikells.
- (v) Other incentives include the face value of awards made under all-employee share plans. Awards do not have performance conditions attached.
- (vi) Ivan Menezes retains interests in long-term incentive awards that we're granted to him in 2012, prior to joining the Board under 'below-Board' plans (Diageo Incentive Plan), details of which are shown on page 79. The part of the third tranche of the award based on performance for the year ended 30 June 2017 will lapse as the performance conditions have not been met. The part of the award based on continuing employment for the year ended 30 June 2017 is not required to be reported in the table above and amounts to 14,643 ADRs, which will vest on 8 March 2018. For 2016, the value of the second tranche of the award has been restated to account for the actual share price on the date of vesting (\$110.99 for ADRs).

Salary

Salary increases to be applied in the year ending 30 June 2018

As outlined in the 2016 Annual report on remuneration, base salaries for the Chief Executive and Chief Financial Officer were increased by 2%, effective from 1 October 2016.

In June 2017, the Remuneration Committee reviewed base salaries for senior management and agreed new salaries which will apply from 1 October 2017. In determining these salaries, the Remuneration Committee took into consideration a number of factors including general employee salary budgets and employment conditions, individual performance and experience, and salary positioning relative to internal and external peers. The overall budgeted salary increase for the salary review in October 2017 is 2.5% of base salary for employees in the United Kingdom and 3% in North America.

The Committee considered very carefully the total remuneration positioning of the Chief Executive and Chief Financial Officer, the salary budget for all employees in the United Kingdom and the expectations of shareholders with respect to continuing pay restraint. As a result, it was agreed that there would be a 2% salary increase for both the Chief Executive and the Chief Financial Officer, effective from 1 October 2017. The Chief Financial Officer, Kathryn Mikells, is a US national and her salary on appointment on 9 November 2015 (\$1,000,000) was converted

Governanc

into sterling (£650,000) based on the prevailing exchange rate at that point (£1 = \$1.54). As Kathryn continues to have living costs in the United States, her salary has been fixed in US dollars from 1 June 2017, rather than in sterling, with salary increases since appointment applied to her US dollar salary. Her salary for 2016 has been converted to US dollars using the same exchange rate as at her appointment.

		Ivan Menezes	Kathryn Mikells	
Salary at 1 October ('000)	2017	2016	2017	2016
Base salary	\$1,581	\$1,550	\$1,040	\$1,020
% increase (over previous year)	2%	2%	2%	2%

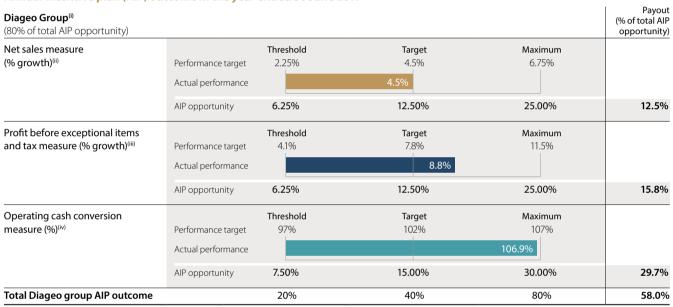
Annual incentive plan (AIP) (audited)

AIP payout for the year ended 30 June 2017

Performance against the group financial measures and the Individual Business Objectives (IBOs), as assessed by the Remuneration Committee, is described below.

The overall level of performance achieved resulted in an AIP award equating to 136.0% of base salary for Ivan Menezes and 139.4% of base salary for Kathryn Mikells. The actual awards received by the Executive Directors are shown in the 'single total figure of remuneration' table on page 76.

Annual incentive plan (AIP) outcome in the year ended 30 June 2017



- (i) Performance against the AIP measures is calculated using 2017 budgeted exchange rates in line with management reporting and excludes the impact of IAS 21 in respect of short term intercompany funding balances and IAS 39 in respect of market value movements as recognised in net finance charges and any exceptional items.
- (ii) For AIP purposes, the net sales measure is calculated after adjustments for acquisitions and disposals.
- (iii) For AIP purposes, the profit before exceptional items and tax measure is calculated as operating profit after adjustments for acquisitions and disposals plus earnings from associated companies less net interest, IAS 21/39 adjustments and year-on-year exchange in respect of interest.
- (iv) Operating cash conversion measure is calculated by dividing cash generated from operations excluding cash inflows/outflows in respect of exceptional items, dividends, maturing inventories and post-employment payments in excess of the amount charged to operating profit by operating profit before depreciation, amortisation, impairment and exceptional items. The ratio is stated at the budgeted exchange rate for the respective year in line with management reporting and is expressed as a percentage.

				Pay	out		
Individual	Individual Business Objectives ^(v)	IBOs	Group	Total (% max)	Total (% salary)	Total (£'000)	Total (\$'000)
Maximum AIP opp	ortunity	20%	80%	100%	200%		
Ivan Menezes CEO	 Shift to a productivity focused organisation and deliver the F17 productivity objectives for Diageo Deliver the Diageo Scotch ambition and Scotch plan and beat the competition Deliver performance improvement in North America market 	10.0%	58.0%	68.0%	136.0%	£1,660	\$2,109
Kathryn Mikells CFO	 Deliver the F17 productivity objectives for Diageo and the global finance function Deliver the Diageo Scotch ambition and Scotch plan and beat the competition Reduce average working capital as a proportion of net sales through improvements to inventory levels and sales forecast accuracy, and achieve nominal cash delivery target 	11.7%	58.0%	69.7%	139.4%	£1,120	\$1,422

⁽v) The Committee assessed the Executive Directors' performance against each of the IBOs and awarded a rating based on whether they had partially met, achieved or exceeded each goal. The average of all IBO ratings (weighted equally) is shown as the final payout against the IBO element in the table above.

AIP design for the year ending 30 June 2018

The measures and targets used in the AIP are reviewed annually by the Remuneration Committee and are chosen to drive financial and individual business performance goals related to the company's short term strategic operational objectives.

For the year ending 30 June 2018, the Remuneration Committee has decided to replace the measure on operating cash conversion with average working capital as a proportion of net sales, in order to drive focus on working capital management throughout the year and incentivise sustainable actions beneficial to the business in the long term. In addition, the measure on profit before exceptional items and tax (PBET) will be replaced with organic operating profit growth, to align with the profit measure currently used across the rest of Diageo. PBET will instead be measured under the long-term incentive plan. The weightings remain unchanged from last year.

The AIP design for the year ending 30 June 2018 will comprise of four measures (weightings in brackets):

- Operating profit (% growth) (25%): stretching profit targets drive operational efficiency and influence the level of returns that can be delivered to shareholders through increases in share price and dividend income not including exceptional items or exchange;
- Net sales (% growth) (25%): a key performance measure of year-on-year top-line growth;
- Average working capital as a proportion of net sales (30%): ensures focus on working capital management throughout the year and incentivises sustainable actions that are beneficial for the business in the long term; and
- Individual business objectives (20%): measurable deliverables that are specific to the individual and are focused on supporting the delivery of key strategic objectives.

Details of the targets for the year ending 30 June 2018 will be disclosed retrospectively in next year's annual report on remuneration, by which time they will no longer be deemed commercially sensitive by the Board.

Long-term incentive plans (LTIPs) (audited)

LTIP awards vesting in the year ended 30 June 2017 (audited)

As approved by shareholders at the AGM in September 2014, long-term incentive awards are made under the Diageo Long-Term Incentive Plan (DLTIP) for awards from 2014 onwards. Awards are designed to incentivise Executive Directors and senior managers to deliver long-term sustainable performance and are subject to performance conditions normally measured over a three-year period.

Share options – granted in September 2014, vesting in September 2017 (audited)

On 25 September 2014, Ivan Menezes received an award of 45,447 (ADRs) under the DLTIP. The award was subject to a performance condition based on absolute compound annual growth in eps at constant exchange rates, with a straight-line payout between threshold and maximum. Options only vest when stretching eps targets are achieved. Vesting is on a pro rata basis ranging from a threshold level of 20% to a maximum level of 100%. The eps growth targets and actual performance for the 2014 DLTIP awards are set out below:

Vesting of 2014 share option awards	Target	Vesting (% maximum)
Compound annual adjusted eps growth over 1 July 2014 – 30 June 2017		
Threshold	6% p.a.	20%
Maximum	11% p.a.	100%
Actual	3.0% p.a.	0%

Accordingly, the 2014 DLTIP award has not met the threshold under the performance condition and the options under the award will lapse.

Performance shares – awarded in September 2014, vesting in September 2017 (audited)

On 25 September 2014, Ivan Menezes received an award of 45,447 (ADRs) under the DLTIP. Awards vest after a three-year period subject to the achievement of specified performance tests. Notional dividends accrue on awards and are paid out either in cash or shares in accordance with the vesting schedule.

For the 2014 awards, the primary performance test is split between three equally weighted performance measures:

- A comparison of Diageo's three-year total shareholder return (TSR)

 the percentage growth in Diageo's share price (assuming all dividends and capital distributions are re-invested) with the TSR of a peer group of international drinks and consumer goods companies. TSR is calculated on a common currency (US dollar) hasis:
- 2. Growth in organic net sales on a compound annual basis; and
- 3. Total organic operating margin improvement.

The targets and vesting profile for performance share awards granted in September 2014 are shown in the following tables:

Vesting of 2014 performance share awards	Threshold	Mid-point	Maximum	Actual	Vesting (% maximum)
Colorina total alconduction of the	Median		Upper quintile	164	00/
Relative total shareholder return	ranking (9th)	_	(3rd or above)	16th	0%
Organic net sales (CAGR)	4.0% p.a.	5.5% p.a.	7.0% p.a.	2.3% p.a.	0%
Organic operating margin improvement	125bps	175bps	225 bps	80 bps	0%
Vesting (% maximum)	20%	60%	100%	0%	0%

The three conditions are weighted equally. For operating margin and net sales, there is straight line vesting between threshold and the midpoint, and between the mid-point and the maximum. The full vesting profile for TSR is shown below:

TSR ranking (out of 17)	Vesting profile for DLTIP performance share awards from 2014	TSR peer group (16 companies)
1st, 2nd or 3rd	100%	AB Inbev	Mondelēz International
4th	95%	Brown Forman	Nestlé
5th	75%	Carlsberg	PepsiCo
6th	65%	Coca-Cola	Pernod Ricard
7th	55%	Colgate-Palmolive	Procter & Gamble
8th	45%	Groupe Danone	Reckitt Benckiser
9th	20%	Heineken	SABMiller
10th or below	0%	Kimberly-Clark	Unilever

On the basis of this performance, the 2014 performance share award did not meet the performance conditions and, consequently, the shares will lapse.

Diageo Incentive Plan (DIP) (audited)

Ivan Menezes retains interests in awards under the Diageo Incentive Plan that were granted to him in 2012, prior to his appointment as Executive Director. The number of shares granted to him on 8 March 2012 was 117,142 ADRs. 50% of this award is subject to meeting the mid-point of the targets for the financial measures under the long-term incentive plan over the three-year performance periods ending 30 June 2015, 30 June 2016, 30 June 2017 and 30 June 2018. The remaining 50% is subject to continued satisfactory employment. The financial measures under the performance part of the award are equally weighted. Actual performance for the third tranche of the 2012 DIP award (i.e. the tranche based on performance over the three years to 30 June 2017) versus target is set out below:

Vesting of third performance-based tranche of March 2012 DIP award

Performance measures (equally weighted)	Target	Actual (% o	vesting of maximum)
Organic net sales growth (CAGR)	5.5% p.a.	2.3% p.a.	0%
Organic operating margin improvement	175 bps	80 bps	0%
Compound annual adjusted EPS growth	8.5% p.a.	3.0% p.a.	0%
Total			0%

As the table shows, none of the performance related ADRs under the third tranche of the 2012 DIP award will vest in March 2018. The award that will vest to Ivan Menezes in March 2018 will therefore be the part based on continuing employment only (50% of the third tranche), which is 14,643 ADRs, provided he remains employed at the time of vesting. As no part of the award vesting in March 2018 is based on performance during the year ended 30 June 2017, it is not included in the single total figure of remuneration.

DLTIP awards made during the year ended 30 June 2017 (audited)

On 5 September 2016, Ivan Menezes and Kathryn Mikells received awards of 54,356 (ADRs) and 128,253 (ordinary shares) performance shares respectively, and 54,356 (ADRs) and 128,253 (ordinary shares) market price share options respectively, under the DLTIP; details are provided in the table below. The three-year period over which performance will be measured is 1 July 2016 to 30 June 2019. The performance measures are relative total shareholder return, organic net sales growth, cumulative free cash flow and adjusted eps growth, equally weighted. 20% of the award will vest at threshold, with straight-line vesting up to 100% if the maximum level of performance is achieved.

Executive Director	Date of grant	Plan	Share type	Awards made during the year	Exercise price	Face value '000	Face value (% of salary)
Ivan Menezes	05/09/2016	DLTIP – share options	ADR	54,356	\$113.66	\$5,814	375%
Ivan Menezes	05/09/2016	DLTIP – performance shares	ADR	54,356	_	\$5,814	375%
Kathryn Mikells	05/09/2016	DLTIP – share options*	Ord	128,253	2113p	£2,387	360%
Kathryn Mikells	05/09/2016	DLTIP – performance shares	Ord	128,253	-	£2,387	360%

 $^{^{\}star}$ Of these, 1,419 were tax qualified options and the remainder were non-tax qualified.

The table above specifies the number of performance shares and share options initially awarded under the DLTIP. The proportion of the awards that will vest is dependent upon the achievement of performance conditions and continued employment, and the actual value may be nil. The vesting outcomes will be disclosed in the 2019 annual report.

The face value of each award has been calculated using the award price at the time of grant. In accordance with the rules, the number of performance shares and share options granted under the DLTIP was calculated by using the average closing share price for the last six months of the preceding financial year (1861 pence for ordinary shares and \$106.96 for ADRs). In accordance with the plan rules, the exercise price was calculated using the average closing share price of the three days preceding the grant date (2113 pence for ordinary shares and \$113.66 for ADRs). The share price on the date of grant was 2126.5 pence for ordinary shares and \$115.77 for ADRs.

DLTIP awards to be made in the year ending 30 June 2018

The long-term incentive plan measures are reviewed annually by the Remuneration Committee and are selected to reward long-term consistent performance in line with Diageo's business strategy and to create alignment with the delivery of value for shareholders. The Committee has ensured that the incentive structure for senior management does not raise environmental, social and governance risks by inadvertently motivating irresponsible behaviour.

The Committee has considered the mix and appropriateness of performance measures under the DLTIP, in view of the uncertainty of the tax environment and the unpredictability of the effective tax rate in years to come.

As a result, for DLTIP awards to be granted in September 2017, the measure on earnings per share (eps) growth will be replaced with one on profit before exceptional items and tax (PBET) growth, and the allocation of measures between the performance share and share option elements of the plan will be shifted, as outlined in the table below.

	Eligibility	2016 DLTIP awards	2017 DLTIP awards
Share options	Executive Directors and Executive Committee	100% on adjusted eps growth	50% on relative TSR vs peer group 50% on organic PBET growth
Performance shares	Executive Directors,	1/3rd on Relative TSR vs peer group	1/3rd on organic PBET growth
	Executive Committee	1/3rd on cumulative free cash flow	1/3rd on cumulative free cash flow
	& senior leaders	1/3rd on organic net sales growth	1/3rd on organic net sales growth

The performance share element of the DLTIP applies to the Executive Committee and the top 50 senior leaders across the organisation worldwide, whilst the share option element is applicable to a much smaller population comprising only members of the Executive Committee. The structure for the performance share element of DLTIP using PBET instead of relative TSR will embed a focus on long-term earnings growth deeper in the organisation. This enables performance to be driven against a measure that the senior leadership group can directly influence.

Relative TSR, which reflects the value of share price growth plus dividends, is still seen as an important measure of long-term performance, and one that provides alignment with shareholder value, and this measure will therefore be retained under the share option element of the DLTIP, where it is a more appropriate focal point for the Executive Committee. It is proposed to also introduce PBET under the share option element of DLTIP to provide a more balanced view of long-term performance by capturing both internal and external, and relative and absolute performance. Although the impact of any changes to the tax rate will not be directly incentivised under the DLTIP, management of the tax rate will continue to be part of the accountabilities of the Chief Financial Officer and the Head of Group Tax.

The table below outlines the targets and the vesting profile for these awards to the Executive Directors and the relative weightings of each performance measure as a percentage of the total award in performance share equivalents. Performance will be tested over three financial years, beginning with the year ending 30 June 2018.

		Performance shares	Share options		
Profit before exceptional items and tax growth (CAGR)	Organic net sales (CAGR)	Cumulative free cash flow (£m)	Relative total shareholder return	Profit before exceptional items and tax growth (CAGR)	Vesting profile
25%	25%	25%	12.5%	12.5%	100%
			Median ranking		
4.5% p.a.	3.5% p.a.	£7,200m	(ninth)	4.5% p.a.	20%
7.5% p.a.	4.75% p.a.	£7,900m	_	7.5% p.a.	60%
10.5% p.a.	6% p.a.	£8,600m	Upper quintile (third or above)	10.5% p.a.	100%
	exceptional items and tax growth (CAGR) 25% 4.5% p.a. 7.5% p.a.	exceptional items and tax growth (CAGR) 25% 4.5% p.a. 7.5% p.a. 4.75% p.a. 4.75% p.a.	Profit before exceptional items and tax growth (CAGR) Organic net sales (CAGR) free cash flow (£m) 25% 25% 25% 25% 4.5% p.a. 3.5% p.a. £7,200m 7.5% p.a. 4.75% p.a. £7,900m	Profit before exceptional items and tax growth (CAGR) Organic net sales (CAGR) free cash flow (£m) shareholder return 25% 25% 25% 25% 12.5% Median ranking 4.5% p.a. 3.5% p.a. £7,200m (ninth) 7.5% p.a. 4.75% p.a. £7,900m — Upper quintile	Profit before exceptional items and tax growth (CAGR) Organic net sales (CAGR) Exceptional items and tax growth (CAGR) 25% 25% 25% 25% 12.

It is intended that a performance share award of 375% of base salary and an award of market price share options of 125% of base salary (in performance share equivalents; one market price option is valued at one-third of a performance share) will be made to Ivan Menezes in September 2017.

It is intended that Kathryn Mikells will be awarded a performance share award of 360% of base salary and an award of market price share options of 120% of base salary (in performance share equivalents) in September 2017.

Pension and benefits in the year ended 30 June 2017

Benefits

Benefits provisions for the Executive Directors continue to be in line with the information set out in the future policy table.

Pension arrangements (audited)

Ivan Menezes and Kathryn Mikells are members of the Diageo North America Inc. Supplemental Executive Retirement Plan (SERP) with an accrual rate of 30% and 20% of base salary, respectively during the year ended 30 June 2017.

The SERP is an unfunded, non-qualified supplemental retirement programme. Under the plan, accrued company contributions are subject to quarterly interest credits. Under the rules of the SERP, employees can withdraw the balance of the plan in the form of five equal annual instalments or a lump sum upon reaching age 55 (Kathryn Mikells) and after having left service with Diageo (within six months of separation from service)

Ivan Menezes participated in the US Cash Balance Plan and the Benefit Supplemental Plan (BSP) until August 2012 and has accrued benefits under both plans. The Cash Balance Plan is a qualified funded pension arrangement. Employer contributions are 10% of pay capped at the Internal Revenue Service (IRS) limit. The BSP is a non-qualified unfunded arrangement; notional employer contributions are 10% of pay above the IRS limit. Interest (notional for the BSP) is credited quarterly on both plans.

Ivan Menezes was also a member of the Diageo Pension Scheme (DPS) in the United Kingdom between 1 February 1997 and 30 November 1999. The accrual of pensionable service ceased in 1999 but the linkage to salary remained until January 2012. Under the Rules of the Scheme, this benefit is payable unreduced from age 60.

Upon death in service, a life insurance benefit of \$3 million is payable to Ivan Menezes and a lump sum of four times base salary is payable to Kathryn Mikells.

The table below shows the pension benefits accrued by each Director to date. Note that the accrued United Kingdom benefits for Ivan Menezes are annual pension amounts, whereas the accrued US benefits for Ivan Menezes and Kathryn Mikells are one-off cash balance amounts.

		30 June 2017		30 June 2016
Executive Director	UK pension £'000 p.a. US	benefit £'000	UK pension £'000 p.a.	US benefit £'000
Ivan Menezes ⁽ⁱ⁾	69	6,236	69	5,588
Kathryn Mikells [®]	Nil	227	Nil	92

- (i) Ivan Menezes' US benefits are higher at 30 June 2017 than at 30 June 2016 by £648k;
 - (a) £463k higher due to pension benefits earned over the year (£432k of which is over and above the increase due to inflation as reported in the single figure of remuneration, see page 76);
 - (b) £69k higher due to interest earned on his deferred US benefits over the year; and
 - (c) £116k higher due to exchange rate movements over the year.
- (ii) Kathryn Mikells' US benefits are higher at 30 June 2017 than at 30 June 2016 by £135k;
 - (a) £136k higher due to pension benefits earned over the year (£135k of which is over and above the increase due to inflation as reported in the single figure of remuneration, see page 76); and
 - (b) £1k lower due to exchange rate movements over the year.

The Normal Retirement Age applicable to each Director's benefits depends on the pension scheme, as outlined below.

Executive Director	UK benefits (DPS)	US benefits (Cash balance)	US benefits (BSP)	US benefits (SERP)
Ivan Menezes ⁽ⁱ⁾	60	65	6 months after age of leaving service	6 months after age of leaving service
Kathryn Mikells	n/a	n/a	n/a	6 months after age of leaving service, or age 55 if later

⁽i) Ivan Menezes is able to take his UK pension benefits from age 58 without consent, and his benefits would not be subject to any actuarial reduction in respect of early payment. However, this is a discretionary policy Diageo offers that is not set out in the DPS Scheme Rules.

Performance graph and table

The graph below shows the total shareholder return for Diageo and the FTSE100 Index since 30 June 2009 and demonstrates the relationship between pay and performance for the Chief Executive, using current and previously published single total remuneration figures. The FTSE100 Index has been chosen because it is a widely recognised performance benchmark for large companies in the United Kingdom.



⁽i) To enable comparison Ivan Menezes' single total figure of remuneration has been converted into sterling using the cumulative average weighted exchange rate for the relevant financial year

Percentage change in remuneration of the director undertaking the role of Chief Executive

The table below shows a comparison of the percentage change in the Chief Executive's remuneration to the average percentage change in remuneration for the UK and US population from 2016 to 2017. The chosen population represents the most appropriate comparator group for the Chief Executive, as the Committee considers salary increase budgets in these countries when reviewing Executive Directors' base salaries. Furthermore, the majority of Executive Committee members as well as the Executive Directors are on UK or US reward packages.

	Salary	benefits	Bonus
	% change	% change	% change
Chief Executive percentage change from 2016 to 2017	2%	2%	7%
Average % change for the UK and US workforce from 2016 to 2017	4%	0%	2%

The percentage change for the Chief Executive is based on the remuneration of Ivan Menezes from 2016 to 2017. UK salary, benefits and bonus data for both 2016 and 2017 have been converted into US dollars using the cumulative weighted average exchange rate for the year ended 30 June 2017 of £1 = \$1.27.

Directors' remuneration report DIAGEO ANNUAL REPORT 2017 83

Directors' shareholding requirements and share and other interests (audited)

The beneficial interests of the Directors in office at 30 June 2017 (and their connected persons) in the ordinary shares (or ordinary share equivalents) of the company are shown in the table below.

		Ordinary shares or equivalent [®]				
		30 June 2017 (or date of departure, if earlier)	30 June 2016 (or date of appointment, if later)	Shareholding requirement (% salary) ⁽ⁱⁱ⁾	Shareholding at 13 July 2017 (% salary)(ii)	Shareholding requirement met
Chairman						
Javier Ferrán ⁽ⁱⁱⁱ⁾	48,685	48,323	_	-	_	-
Executive Directors						
Ivan Menezes ^(iv)	943,854	943,854	864,714	500%	1696%	Yes
Kathryn Mikells ^{(iv), (vi)}	37,036	37,028	13,580	400%	123%	No
Non-Executive Directors						
Lord Davies of Abersoch	5,052	5,052	5,052	-	-	-
Peggy B Bruzelius	5,000	5,000	5,000	-	_	-
Betsy D Holden ^(iv)	17,400	17,400	17,400	_	_	-
Ho KwonPing	4,397	4,397	4,353	_	_	-
Nicola S Mendelsohn	5,000	5,000	5,000	_	_	-
Philip G Scott	2,000	2,000	10,000	-	_	-
Alan JH Stewart	2,560	2,560	2,560	-	-	-
Emma Walmsley ^(v)	-	5,094	5,094	_	-	_

Notes

- (i) Each person listed beneficially owns less than one percent of Diageo's ordinary shares. Ordinary shares held by Directors have the same voting rights as all other ordinary shares. Both the shareholding requirement and shareholding at 13 July 2017 are expressed as a percentage of base salary on 30 June 2017 and calculated using an average share price
- for the year ended 30 June 2017 of 2193.46 pence.
 (iii) Javier Ferrán joined the Board on 22 July 2016, initially in the role of a non-executive director, and was appointed as Chairman on 1 January 2017.
- (iv) Ivan Menezes, Kathryn Mikells and Betsý D Holden have share interests in ADRs (one ADR is equivalent to four ordinary shares); the share interests in the table are stated as ordinary share equivalents.
- (v) Emma Walmsley was appointed on 1 January 2016 and stepped down from the Board on 21 September 2016.
- (vi) Kathryn Mikells has five years from the date of her appointment, that is, until 9 November 2020, to meet the shareholding requirement.

.

Outstanding share plan interests (audited)

Plan name	Date of award	Performance period	Date of vesting	Share type	Share price on date of grant	Exercise price	Number of shares/ options at 30 June 2016 ⁽¹⁾	Granted	Vested/ exercised	Dividends awarded and released	Lapsed	Number of shares/ options at 30 June 2017	
Ivan Menezes		<u> </u>											
SESOP ⁽ⁱⁱⁱ⁾	Sep 2010	2010-2013	2013	ADR		\$67.84	55,512		55,512			_	
SESOP ⁽ⁱⁱⁱ⁾	Sep 2011	2011-2014	2014	ADR		\$76.70	36,587					36,587	
SESOP	Sep 2013	2013-2016	2016	ADR		\$123.27	46,239				46,239	_	
Total vested but unexerci	sed share o	options											146,348
DLTIP – share options ^(v)	Sep 2014	2014-2017	2017	ADR		\$117.55	45,447					45,447	
DLTIP – share options ^(vi)	Sep 2015	2015-2018	2018	ADR		\$104.93	49,825					49,825	
DLTIP – share options	Sep 2016	2016 -2019	2019	ADR		\$113.66	_	54,356				54,356	
Total unvested share opti	ons subjec	t to performa	nce									-	598,512
DIP ^(iv)	Mar 2012	2012-2019	2016-2019	ADR	\$96.44		43,928		4,880		9,762	29,286	
PSP	Sep 2013	2013-2016	2016	ADR	\$123.08		47,484		14,530		32,954	_	
DLTIP – performance shares ^(v)	Sep 2014	2014-2017	2017	ADR	\$115.80		45,447					45,447	
DLTIP – performance shares ^(vi)	Sep 2015	2015-2018	2018	ADR	\$104.30		49,825					49,825	
DLTIP – performance shares	Sep 2016	2016-2019	2019	ADR	\$115.77		_	54,356				54,356	
Total unvested shares sub	ject to per	formance											715,656
DIP ^(iv)	Mar 2012	2012-2019	2016-2019	ADR	\$96.44		43,929		14,643			29,286	
Total unvested shares not	t subject to	performance	e										117,144
Kathryn Mikells													
DLTIP – share options	Sep 2016	2016-2019	2019	Ord		2113p	_	128,253				128,253	
Total unvested share opti	ons subjec	t to performa	ance										128,253
DBOP – performance shares ^(vii)	Nov 2015	2015-2018	2018	Ord	1866p		246,300					246,300	
DLTIP – performance shares(viii)	Sep 2016	2016-2019	2019	Ord	2127p		_	128,253				128,253	
Total unvested shares sub	ject to per	formance	,										374,553
DBOP – restricted shares ^(vii)	Nov 2015	2015-2017	2017	Ord	1866p		43,868		43,868			_	
DBOP – restricted shares	Nov 2015	2015-2018	2018	Ord	1866p		43,868					43,868	
Total unvested shares no	t subject to	performance	e										43,868

⁽i) For unvested awards this is the number of shares/options initially awarded. For exercisable share options, this is the number of outstanding options. All share options have an expiry date of ten years after the date of grant.

(ii) ADRs have been converted to Ords (one ADR is equivalent to four ordinary shares) for the purpose of calculating the total number of vested and unvested shares and options.

iii) Shares/options granted prior to the Executive's appointment to the Board.

⁽iv) Ivan Menezes retains interests in an award that were granted to him prior to joining the Board under 'below-board' plans (Discretionary Incentive Plan), amounting to a total of 117,142 ADRs, granted in 2012 (58,572 of award remains unvested). The award is subject to performance conditions and continuing employment. 66,67% of the first tranche vested in March 2016, 66,67% of the second tranche vested in March 2017 and 50% of the third tranche is due to vest in March 2018, with the remaining tranche vesting in March 2019.

⁽v) Awards made of performance shares and share options under the DLTIP in September 2014 and due to vest in September 2017 are included here as unvested share awards subject to performance conditions, although the awards have also been included in the single figure of remuneration table on page 76, since the performance period ended during the year ended 30 June 2017.

⁽vi) Details of the performance conditions attached to DLTIP awards of performance shares and share options granted in 2015 were disclosed in Diageo's 2016 Annual Report.

⁽vii) Replacement shares awarded to Kathryn Mikells on her appointment as Chief Financial Officer on 9 November 2015, in recognition of share awards she forfeited from her previous employer. These awards were made under the Diageo Buy Out Plan (DBOP).

⁽viii) 1,419 Ords of this award were delivered as tax-qualified share options.

There were no payments to former directors above the de minimis level of £3k in the year ended 30 June 2017.

Payments for loss of office (audited)

There were no payments for loss of office to Executive Directors for the year ended 30 June 2017.

Non-Executive Directors' fees

Javier Ferrán's fee as non-executive Chairman effective 1 January 2017 is £600,000 per annum. The Chairman's fee is appropriately positioned against our comparator group of FTSE 30 companies excluding financial services.

There have been no changes to the basic fee levels for Non-Executive Directors or to the additional fees for the Chairman of the Audit and the Chairman of the Remuneration Committee in the year ended 30 June 2017. The next review is scheduled for January 2018.

	January 2017	January 2016
Per annum fees	£′000	£′000
Chairman of the Board	600	600
Non-Executive Directors		
Base fee	87	87
Senior Non-Executive Director	25	25
Chairman of the Audit Committee	30	30
Chairman of the Remuneration Committee	25	25

Non-Executive Directors' remuneration for the year ended 30 June 2017 (audited)

	Fees £'000			Taxable benefits ⁽ⁱ £'000)	Total £'000	
	2017	2016	2017	2016	2017	2016	
Chairman							
Dr Franz B Humer	300	550	6	6	306	556	
Javier Ferrán ⁽ⁱⁱ⁾	338	-	1	-	339	_	
Non-Executive Directors							
Lord Davies of Abersoch	137	133	2	3	139	136	
Peggy B Bruzelius	87	86	3	6	90	92	
Betsy D Holden	87	86	6	10	93	96	
Ho KwonPing	87	86	1	1	88	87	
Nicola S Mendelsohn	87	86	1	1	88	87	
Philip G Scott	102	116	13	12	115	128	
Alan JH Stewart	102	86	1	1	103	87	
Emma Walmsley ⁽ⁱⁱⁱ⁾	22	44	2	1	24	45	

⁽i) Taxable benefits include a contracted car service, product allowance and expense reimbursements relating to travel, accommodation and subsistence in connection with the attendance of Board meetings during the year, which are deemed by HMRC to be taxable in the United Kingdom. The amounts in the single figure of total remuneration table above include the grossed-up cost of UK tax paid by the company on behalf of the directors. Non-taxable expense reimbursements have not been included in the single figure of remuneration table above.

External appointments held by the Executive Directors

Executive Directors may accept external appointments as Non-Executive Directors of other companies and retain any related fees paid to them, subject to the specific approval of the Board in each case.

Ivan Menezes – During the year ended 30 June 2017, Ivan Menezes served as a Non-Executive Director of Coach Inc and earned fees of \$81,250, which he retained. In line with the Coach Inc policy for outside directors, Ivan Menezes is eligible to be granted share options and restricted share units (RSUs). During the year ended 30 June 2017, he was granted 11,284 options at an option price of \$36.72 and 2,078 RSUs (including dividends received) at a fair market value of \$36.72 per share.

Kathryn Mikells – During the year ended 30 June 2017, Kathryn Mikells served as a Non-Executive Director of Hartford Financial Services Group Inc. and earned fees of \$100,000 for the full year, which were deferred into equity.

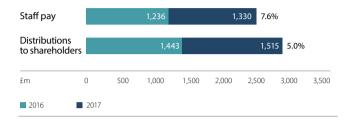
⁽ii) £50,000 of Javier Ferrán's net remuneration in the year ended 30 June 2017 was used for the monthly purchase of Diageo ordinary shares, which must be retained until he retires from the company or ceases to be a Director for any other reason.

⁽iii) Emma Walmsley was appointed to the Board on 1 January 2016 and stepped down from the Board on 21 September 2016.

Relative importance of spend on pay

The graph below illustrates the relative importance of spend on pay (total remuneration of all group employees) compared with distributions to shareholders, and the percentage change from the year ended 30 June 2016 to the year ended 30 June 2017. Distributions to shareholders are total dividends. The Committee considers that there are no other significant distributions or payments of profit or cash flow.

Relative importance of spend on pay - percentage change



Remuneration committee

The Remuneration Committee consists of the following independent Non-Executive Directors: Peggy B Bruzelius, Lord Davies of Abersoch, Betsy D Holden, Ho KwonPing, Philip G Scott, Nicola S Mendelsohn and Alan JH Stewart. Lord Davies is the Chairman of the Remuneration Committee. The Chairman of the Board and the Chief Executive may, by invitation, attend Remuneration Committee meetings except when their own remuneration is discussed. Diageo's Global Human Resources Director and Global Performance and Reward Director are also invited from time to time by the Remuneration Committee to provide their views and advice. The Chief Executive and Global Human Resources Director are not present when their own remuneration is discussed. The Chief Financial Officer may also attend to provide performance context to the Committee during its discussions about target setting. Information on meetings held and director attendance is disclosed in the corporate governance report.

The Remuneration Committee's principal responsibilities are:

- Making recommendations to the Board on remuneration policy as applied to the Executive Directors and the Executive Committee;
- Setting, reviewing and approving individual remuneration arrangements for the Chairman of the Board, Executive Directors and Executive Committee members including terms and conditions of employment;

- Determining arrangements in relation to termination of employment of the Executive Directors and other designated senior executives; and
- Making recommendations to the Board concerning the introduction of any new share incentive plans which require approval by shareholders.

Full terms of reference for the Committee are available at **www. diageo.com** and on request from the Company Secretary.

External advisors

During the year ended 30 June 2017, the Remuneration Committee received advice from Kepler (a brand of Mercer), appointed by the Committee in December 2013 following a tendering process, who provided independent advice on remuneration best practice and senior executive remuneration.

Kepler is a signatory to, and abides by, the Remuneration Consultants Group Code of Conduct. Further details can be found at www.remunerationconsultantsgroup.com. Kepler's parent company, Mercer, provides unrelated services to the company in the areas of all-employee reward and retirement benefits. During the year, Kepler supported the Committee in preparing this Directors' remuneration report, provided remuneration benchmarking survey data to support the salary review for the Executive Committee, provided advice on the design of the long-term incentives, and calculated the TSR of Diageo and its peer companies for the 2013 PSP and 2014 DLTIP awards and provided periodic updates on all outstanding performance cycles. The fees paid to Kepler in relation to advice provided to the Committee were £139,333 and are determined on a time and expenses basis.

Clifford Chance provided advice on the operation of share plans during the year. Fees paid in relation to this advice, again on a time and expenses basis, were £29,367.

The Remuneration Committee is satisfied that the advice it receives from Kepler and Clifford Chance is independent.

The Committee is satisfied that Kepler and Clifford Chance engagement partner and team, that provide remuneration advice to the Committee, do not have connections with Diageo that may impair their independence. The Committee reviewed the potential for conflicts of interest and judged that there were appropriate safeguards against such conflicts.

Statement of voting

The following table summarises the details of votes cast in respect of the resolutions on the directors' remuneration policy at the 2014 AGM and Annual report on remuneration at the 2016 AGM.

		For	Against	Total votes cast	Abstentions
Directors'	Total number of votes	1,663,866,061	43,275,688	1,707,141,749	18,288,488
remuneration policy	Percentage of votes cast	97.47%	2.53%	100%	n/a
Annual report on	Total number of votes	1,847,226,415	100,963,321	1,948,189,736	1,783,328
remuneration	Percentage of votes cast	94.82%	5.18%	100%	n/a

The Committee was pleased with the level of support shown for the remuneration policy and implementation report and appreciated the active participation of shareholders and their representative advisory bodies in consulting on executive remuneration matters.

Additional information

Emoluments and share interests of senior management

The total emoluments for the year ended 30 June 2017 of the Executive Directors, the Executive Committee members and the Company Secretary (together, the senior management) of Diageo comprising base salary, annual incentive plan, share incentive plan, termination payments and other benefits were £21.8 million (2016 – £20.5 million).

The aggregate amount of gains made by the senior management from the exercise of share options and from the vesting of awards during the year was £11.4 million. In addition, they were granted 1,095,347 performance-based share options under the Diageo Long-Term Incentive Plan (DLTIP) during the year at a weighted average share price of 1708 pence, exercisable by 2027 and 1,703 options not subject to performance under the DLTIP, which will vest in three years. In addition they were granted 516 options over ordinary shares under the UK savings-related share options scheme (SAYE). They were also awarded 1,056,437 performance shares under the DLTIP in September 2016, which will vest in three years subject to the performance tests described in the section on DLTIP awards made during the year ended 30 June 2017 and 87,980 shares under the DIP, which will vest in September 2019.

Senior management options over ordinary shares

At 13 July 2017, the senior management had an aggregate beneficial interest in 1,911,458 ordinary shares in the company and in the following options over ordinary shares in the company:

	Number of options	Weighted average exercise price	Option period
Ivan Menezes	744,860	1754p	2014 – 2026
Kathryn Mikells	128,253	2113p	2019 – 2026
Other ⁽ⁱ⁾	2,446,971	1708p	2012 – 2026
	3,320,084		

⁽i) Other members of the Executive Committee and the Company Secretary.

Key management personnel related party transactions (audited)

Key management personnel of the group comprises the Executive and Non-Executive Directors, the members of the Executive Committee and the Company Secretary.

Diageo plc has granted rolling indemnities to the Directors and the Company Secretary, uncapped in amount, in relation to certain losses and liabilities which they may incur in the course of acting as Directors or Company Secretary (as applicable) of Diageo plc or of one or more of its subsidiaries. These indemnities continue to be in place at 30 June 2017.

Other than disclosed in this report, no Director had any interest, beneficial or non-beneficial, in the share capital of the company. Save as disclosed above, no Director has or has had any interest in any transaction which is or was unusual in its nature, or which is or was significant to the business of the group and which was effected by any member of the group during the financial year, or which having been effected during an earlier financial year, remains in any respect outstanding or unperformed. There have been no material transactions during the last three years to which any Director or officer, or 3% or greater shareholder, or any spouse or dependent thereof, was a party. There is no significant outstanding indebtedness to the company from any Directors or officer or 3% or greater shareholder.

Statutory and audit requirements

This report was approved by a duly authorised Committee of the Board of Directors, on 25 July 2017 and was signed on its behalf by Lord Davies of Abersoch who is senior Non-Executive Director and Chairman of the Remuneration Committee.

The Board has followed the principles of good governance as set out in the UK Corporate Governance Code and complied with the regulations contained in the Schedule 8 of the Large and Mediumsized Companies and Groups (Accounts and Reports) (Amendment) Regulations 2013, the Listing Rules of the Financial Conduct Authority and the relevant schedules of the Companies Act 2006.

The Companies Act 2006 and the Listing Rules require the company's auditor to report on the audited information in their report and to state that this section has been properly prepared in accordance with these regulations.

PWC LLP has audited the report to the extent required by the Regulations, being the sections headed Single total figure of remuneration for Executive Directors (and notes), Annual incentive plan (AIP), Long-term incentive plans (LTIPs), Pension arrangements, Directors' shareholding requirements and share and other interests, Outstanding share plan interests, Non-Executive Directors' remuneration and Key management personnel related party transactions.

The annual report on remuneration is subject to shareholder approval at the AGM on 18 September 2017; the directors' remuneration policy was approved by shareholders at the 2014 AGM. Terms defined in this remuneration report are used solely herein.

88 DIAGEO ANNUAL REPORT 2017 Directors' report

Directors' report

The Directors have pleasure in submitting their Annual Report for the year ended 30 June 2017.

Annual General Meeting

The AGM will be held at The Mermaid Conference & Events Centre, Puddle Dock, Blackfriars, London EC4V 3DB at 2.30pm on Wednesday, 20 September 2017.

Directors

The Directors of the company who served during the year are shown in the section 'Board of Directors and Company Secretary' and 'Executive Committee' above.

In accordance with the UK Corporate Governance Code all the Directors will retire by rotation at the AGM and offer themselves for re-election with the exception of Philip G Scott, who will retire at the end of the AGM.

Further details of Directors' contracts, remuneration and their interests in the shares of the company at 30 June 2017 are given in the Directors' remuneration report.

The Directors' powers are determined by UK legislation and Diageo's articles of association. The Directors may exercise all the company's powers provided that Diageo's articles of association or applicable legislation do not stipulate that any powers must be exercised by the members.

Auditor

The auditor, PricewaterhouseCoopers LLP, is willing to continue in office and a resolution for its re-appointment as auditor of the company will be submitted to the AGM.

Disclosure of information to the auditor

The Directors who held office at the date of approval of this Directors' report confirm that, so far as they are each aware, there is no relevant audit information of which the company's auditor is unaware; and each Director has taken all reasonable steps to ascertain any relevant audit information and to ensure that the company's auditor is aware of that information.

Corporate governance statement

The corporate governance statement, prepared in accordance with rule 7.2 of the Financial Conduct Authority's Disclosure Guidance and Transparency Rules, comprises the following sections of the Annual Report: the 'Corporate governance report', the 'Report of the Audit Committee' and the 'Additional information for shareholders'.

Significant agreements – change of control

The following significant agreements contain certain termination and other rights for Diageo's counterparties upon a change of control of the company.

Under the agreement governing the company's 34% investment in Moët Hennessy SNC (MH) and Moët Hennessy International SAS (MHI), if a competitor (as defined therein) directly or indirectly takes control of the company (which, for these purposes, would occur if such competitor acquired more than 34% of the voting rights or equity interests in the company), LVMH Moët Hennessy – Louis Vuitton SA (LVMH) may require the company to sell its interests in MH and MHI to IVMH.

The master agreement governing the operation of the group's regional joint ventures with LVMH states that upon a change of control of the company (being, for these purposes, the acquisition by a third party of 30% or more of the issued share capital having voting rights in the company), LVMH may either appoint and remove the chairman of each joint venture entity governed by such master agreement, who shall be given a casting vote, or require each joint venture entity to be wound up.

Other information

Directors' report

Other information relevant to the Directors' report may be found in the following sections of the Annual Report:

Information (including that required by UK Listing Authority Listing Rule 9.8.4)	Location in Annual Report
Agreements with controlling shareholders	Not applicable
Amendment of articles of association	Additional information for shareholders – Articles of association
Contracts of significance	Not applicable
Details of long-term incentive schemes	Directors' remuneration report
Directors – appointment and powers	Additional information for shareholders – Articles of association – Directors
Directors' indemnities and compensation	Directors' remuneration report – Directors' remuneration policy and Additional information; Financial statements – note 20 Related party transactions
Dividends	Financial Statements – Unaudited financial information and group financial review
Employment Policies	Strategic report – Our strategy in action; Strategic report – How we protect our business: risk management and principal risks; Strategic report – Sustainability & Responsibility review
Events since 30 June 2017	Financial statements – note 22 Post balance sheet events
Financial risk management	Financial statements – note 15 Financial instruments and risk management
Future developments	Chairman's statement; Chief Executive's statement; Market Dynamics
Greenhouse gas emissions	Strategic report – Sustainability & responsibility review – Reducing our environmental impact; Additional information for shareholders – External limited assurance of selected sustainability & responsibility performance data
Interest capitalised	Not applicable
Non pre-emptive issues of equity for cash (including in respect of major unlisted subsidiaries)	Not applicable
Parent participation in a placing by a listed subsidiary	Not applicable
Political donations	Corporate governance report
Provision of services by a controlling shareholder	Not applicable
Publication of unaudited financial information	Unaudited information
Purchase of own shares	Additional information for shareholders – Repurchase of shares; Financial statements – note 17 Equity
Research and development	Financial Statements – note 3 Operating costs
Restrictions on transfer of securities	Additional information for shareholders – Restrictions on transfer of shares
Review of the business and principal risks and uncertainties	Chief Executive's statement; Strategic report: How we protect our business: risk management and principal risks
Share capital – structure, voting and other rights	Additional information for shareholders – Share capital and Articles of association; Financial statements – note 17 Equity
Share capital – employee share plan voting rights	Financial statements – note 17 Equity
Shareholdings in the company	Additional information for shareholders – Share capital
Shareholder waivers of dividends	Financial statements – note 17 Equity
Shareholder waivers of future dividends	Financial statements – note 17 Equity
Sustainability and responsibility	Strategic report – How we will deliver our Performance Ambition: Sustainability & Responsibility; Strategic report – How we protect our business: risk management and principal risks; Strategic report – Sustainability & Responsibility review
Waiver of emoluments by a director	Not applicable
Waiver of future emoluments by a director	Not applicable

The Directors' report of Diageo plc for the year ended 30 June 2017 comprises these pages and the sections of the Annual Report referred to under 'Directors', 'Corporate governance statement' and 'Other information' above, which are incorporated into the Directors' report by reference. In addition, certain disclosures required to be contained in the Directors' report, have been incorporated into the 'Strategic report' as set out in 'Other information' above.

The Directors' report was approved by a duly appointed and authorised committee of the Board of Directors on 26 July 2017 and signed on its behalf by David Harlock, the Company Secretary.

Financial statements:

Introduction and contents

Introduction

The financial statements of the group are prepared in accordance with International Financial Reporting Standards (IFRS) as adopted for use in the European Union (EU) and as issued by the International Accounting Standards Board (IASB).

The financial statements of Diageo plc (the company) are prepared in accordance with the Companies Act 2006 and in accordance with Financial Reporting Standard 101 Reduced Disclosure Framework (FRS 101).

The financial statements also include 'Unaudited Financial Information' which is not required by the relevant accounting standards or other regulations but management believes this section provides important additional information.

Contents Independent auditor's report to the members of Diageo plc 91 **Primary statements** Consolidated income statement 98 Consolidated statement of comprehensive income 99 Consolidated balance sheet 100 Consolidated statement of changes in equity 101 Consolidated statement of cash flows 102 Accounting information and policies 103 1. Accounting information and policies 103 105 Results for the year 2. Segmental information 105 3. Operating costs 108 4. Exceptional items 109 5. Finance income and charges 111 6. Investments in associates and joint ventures 112 113 8. Discontinued operations 115 Operating assets and liabilities 116 9. Acquisition and sale of businesses and purchase of non-controlling interests 116 10. Intangible assets 119 11. Property, plant and equipment 121 12. Other investments 123 13. Post employment benefits 123 14. Working capital 127 Risk management and capital structure 129 15. Financial instruments and risk management 129 16. Net borrowings 135 17. Equity 136 Other financial information 139 18. Contingent liabilities and legal proceedings 139 19. Commitments 142 20. Related party transactions 143 21. Principal group companies 144 22. Post balance sheet events 144 Financial statements of the company 145 **Unaudited financial information** 155

Independent auditor's report to the members of Diageo plc

Financial statements of the group: Independent auditor's report

Report on the financial statements Our opinion

In our opinion:

- Diageo plc's group financial statements and company financial statements (the "financial statements") give a true and fair view of the state of the group's and of the company's affairs as at 30 June 2017 and of the group's profit and cash flows for the year then ended;
- The group financial statements have been properly prepared in accordance with IFRSs as adopted by the European Union;
- The company financial statements have been properly prepared in accordance with United Kingdom Generally Accepted Accounting Practice (United Kingdom Accounting Standards, comprising FRS 101 "Reduced Disclosure Framework", and applicable law); and
- The financial statements have been prepared in accordance with the requirements of the Companies Act 2006 and, as regards the group financial statements, Article 4 of the IAS Regulation.

We have audited the financial statements, included within the Annual Report, which comprise: the consolidated and company balance sheets as at 30 June 2017; the consolidated income statement and consolidated statement of comprehensive income for the year then ended; the consolidated statement of cash flows for the year then ended; the consolidated and company statements of changes in equity for the year then ended; and the notes to the group and company financial statements, which include a description of the significant accounting policies.

Our opinion is consistent with our reporting to the Audit Committee.

Separate opinion in relation to IFRSs as issued by the IASB

As explained in note 1 of the group financial statements, the group, in addition to applying IFRSs as adopted by the European Union, has also applied IFRSs as issued by the International Accounting Standards Board (IASB).

In our opinion, the group financial statements have been properly prepared in accordance with IFRSs as issued by the IASB.

Basis for opinion

We conducted our audit in accordance with International Standards on Auditing (UK) ("ISAs (UK)") and applicable law. Our responsibilities under ISAs (UK) are further described in the Auditors' responsibilities for the audit of the financial statements section of our report. We believe that the audit evidence we have obtained is sufficient and appropriate to provide a basis for our opinion.

Independence

We remained independent of the group in accordance with the ethical requirements that are relevant to our audit of the financial statements in the UK, which includes the FRC's Ethical Standard as applicable to listed public interest entities, and we have fulfilled our other ethical responsibilities in accordance with these requirements.

To the best of our knowledge and belief, we declare that non-audit services prohibited by the FRC's Ethical Standard were not provided to the group or the company.

Other than those disclosed in note 3b of the financial statements, we have provided no non-audit services to the group or the company in the period from 1 July 2016 to 30 June 2017.

Our audit approach

Overview

Materiality

- Group financial statements: £179 million (2016: £140 million), based on 5% of profit before taxation and exceptional items (as defined in note 4 to the group financial statements).
- Company financial statements: £97 million (2016: £96 million), based on 0.5% of net assets. For the purposes of the group audit, we applied a lower materiality of £20 million (2016: £15 million) to company balances and transactions, other than those which were eliminated on consolidation in the group financial statements.

Audit scope

- We conducted full scope audit work in nine countries in which the group has significant operations. Our work also covered the five group shared service centres.
- In addition, we performed the audit of specific balances and transactions in four countries, and obtained reporting over the financial information of Moët Hennessy, the group's principal associate, from its auditor.
- During the year, the group engagement team visited six countries where full scope audits were performed, four shared service centres and four of the countries where audits of specific balances and transactions took place. We also visited the Moët Hennessy audit team.

Areas of focus

- · Carrying value of goodwill and intangible assets (group).
- Taxation matters (group).
- · Presentation of exceptional items (group).
- Provisions and contingent liabilities (group and company).
- Post-employment benefit obligations (group).

The scope of our audit

As part of designing our audit, we determined materiality and assessed the risks of material misstatement in the financial statements. In particular, we looked at where the directors made subjective judgements, for example in respect of significant accounting estimates that involved making assumptions and considering future events that are inherently uncertain. As in all of our audits we also addressed the risk of management override of internal controls, including evaluating whether there was evidence of bias by the directors that represented a risk of material misstatement due to fraud.

Key audit matters

Key audit matters are those matters that, in the auditors' professional judgement, were of most significance in the audit of the financial statements of the current period and include the most significant assessed risks of material misstatement (whether or not due to fraud) identified by the auditors, including those which had the greatest effect on: the overall audit strategy; the allocation of resources in the audit; and directing the efforts of the engagement team. These matters, and any comments we make on the results of our procedures thereon, were addressed in the context of our audit of the financial statements as a whole, and in forming our opinion thereon, and we do not provide a separate opinion on these matters. This is not a complete list of all risks identified by our audit.

92

Key audit matter

Carrying value of goodwill and intangible assets (group)

Refer to the Report of the Audit Committee and note 10 – Intangible assets

The group has goodwill of £2,723 million, indefinite-lived brand intangibles of £8,229 million and other intangible assets of £1,614 million as at 30 June 2017, contained within 21 cash generating units ('CGUs').

Goodwill and indefinite-lived intangible assets must be tested for impairment on at least an annual basis. The determination of recoverable amount, being the higher of value-in-use and fair value less costs to dispose, requires judgement on the part of management in both identifying and then valuing the relevant CGUs. Recoverable amounts are based on management's view of variables and market conditions such as future price and volume growth rates, the timing of future operating expenditure, and the most appropriate discount and long term growth rates.

Management has determined that the CGUs containing the USL goodwill and the Meta brand are sensitive to reasonably possible changes in the assumptions used, which could result in the calculated recoverable amount being lower than the carrying value of the CGU. Additional sensitivity disclosures have been included in the group financial statements in respect of these CGUs.

How our audit addressed the key audit matter

We evaluated the appropriateness of management's identification of the group's CGUs and tested the operation of the group's controls over the impairment assessment process, which we found to be satisfactory for the purposes of our audit.

Our audit procedures included challenging management on the appropriateness of the impairment models and reasonableness of the assumptions used, focusing in particular on USL goodwill, certain USL brands and the Meta brand, through performing the following:

- Benchmarking Diageo's key market-related assumptions in the models, including discount rates, long term growth rates and foreign exchange rates, against external data, using our valuation expertise;
- Assessing the reliability of cash flow forecasts through a review of actual past performance and comparison to previous forecasts;
- Testing the mathematical accuracy and performing sensitivity analyses of the models;
- Understanding the commercial prospects of the assets, and where possible comparison of assumptions with external data sources;
- For USL goodwill and USL brands, assessing the reasonableness of forecasts by challenging assumptions in respect of growth strategies in the Indian market; and
- For USL goodwill and the USL brands, assessing the intermediary period in the context of market conditions and forecast consumption per capita.

We assessed the appropriateness and completeness of the related disclosures in note 10 of the group financial statements, including the sensitivities provided in respect of USL goodwill and the Meta brand, and considered them to be reasonable.

Based on our procedures, we noted no material exceptions and considered management's key assumptions to be within reasonable ranges.

Taxation matters (group)

Refer to the Report of the Audit Committee, note 7 - Taxation, and note 18 - Contingent liabilities and legal proceedings

The group operates across a large number of jurisdictions and is subject to periodic challenges by local tax authorities on a range of tax matters during the normal course of business, including transfer pricing, direct and indirect taxes, and transaction related tax matters. As at 30 June 2017, the group has current taxes payable of £294 million, deferred tax assets of £134 million and deferred tax liabilities of £2.112 million.

Where the amount of tax payable is uncertain, the group establishes provisions based on management's judgement of the probable amount of the liability.

We focused on the judgements made by management in assessing the quantification and likelihood of potentially material exposures and therefore the level of provision required. In particular we focused on the impact of changes in local tax regulations and ongoing inspections by local tax authorities, which could materially impact the amounts recorded in the group financial statements. This included evaluating the recent assessment under the Diverted Profits Tax regime issued by HM Revenue & Customs in the UK and the assessments issued by the tax authorities in France.

We evaluated the design and implementation of controls in respect of identifying uncertain tax positions, which we found to be satisfactory for the purposes of our audit. We also evaluated the related accounting policy for provisioning for tax exposures and found it to be appropriate.

We used our tax specialists to gain an understanding of the current status of tax assessments and investigations and to monitor developments in ongoing disputes. We read recent rulings and correspondence with local tax authorities, as well as external advice received by the group where relevant, to satisfy ourselves that the tax provisions had been appropriately recorded or adjusted to reflect the latest developments.

We challenged management's key assumptions, in particular on cases where there had been significant developments with tax authorities, noting no significant deviations from our expectations. This included review of the legal advice received, supporting relevant decisions where no provision is recorded.

We assessed the appropriateness of the related disclosures in notes 7 and 18 of the group financial statements, and considered them to be reasonable.

nancial statemer

Kev audit matter

Presentation of exceptional items (group)

Refer to the Report of the Audit Committee and note 4 – Exceptional items

In the past few years the group has reported significant levels of exceptional items separately within the consolidated income statement which are excluded from management's reporting of the underlying results of the group.

The nature of these exceptional items is explained within the group accounting policy and includes gains or losses arising on acquisitions or disposals, impairment charges or reversals, and costs resulting from non-recurring legal or regulatory matters.

This year the group has reported £42 million of net operating exceptional costs and £20 million of non-operating exceptional income before tax, which relate primarily to:

- The release of liabilities recorded in the year ended 30 June 2016 in respect of disengagement agreements relating to United Spirits Limited (£23 million);
- A charge in respect of a customer claim in India (£32 million);
- A charge in respect of a claim received from the competition authorities in Turkey (£33 million); and
- A gain in respect of the finalisation of the disposal of the group's wine interests in the US and UK (Percy Fox) (£20 million).

Our specific area of focus was to assess whether the items identified by management as exceptional met the definition of the group's accounting policy (i.e. are exceptional in nature and value) and have been treated consistently, as the identification of such items requires judgement by management. Consistency in the identification and presentation of these items is important to ensure the comparability of year on year reporting.

How our audit addressed the key audit matter

We evaluated the design and implementation of controls in respect of exceptional items, which we found to be satisfactory for the purposes of our audit.

We considered the judgements within management's accounting papers for the one-off transactions, and obtained corroborative evidence for the items presented as exceptional items. We considered these to be reasonable.

The audit procedures pertaining to the claims in India and Turkey are summarised under the "Provisions and contingent liabilities" section below.

We challenged management's rationale for the designation of certain items as exceptional and assessed such items against the group's accounting policy considering the nature and value of the items.

We assessed the appropriateness and completeness of the disclosures in note 4 and other related notes to the group financial statements, and checked that these reflected the output of management's accounting papers, noting no significant deviations from our expectations.

We also considered whether there were items that were recorded within underlying profit that we determined to be exceptional in nature and should have been reported within 'exceptional items'. No such material items were identified.

Provisions and contingent liabilities (group and company)

Refer to the Report of the Audit Committee, note 14(d) – Working capital (provisions) and note 18 – Contingent liabilities and legal proceedings

The group faces a number of threatened and actual legal and regulatory cases. There is a high level of judgement required in estimating the level of provisioning and/or the level of disclosures required.

We evaluated the design and implementation of controls in respect of litigation and regulatory matters, which we found to be satisfactory for the purposes of our audit.

Our procedures included the following:

- Where relevant, reading external legal advice obtained by management;
- Discussing open matters and developments with the group and regional general counsel;
- Meeting with regional and local management and reading relevant correspondence;
- Assessing and challenging management's conclusions through understanding precedents set in similar cases; and
- Circularising relevant third party legal representatives, together with follow up discussions, where appropriate, on certain cases.

Based on the evidence obtained, whilst noting the inherent uncertainty with such legal and regulatory matters, we determined that the level of provisioning at 30 June 2017 is appropriate.

We assessed the appropriateness of the related disclosures in notes 14(d) and 18 of the group financial statements, and consider them to be reasonable.

Key audit matter

Post-employment benefit obligations (group)

Refer to the Report of the Audit Committee and note 13 – Postemployment benefits

The group has approximately 40 defined benefit post employment plans. The total present value of obligations is £9,716 million at 30 June 2017, which is significant in the context of the overall balance sheet of the group. The group's most significant plans are in the UK, Ireland and North America.

The valuation of pension plan liabilities requires judgement in determining appropriate assumptions such as salary increases, mortality rates, discount rates, inflation levels and the impact of any changes in individual pension plans. Movements in these assumptions can have a material impact on the determination of the liability. Management uses external actuaries to assist in determining these assumptions.

How our audit addressed the key audit matter

We evaluated the design and implementation of controls in respect of post-employment benefit obligations, which we found to be satisfactory for the purposes of our audit.

We used our actuarial specialists to assess whether the assumptions used in calculating the liabilities for the United Kingdom, Ireland and North America pension plans were reasonable, by performing the following:

- Assessing whether salary increases and mortality rate assumptions were consistent with the specifics of each plan and, where applicable, with relevant national and industry benchmarks;
- Verifying that the discount and inflation rates used were consistent with our internally developed benchmarks and in line with other companies' recent external reporting; and
- Reviewing the calculations prepared by external actuaries to assess the consistency of the assumptions used.

Based on our procedures, we noted no exceptions and considered management's key assumptions to be within reasonable ranges.

How we tailored the audit scope

We tailored the scope of our audit to ensure that we performed enough work to be able to give an opinion on the financial statements as a whole, taking into account the structure of the group and the company, the accounting processes and controls, and the industry in which the group operates.

The group operates as 21 geographically based markets across five regions, together with the supply and corporate functions. These markets report through a significant number of individual reporting components, which are supported by the group's five principal shared service centres in Hungary, Kenya, Colombia, India and the Philippines. The outputs from these shared service centres are included in the financial information of the reporting components they service, and therefore are not separate reporting components. In establishing the overall approach to the group audit, we determined the type of work that needed to be performed at reporting components by us, as the group engagement team, or component auditors from either other PwC network firms or non-PwC firms operating under our instruction. This included consideration of the procedures required to be performed by our audit teams at the group's shared service centres to support our component auditors.

We identified two reporting components which, in our view, required an audit of their complete financial information, due to their financial significance to the group. Those reporting components were North America and USL (India). A further 12 reporting components had an audit of their complete financial information, either due to their size or their risk characteristics, which included six operating and three treasury reporting components. We audited specific balances and transactions at a further six reporting components, obtaining reporting over the financial information of Moët Hennessy, the group's principal associate, from its auditor, primarily to ensure appropriate audit coverage. The work performed at each of the five shared services centres, including testing of transaction processing and controls, supported the financial information of the reporting components they serve.

Certain specific audit procedures over central corporate functions and areas of significant judgement, including goodwill and intangible assets, taxation, and material provisions and contingent liabilities, were performed at the group's head office. We also performed work centrally on systems and IT general controls, consolidation journals and the one-off transactions undertaken by the group during the year.

Together, the central and component locations at which work was performed by the group engagement team and component auditors accounted for 72% of consolidated net sales, 84% of the consolidated total assets, and 64% of the consolidated profit before tax and exceptional items, with work performed by the group engagement team over exceptional items contributing a further 1% coverage over the consolidated profit before tax (total of 65%). At the group level, we also carried out analytical and other procedures on the reporting components not covered by the procedures described above.

Where the work was performed by component auditors, including by our shared service centre auditors, we determined the level of involvement we needed to have in the audit work at those locations to be able to conclude whether sufficient appropriate audit evidence had been obtained as a basis for our opinion on the group financial statements as a whole. We issued formal, written instructions to component auditors setting out the work to be performed by each of them and maintained regular communication throughout the audit cycle. These interactions included attending component clearance meetings and holding regular conference calls, as well as reviewing and assessing matters reported.

Senior members of the group engagement team also visited eleven component locations (in six countries) in scope for an audit of their complete financial information, as well as four of the shared centre locations and six of the component locations (in four countries) where audits of specific balances and transactions took place. The team also met with the Moët Hennessy audit team. These visits included meetings with local management and with the component auditors, as well as certain operating site tours. The group engagement partners also attended the year-end clearance meetings for North America and USL, and the group engagement team reviewed the audit working papers for these components and certain other components.

95

Materiality

The scope of our audit was influenced by our application of materiality. We set certain quantitative thresholds for materiality. These, together with qualitative considerations, helped us to determine the scope of our audit and the nature, timing and extent of our audit procedures on the individual financial statement line items and disclosures and in evaluating the effect of misstatements, both individually and in aggregate on the financial statements as a whole.

Based on our professional judgement, we determined materiality for the financial statements as a whole as follows:

	Group financial statements	Company financial statements
Overall materiality	£179 million (2016: £140 million)	£97 million (2016: £96 million). For the purposes of the audit of the group financial statements, we applied a lower materiality of £20 million (2016: £15 million) to all balances and transactions, other than those which eliminated on consolidation in the group financial statements.
How we determined it	5% of profit before taxation and exceptional items (as defined in note 4 to the group financial statements)	Materiality of £97 million for the company financial statements was based on 0.5% of net assets. Our lower materiality of £20 million for the line items set out above was based on our calculation and allocation of component materiality for the group audit.
Rationale for benchmark applied	We consider an adjusted measure to be one of the principal considerations for the members of Diageo plc in assessing the recurring financial performance of the group as it best represents results from underlying operations.	The results of procedures performed over balances and transactions contributing to the group's overall results were used to support our group opinion. We consider a net asset measure to reflect the nature of the company, which primarily acts as a holding company for the group's investments and holds certain liabilities on the balance sheet.

For each component in the scope of our group audit, we allocated a materiality that is less than our overall group materiality. The range of materiality allocated across components was between £9.5 million and £100 million. Certain components were audited to a local statutory audit materiality that was also less than our overall group materiality.

We agreed with the Audit Committee that we would report to them misstatements identified during our audit above £7 million (2016: £7 million) for both the group and company as well as misstatements below those amounts that, in our view, warranted reporting for qualitative reasons.

Going concern

In accordance with ISAs (UK) we report as follows:

Reporting obligation	Outcome
We are required to report if we have anything material to add or draw attention to in respect of the directors' statement in the financial statements about whether the directors considered it appropriate to adopt the going concern basis of accounting in preparing the financial statements and the directors' identification of any material uncertainties to the group's and the company's ability to continue as a going concern over a period of at least twelve months from the date of approval of the financial statements.	We have nothing material to add or to draw attention to. However, because not all future events or conditions can be predicted, this statement is not a guarantee as to the group's and company's ability to continue as a going concern.
We are required to report if the directors' statement relating to Going Concern in accordance with Listing Rule 9.8.6R(3) is materially inconsistent with our knowledge obtained in the audit.	We have nothing to report.

Reporting on other information

The other information comprises all of the information in the Annual Report other than the financial statements and our auditors' report thereon. The directors are responsible for the other information. Our opinion on the financial statements does not cover the other information and, accordingly, we do not express an audit opinion or, except to the extent otherwise explicitly stated in this report, any form of assurance thereon.

In connection with our audit of the financial statements, our responsibility is to read the other information and, in doing so, consider whether the other information is materially inconsistent with the financial statements or our knowledge obtained in the audit, or otherwise appears to be materially misstated. If we identify an apparent material inconsistency or material misstatement, we are required to perform procedures to conclude whether there is a material misstatement of the financial statements or a material misstatement of the other information. If, based on the work we have performed, we conclude that there is a material misstatement of this other information, we are required to report that fact. We have nothing to report based on these responsibilities.

With respect to the Strategic report and Directors' report, we also considered whether the disclosures required by the UK Companies Act 2006 have been included.

Based on the responsibilities described above and our work undertaken in the course of the audit, the Companies Act 2006, (CA06), ISAs (UK) and the Listing Rules of the Financial Conduct Authority (FCA) require us also to report certain opinions and matters as described below (required by ISAs (UK) unless otherwise stated).

Strategic report and Directors' report

96

In our opinion, based on the work undertaken in the course of the audit, the information given in the Strategic report and Directors' report for the year ended 30 June 2017 is consistent with the financial statements and has been prepared in accordance with applicable legal requirements (CA06).

In light of the knowledge and understanding of the group and company and their environment obtained in the course of the audit, we did not identify any material misstatements in the Strategic report and Directors' report (CA06).

The directors' assessment of the prospects of the group and of the principal risks that would threaten the solvency or liquidity of the group

We have nothing material to add or draw attention to regarding:

- The directors' confirmation on page 62 of the Annual Report that they have carried out a robust assessment of the principal risks facing the group, including those that would threaten its business model, future performance, solvency or liquidity.
- The disclosures in the Annual Report that describe those risks and explain how they are being managed or mitigated.
- The directors' explanation on page 19 of the Annual Report as to how they have assessed the prospects of the group, over what period they have done so and why they consider that period to be appropriate, and their statement as to whether they have a reasonable expectation that the group will be able to continue in operation and meet its liabilities as they fall due over the period of their assessment, including any related disclosures drawing attention to any necessary qualifications or assumptions.

We have nothing to report having performed a review of the directors' statement that they have carried out a robust assessment of the principal risks facing the group and statement in relation to the longer-term viability of the group. Our review was substantially less in scope than an audit and only consisted of making inquiries and considering the directors' process supporting their statements; checking that the statements are in alignment with the relevant provisions of the UK Corporate Governance Code (the "Code"); and considering whether the statements are consistent with the knowledge and understanding of the group and company and their environment obtained in the course of the audit. (Listing Rules).

Other Code provisions

We have nothing to report in respect of our responsibility to report when:

- The statement given by the directors, on page 63, that they
 consider the Annual Report taken as a whole to be fair, balanced
 and understandable, and provides the information necessary
 for the members to assess the group's and company's position
 and performance, business model and strategy is materially
 inconsistent with our knowledge of the group and company
 obtained in the course of performing our audit.
- The section of the Annual Report on page 66 describing the work of the Audit Committee does not appropriately address matters communicated by us to the Audit Committee.
- The directors' statement relating to the company's compliance with the Code does not properly disclose a departure from a relevant provision of the Code specified, under the Listing Rules, for review by the auditors.

Directors' remuneration

In our opinion, the part of the Directors' remuneration report to be audited has been properly prepared in accordance with the Companies Act 2006 (CA06).

Responsibilities for the financial statements and the audit

Responsibilities of the directors for the financial statements

As explained more fully in the directors' responsibility statement set out on page 63, the directors are responsible for the preparation of the financial statements in accordance with the applicable framework and for being satisfied that they give a true and fair view. The directors are also responsible for such internal control as they determine is necessary to enable the preparation of financial statements that are free from material misstatement, whether due to fraud or error.

In preparing the financial statements, the directors are responsible for assessing the group's and the company's ability to continue as a going concern, disclosing as applicable, matters related to going concern and using the going concern basis of accounting unless the directors either intend to liquidate the group or the company or to cease operations, or have no realistic alternative but to do so.

Auditors' responsibilities for the audit of the financial statements

Our objectives are to obtain reasonable assurance about whether the financial statements as a whole are free from material misstatement, whether due to fraud or error, and to issue an auditors' report that includes our opinion. Reasonable assurance is a high level of assurance, but is not a guarantee that an audit conducted in accordance with ISAs (UK) will always detect a material misstatement when it exists. Misstatements can arise from fraud or error and are considered material if, individually or in the aggregate, they could reasonably be expected to influence the economic decisions of users taken on the basis of these financial statements.

A further description of our responsibilities for the audit of the financial statements is located on the FRC's website at: www.frc.org. uk/auditorsresponsibilities. This description forms part of our auditors' report.

ancial stateme

Use of this report

This report, including the opinions, has been prepared for and only for the company's members as a body in accordance with Chapter 3 of Part 16 of the Companies Act 2006 and for no other purpose. We do not, in giving these opinions, accept or assume responsibility for any other purpose or to any other person to whom this report is shown or into whose hands it may come save where expressly agreed by our prior consent in writing.

Other required reporting

Companies Act 2006 exception reporting

Under the Companies Act 2006 we are required to report to you if, in our opinion:

- We have not received all the information and explanations we require for our audit; or
- Adequate accounting records have not been kept by the company, or returns adequate for our audit have not been received from branches not visited by us; or
- Certain disclosures of directors' remuneration specified by law are not made; or
- The company financial statements and the part of the Directors' remuneration report to be audited are not in agreement with the accounting records and returns.

We have no exceptions to report arising from this responsibility.

Appointment

Following the recommendation of the Audit Committee, we were appointed by the members on 23 September 2015 to audit the financial statements for the year ended 30 June 2016 and subsequent financial periods. The period of total uninterrupted engagement is two years, covering the years ended 30 June 2016 and 30 June 2017.

Ian Chambers (Senior Statutory Auditor)

for and on behalf of PricewaterhouseCoopers LLP Chartered Accountants and Statutory Auditors London 26 July 2017

- The maintenance and integrity of the Diageo plc website is the
 responsibility of the directors; the work carried out by the auditors
 does not involve consideration of these matters and, accordingly,
 the auditors accept no responsibility for any changes that may
 have occurred to the financial statements since they were initially
 presented on the website.
- Legislation in the UK governing the preparation and dissemination of financial statements may differ from legislation in other jurisdictions.

Consolidated income statement

	Notes	Year ended 30 June 2017 £ million	Year ended 30 June 2016 £ million	Year ended 30 June 2015 £ million
Sales	2	18,114	15,641	15,966
Excise duties	3	(6,064)	(5,156)	(5,153)
Net sales	2	12,050	10,485	10,813
Cost of sales	3	(4,680)	(4,251)	(4,610)
Gross profit		7,370	6,234	6,203
Marketing	3	(1,798)	(1,562)	(1,629)
Other operating expenses	3	(2,013)	(1,831)	(1,777)
Operating profit		3,559	2,841	2,797
Non-operating items	4	20	123	373
Finance income	5	235	262	244
Finance charges	5	(564)	(589)	(656)
Share of after tax results of associates and joint ventures	6	309	221	175
Profit before taxation		3,559	2,858	2,933
Taxation	7	(732)	(496)	(466)
Profit from continuing operations		2,827	2,362	2,467
Discontinued operations	8	(55)	_	-
Profit for the year		2,772	2,362	2,467
Attributable to: Equity shareholders of the parent company – continuing operations		2,717	2,244	2,381
Equity shareholders of the parent company – discontinued operations		(55)	_	_
Non-controlling interests – continuing operations		110	118	86
		2,772	2,362	2,467
Weighted average number of shares		million	million	million
Shares in issue excluding own shares		2,512	2,508	2,505
Dilutive potential ordinary shares		11	10	12
		2,523	2,518	2,517
Basic earnings per share		pence	pence	pence
Continuing operations		108.2	89.5	95.0
Discontinued operations		(2.2)	-	-
		106.0	89.5	95.0
Diluted earnings per share				
Continuing operations		107.7	89.1	94.6
Discontinued operations		(2.2)		_
		105.5	89.1	94.6

The accompanying notes are an integral part of these consolidated financial statements.

Consolidated statement of comprehensive income

 $\label{prop:consolidated} Financial \ statements \ of the \ group: Consolidated \ statement \ of \ comprehensive \ income$

	Year ended 30 June 2017 £ million	Year ended 30 June 2016 £ million	Year ended 30 June 2015 £ million
Other comprehensive income			
Items that will not be recycled subsequently to the income statement			
Net remeasurement of post employment plans			
- group	649	(851)	125
– associates and joint ventures	(8)	(4)	(10)
– non-controlling interests	3	(1)	(2)
Tax on post employment plans	(122)	166	(11)
	522	(690)	102
Items that may be recycled subsequently to the income statement			
Exchange differences on translation of foreign operations			
- group	105	1,217	(345)
– associates and joint ventures	120	325	(205)
– non-controlling interests	35	176	56
Net investment hedges	(224)	(843)	269
Exchange loss recycled to the income statement		(1 - 7)	
– on translation of foreign operations	_	133	88
- on net investment hedges	_	(82)	
Tax on exchange differences – group	(2)	(8)	30
Tax on exchange differences – non-controlling interests	_	4	
Effective portion of changes in fair value of cash flow hedges			
– (losses)/gains taken to other comprehensive income – group	(34)	28	(40)
- gains/(losses) taken to other comprehensive income – associates and joint ventures	5	3	(6)
- recycled to income statement	101	(145)	(58)
Tax on effective portion of changes in fair value of cash flow hedges	(3)	3	18
Fair value movements on available-for-sale investments	(-/		
– gains taken to other comprehensive income – group	_	4	11
– gains taken to other comprehensive income – non-controlling interests	_	4	9
– recycled to income statement – group	_	(15)	_
- recycled to income statement – non-controlling interests	_	(13)	_
Tax on available-for-sale fair value movements	_	4	(4)
Hyperinflation adjustment	47	6	18
Tax on hyperinflation adjustment	(21)	(2)	
<u> </u>	129	799	(159)
Other comprehensive profit/(loss), net of tax, for the year	651	109	(57)
Profit for the year	2,772	2,362	2,467
Total comprehensive income for the year	3,423	2,471	2,410
Attuibutable to			
Attributable to: Equity shareholders of the parent company – continuing operations	2 220	2,183	2 261
	3,330	2,183	2,261
Equity shareholders of the parent company – discontinued operations	(55)	- 200	140
Non-controlling interests	148	288	149
Total comprehensive income for the year	3,423	2,471	2,410

The accompanying notes are an integral part of these consolidated financial statements.

Consolidated balance sheet

			30 June 2017		30 June 2016
	Notes	£ million	£ million	£ million	£ million
Non-current assets					
Intangible assets	10	12,566		12,370	
Property, plant and equipment	11	4,014		3,881	
Biological assets		21		10	
Investments in associates and joint ventures	6	2,824		2,528	
Other investments	12	31		31	
Other receivables	14	58		46	
Other financial assets	15	267		420	
Deferred tax assets	7	134		298	
Post employment benefit assets	13	281		55	
			20,196		19,639
Current assets					
Inventories	14	4,788		4,579	
Trade and other receivables	14	2,592		2,686	
Assets held for sale		_		3	
Other financial assets	15	81		495	
Cash and cash equivalents	16	1,191		1,089	
·		·	8,652	·	8,852
Total assets			28,848	_	28,491
Current liabilities					
Borrowings and bank overdrafts	16	(2,459)		(2,058)	
Other financial liabilities	15	(215)		(280)	
Trade and other payables	14	(3,563)		(3,372)	
Corporate tax payable		(294)		(340)	
Provisions	14	(129)		(137)	
			(6,660)		(6,187)
Non-current liabilities					
Borrowings	16	(6,583)		(8,071)	
Other financial liabilities	15	(383)		(500)	
Other payables	14	(24)		(70)	
Provisions	14	(286)		(253)	
Deferred tax liabilities	7	(2,112)		(1,982)	
Post employment benefit liabilities	13	(772)		(1,248)	
			(10,160)		(12,124)
Total liabilities			(16,820)		(18,311)
Net assets			12,028		10,180
Equity					
Share capital	17	797		797	
Share premium		1,348		1,347	
Other reserves		2,693		2,625	
Retained earnings		5,475		3,761	
Equity attributable to equity shareholders of the parent company			10,313		8,530
Non-controlling interests	17		1,715		1,650
Total equity			12,028	_	10,180

The accompanying notes are an integral part of these consolidated financial statements.

These consolidated financial statements were approved by a duly appointed and authorised committee of the Board of Directors on 26 July 2017 and were signed on its behalf by Ivan Menezes and Kathryn Mikells, Directors.

Consolidated statement of changes in equity

Financial statements of the group: Consolidated statement of changes in equity

					F	Retained earnir	ngs/(deficit)			
	Share capital £ million	Share premium £ million	Capital redemption reserve £ million	Hedging and exchange reserve £ million	Own shares £ million	Other retained earnings £ million	Total £ million	Equity attributable to parent company shareholders £ million	Non- controlling interests £ million	Total equity £ million
At 30 June 2014	797	1,345	3,146	(903)	(2,280)	4,718	2,438	6,823	767	7,590
Profit for the year	-	-	-	-	_	2,381	2,381	2,381	86	2,467
Other comprehensive income	_	_	_	(249)	_	129	129	(120)	63	(57)
Employee share schemes	_	_	_	_	52	(58)	(6)	(6)	_	(6)
Share-based incentive plans	_	_	_	_	_	35	35	35	_	35
Share-based incentive plans in respect of associates	_	-	-	_	_	2	2	2	_	2
Tax on share-based incentive plans	_	_	_	_	_	4	4	4	-	4
Shares issued	-	1	-	_	-	-	-	1	_	1
Acquisitions	-	_	_	_	-	-	-	_	641	641
Change in fair value of put options	_	_	_	_	-	(9)	(9)	(9)	_	(9)
Disposal of non-controlling interests	_	-	-	_	_	1	1	1	=	1
Dividends paid	=	-		=	=	(1,341)	(1,341)	(1,341)	(72)	(1,413)
At 30 June 2015	797	1,346	3,146	(1,152)	(2,228)	5,862	3,634	7,771	1,485	9,256
Profit for the year	_	_	_	_	_	2,244	2,244	2,244	118	2,362
Other comprehensive income	_	_	_	631	-	(692)	(692)	(61)	170	109
Employee share schemes	_	-	_	_	39	(38)	1	1	-	1
Share-based incentive plans	_	_	_	_	_	29	29	29	_	29
Share-based incentive plans in respect of associates	_	-	-	_	-	1	1	1	_	1
Tax on share-based incentive plans	_	_	_	_	_	10	10	10	_	10
Shares issued		1	_		_			1		1
Disposal of non-controlling interests	_	_	_	_	_	_	_	_	(24)	(24)
Purchase of non-controlling interests	_	_	_	_	_	(18)	(18)	(18)	(3)	(21)
Purchase of rights issue of non- controlling interests	_	_	_	_	_	(5)	(5)	(5)	5	_
Dividends paid				_	_	(1,443)	(1,443)	(1,443)	(101)	(1,544)
At 30 June 2016	797	1,347	3,146	(521)	(2,189)	5,950	3,761	8,530	1,650	10,180
Profit for the year	-	-	-	-	-	2,662	2,662	2,662	110	2,772
Other comprehensive income	-	-	-	68	-	545	545	613	38	651
Employee share schemes	_	_	_	_	13	(23)	(10)	(10)	_	(10)
Share-based incentive plans	_	_	_	_	_	34	34	34	_	34
Share-based incentive plans in respect of associates	_	-	-	-	_	3	3	3	-	3
Tax on share-based incentive plans	_	-	_	-	-	12	12	12	_	12
Shares issued	-	1	-	-	-	-	-	1	-	1
Purchase of non-controlling interest by associates	_	_	_	_	_	(5)	(5)	(5)	_	(5)
Change in fair value of put option	-	-	-	-	-	(12)	(12)	(12)	-	(12)
Dividends paid	-	-	_	-	-	(1,515)	(1,515)	(1,515)	(83)	(1,598)
At 30 June 2017	797	1,348	3,146	(453)	(2,176)	7,651	5,475	10,313	1,715	12,028

The accompanying notes are an integral part of these consolidated financial statements.

Consolidated statement of cash flows

Notes £ million £	£ million
Profit for the year 2,772 2,362 2,467 Discontinued operations 55 - - - Taxation 732 496 466 Share of after tax results of associates and joint ventures (309) (221) (175) Net finance charges 329 327 412 Non-operating items (20) (123) (373) Operating profit 3,559 2,841 Increase in inventories (159) (95) (204) Decrease/(increase) in trade and other receivables 89 (86) 274	2,797
Discontinued operations 55 - - Taxation 732 496 466 Share of after tax results of associates and joint ventures (309) (221) (175) Net finance charges 329 327 412 Non-operating items (20) (123) (373) Operating profit 3,559 2,841 Increase in inventories (159) (95) (204) Decrease/(increase) in trade and other receivables 89 (86) 274	2,797
Taxation 732 496 466 Share of after tax results of associates and joint ventures (309) (221) (175) Net finance charges 329 327 412 Non-operating items (20) (123) (373) Operating profit 3,559 2,841 Increase in inventories (159) (95) (204) Decrease/(increase) in trade and other receivables 89 (86) 274	2,797
Share of after tax results of associates and joint ventures (309) (221) (175) Net finance charges 329 327 412 Non-operating items (20) (123) (373) Operating profit 3,559 2,841 Increase in inventories (159) (95) (204) Decrease/(increase) in trade and other receivables 89 (86) 274	2,797
Net finance charges 329 327 412 Non-operating items (20) (123) (373) Operating profit 3,559 2,841 Increase in inventories (159) (95) (204) Decrease/(increase) in trade and other receivables 89 (86) 274	2,797
Net finance charges 329 327 412 Non-operating items (20) (123) (373) Operating profit 3,559 2,841 Increase in inventories (159) (95) (204) Decrease/(increase) in trade and other receivables 89 (86) 274	2,797
Operating profit 3,559 2,841 Increase in inventories (159) (95) (204) Decrease/(increase) in trade and other receivables 89 (86) 274	2,797
Increase in inventories (159) (95) (204) Decrease/(increase) in trade and other receivables 89 (86) 274	2,797
Increase in inventories (159) (95) (204) Decrease/(increase) in trade and other receivables 89 (86) 274	
Increase in trade and other payables and provisions 221 128 47	
Net decrease/(increase) in working capital 151 (53)	117
Depreciation, amortisation and impairment 361 473 440	
Dividends received 223 173 183	
Post employment payments less amounts included in operating profit (111) (59) (70)	
Other items (6) (15) (11)	
467 572	542
Cash generated from operations 4,177 3,360	3,456
Interest received 180 174 183	3,130
Interest paid (493) (479) (599)	
Taxation paid (732) (507) (489)	
(1,045) (812)	(905)
Net cash from operating activities 3,132 2,548	2,551
Cash flows from investing activities	
Disposal of property, plant and equipment and computer software 46 57 52	
Purchase of property, plant and equipment and computer software (518) (506) (638)	
Movements in loans and other investments 3 (2) (2)	
Sale of businesses 9 (52) 1,062 978	
Acquisition of businesses 9 (31) (15) (1,284)	
Net cash (outflow)/inflow from investing activities (552) 596	(894)
Cash flows from financing activities	
Proceeds from issue of share capital 1 1 1	
Net purchase of own shares for share schemes (41) (1) (8)	
Dividends paid to non-controlling interests (83) (101) (72)	
Disposal of non-controlling interests – 1	
Purchase of shares of non-controlling interests 9 – (21) –	
Proceeds from bonds 16 - 791	
Repayment of bonds 16 (1,234) (1,003) (1,492)	
Net movements on other borrowings 16 414 (233) 386	
Equity dividends paid 17 (1,515) (1,443) (1,341)	
Net cash outflow from financing activities (2,458) (2,801)	(1,734)
Net increase/(decrease) in net cash and cash equivalents 16 122 343	(77)
Exchange differences (14) 84	(73)
Net cash and cash equivalents at beginning of the year 809 382	532
Net cash and cash equivalents at end of the year 917 809	382
Net cash and cash equivalents consist of:	
Cash and cash equivalents 16 1,191 1,089	472
Bank overdrafts 16 (274) (280)	(90)
917 809	382

The accompanying notes are an integral part of these consolidated financial statements.

Accounting information and policies

Introduction

This section describes the basis of preparation of the consolidated financial statements and the group's accounting policies that are applicable to the financial statements as a whole. Accounting policies, critical accounting estimates and judgements that are specific to a note are included in the note to which they relate. This section also explains new accounting standards, amendments and interpretations, that the group has adopted in the current financial year or will adopt in subsequent years.

1. Accounting information and policies

(a) Basis of preparation

The consolidated financial statements are prepared in accordance with International Financial Reporting Standards (IFRS) as adopted for use in the European Union (EU) and as issued by the International Accounting Standards Board (IASB). The consolidated financial statements are prepared on a going concern basis under the historical cost convention, unless stated otherwise in the relevant accounting policy.

The preparation of financial statements in conformity with IFRS requires management to make estimates and assumptions that affect the reported amounts of assets and liabilities, the disclosure of contingent assets and liabilities at the date of the financial statements, and the reported amounts of revenues and expenses during the year. Actual results could differ from those estimates.

(b) Going concern

The consolidated financial statements are prepared on a going concern basis.

(c) Consolidation

The consolidated financial statements include the results of the company and its subsidiaries together with the group's attributable share of the results of associates and joint ventures. A subsidiary is an entity controlled by Diageo plc. The group controls an investee when it is exposed, or has rights, to variable returns from its involvement with the investee and has the ability to affect those returns through its power over the investee. Where the group has the ability to exercise joint control over an entity but has rights to specified assets and obligations for liabilities of that entity, the entity is included on the basis of the group's rights over those assets and liabilities.

(d) Foreign currencies

Items included in the financial statements of the group's subsidiaries, associates and joint ventures are measured using the currency of the primary economic environment in which each entity operates (its functional currency). The consolidated financial statements are presented in sterling, which is the functional currency of the parent company.

The income statements and cash flows of non-sterling entities are translated into sterling at weighted average rates of exchange, other than substantial transactions that are translated at the rate on the date of the transaction. Exchange differences arising on the retranslation to closing rates are taken to the exchange reserve.

Assets and liabilities are translated at closing rates. Exchange differences arising on the retranslation at closing rates of the opening balance sheets of overseas entities are taken to the exchange reserve, as are exchange differences arising on foreign currency borrowings and financial instruments designated as net investment hedges, to the extent that they are effective. Tax charges and credits arising on such items are also taken to the exchange reserve. Gains and losses accumulated in the exchange reserve are recycled to the income statement when the foreign operation is sold. Other exchange differences are taken to the income statement. Transactions in foreign currencies are recorded at the rate of exchange at the date of the transaction.

The principal foreign exchange rates used in the translation of financial statements for the three years ended 30 June 2017, expressed in US dollars and euros per £1, were as follows:

	2017	2016	2015
US dollar			
Income statement and cash flows ⁽ⁱ⁾	1.27	1.48	1.57
Assets and liabilities(ii)	1.30	1.33	1.57
Euro			
Income statement and cash flows ⁽ⁱ⁾	1.16	1.34	1.31
Assets and liabilities(ii)	1.14	1.20	1.41

- (i) Weighted average rates
- (ii) Year end rates.

The group uses foreign exchange hedges to mitigate the effect of exchange rate movements. For further information see note 15.

(e) Critical accounting estimates and judgements

The critical accounting policies, which the directors consider are of greater complexity and/or particularly subject to the exercise of judgements, are set out in detail in the relevant notes:

- Exceptional items page 109
- Taxation page 113
- Brands, goodwill and other intangibles page 119
- Post employment benefits page 123
- Contingent liabilities and legal proceedings page 139

Venezuela is a hyper-inflationary economy where the government maintains a regime of strict currency controls with multiple foreign currency rate systems. Access to US dollar on these exchange systems is very limited. The foreign currency denominated transactions and balances of the group's Venezuelan operations are translated into the local functional currency (VEF) at the rate they are expected to be settled, applying the most appropriate official exchange rate. For consolidation purposes, the group converts its Venezuelan operations using management's estimate of the exchange rate that capital and dividend repatriations are expected to be realised. The consolidation exchange rate and the accounting treatment are monitored and reviewed depending on the economic and regulatory developments in the country.

(f) New accounting policies

The following amendments to the accounting standards, issued by the IASB or International Financial Reporting Interpretations Committee (IFRIC) and endorsed by the EU, have been adopted by the group from 1 July 2016 with no impact on the group's consolidated results, financial position or disclosures:

- Amendment to IFRS 7 Applicability of the amendments to IFRS 7 to condensed interim financial statements
- Amendments to IFRS 11 Accounting for Acquisitions of Interests in Joint Operations
- Amendments to IAS 1 Disclosure Initiative
- Amendments to IAS 16 and IAS 38 Clarification of Acceptable Methods of Depreciation and Amortisation
- Amendments to IAS 16 and IAS 41 Agriculture: Bearer Plants
- Amendments to IAS 19 Discount rate: Regional Market Issue
- Amendments to IAS 34 Disclosure of Information, Elsewhere in the Interim Financial Report

The following standards, issued by the IASB and endorsed by the EU, have not yet been adopted by the group:

IFRS 9 – Financial instruments replaces IAS 39 (Financial instruments – Recognition and measurement). The standard covers the classification, measurement and derecognition of financial instruments and applies an approach where the business model of an entity and the cash flows associated with each financial asset defines the classification of the financial instrument. IFRS 9 applies a forward-looking impairment model that will replace the currently applicable incurred loss model. In contrast to the complex and rules based approach of IAS 39, the new hedge accounting requirements will provide an improved link to risk management and treasury operations and will be simpler to apply.

Based on the assessment carried out the group believes that the adoption of IFRS 9, as at 1 July 2017, will not have impact on its consolidated results or financial position and will not require a restatement of comparative figures in the 2018 Annual Report.

IFRS 15 – Revenue from contracts with customers is based on the principle that revenue is recognised when control of goods or services is transferred to the customer and provides a single, principles based five-step model to be applied to all sales contracts. It replaces the separate models for goods, services and construction contracts under current IFRS. It also provides further guidance on the measurement of sales on contracts which have discounts, rebates and consignment inventories.

During the year the group carried out a detailed review of the current recognition criteria for revenue against the requirements of IFRS 15. This review in particular closely examined promotional payments made to customers post the initial sale, the recognition of sales made where a third party manufactures or modifies a product on behalf of Diageo and consignment inventories. Differences in practice across the group were identified but the impact of these changes on the 2017 and 2016 income statements are immaterial and the impact on the balance sheet at 30 June 2017 is not material. Diageo will adopt, as at 1 July 2017, the modified retrospective approach for IFRS 15 in its 2018 financial statements.

Diageo will early adopt IFRS 9 and IFRS 15 in the year ending 30 June 2018.

The following standards, issued by the IASB that have not been endorsed by the EU have not been adopted by the group:

IFRS 16 – Leases (effective in the year ending 30 June 2020) sets out the principles for the recognition, measurement, presentation and disclosure of leases for both the lessee and the lessor. It eliminates the classification of leases as either operating leases or finance leases and introduces a single lessee accounting model where the lessee is required to recognise assets and liabilities for all material leases that have a term of greater than a year.

The group is currently considering the implications of IFRS 16 which is expected to have an impact on the group's consolidated results and financial position.

IFRS 17 – Insurance Contracts (effective in the year ending 30 June 2022) is ultimately intended to replace IFRS 4.

Based on a preliminary assessment the group believes that the adoption of IFRS 17 will not have a significant impact on its consolidated results or financial position.

There are a number of amendments and clarifications to IFRS, effective in future years, which are not expected to significantly impact the group's consolidated results or financial position.

Results for the year

Introduction

This section explains the results and performance of the group for the three years ended 30 June 2017. Disclosures are provided for segmental information, operating costs, exceptional items, finance income and charges, the group's share of results of associates and joint ventures, taxation and discontinued operations. For associates, joint ventures and taxation, balance sheet disclosures are also provided in this section.

2. Segmental information

Accounting policies

Sales comprise revenue from the sale of goods, royalties and rents receivable. Revenue from the sale of goods includes excise and other duties which the group pays as principal but excludes duties and taxes collected on behalf of third parties, such as value added tax. Sales are recognised depending upon individual customer terms at the time of despatch, delivery or when the risk of loss transfers. Provision is made for returns where appropriate. Sales are stated net of price discounts, allowances for customer loyalty and certain promotional activities and similar items.

Net sales are sales less excise duties. Diageo incurs excise duties throughout the world. In the majority of countries excise duties are effectively a production tax which becomes payable when the product is removed from bonded premises and is not directly related to the value of sales. It is generally not included as a separate item on external invoices; increases in excise duty are not always passed on to the customer and where a customer fails to pay for product received the group cannot reclaim the excise duty. The group therefore recognises excise duty as a cost to the group.

Advertising costs, point of sale materials and sponsorship payments are charged to marketing in operating profit when the company has a right of access to the goods or services acquired.

Diageo is an international manufacturer and distributor of premium drinks. Diageo also owns a number of investments in associates and joint ventures as set out in note 6.

The segmental information presented is consistent with management reporting provided to the Executive Committee (the chief operating decision maker).

The Executive Committee considers the business principally from a geographical perspective based on the location of third party sales and the business analysis is presented by geographical segment. In addition to these geographical selling segments, a further segment reviewed by the Executive Committee is the International Supply Centre (ISC), which manufactures products for other group companies and includes the production sites in the United Kingdom, Ireland, Italy and Guatemala.

Continuing operations also include the Corporate function. Corporate revenues and costs are in respect of central costs, including finance, marketing, corporate relations, human resources and legal, as well as certain information systems, facilities and

employee costs that are not allocable to the geographical segments or to the ISC. They also include rents receivable and payable in respect of properties not used by the group in the manufacture, sale or distribution of premium drinks and the results of Gleneagles Hotel (disposed on 30 June 2015).

Diageo uses shared services operations, including captive and outsourced centres, to deliver transaction processing activities for markets and operational entities. These centres are located in Hungary, Romania, Kenya, Colombia, the Philippines and India. The captive business service centre in Budapest also performs certain central finance activities, including elements of financial planning and reporting and treasury. The costs of shared service operations are recharged to the regions.

In the year ended 30 June 2017 Diageo changed its internal reporting structure to reflect changes made to management responsibilities. As a result of this change, Lebanon, other Middle East countries and North African countries which were formerly reported in the Asia Pacific and Africa regions respectively are now included in the Europe, Russia and Turkey region. In addition, the results of the Travel Retail operations have been reallocated to the geographical regions to better reflect the region in which the sale to the customer is made. The comparative information has not been restated as the amounts involved are not material.

The segmental information for net sales and operating profit before exceptional items is reported at budgeted exchange rates in line with management reporting. For management reporting purposes the group measures the current year at, and restates the prior year net sales and operating profit to, the current year's budgeted exchange rates. These exchange rates are set prior to the financial year as part of the financial planning process and provide a consistent exchange rate to measure the performance of the business throughout the year. The adjustments required to retranslate the segmental information to actual exchange rates and to reconcile it to the group's reported results are shown in the following tables. The comparative segmental information, prior to retranslation, has not been restated at the current year's budgeted exchange rates but is presented at the budgeted rates for the respective years.

In addition, for management reporting purposes Diageo presents separately the results of acquisitions and disposals completed in the current and prior year from the results of the geographical segments. The impact of acquisitions and disposals on net sales and operating profit is disclosed under the appropriate geographical segments in the following tables at budgeted exchange rates.

(a) Segmental information for the consolidated income statement – continuing operations

	North America £ million	Europe, Russia and Turkey £ million	Africa £ million	Latin America and Caribbean £ million	Asia Pacific £ million	ISC £ million	Eliminate inter- segment sales £ million	Total operating segments £ million	Corporate and other £ million	Total £ million
2017										
Sales	4,725	4,985	2,132	1,303	4,923	1,390	(1,390)	18,068	46	18,114
Net sales										
At budgeted exchange rates ⁽ⁱ⁾	3,523	2,474	1,240	873	1,977	1,418	(1,324)	10,181	39	10,220
Acquisitions and disposals	_	2	15	7	41	_	_	65	_	65
ISC allocation	11	60	4	11	8	(94)	_	_	_	_
Retranslation to actual exchange rates	627	288	297	153	393	66	(66)	1,758	7	1,765
Net sales	4,161	2,824	1,556	1,044	2,419	1,390	(1,390)	12,004	46	12,050
Operating profit/(loss)										
At budgeted exchange rates ⁽ⁱ⁾	1,648	741	159	195	375	116	_	3,234	(169)	3,065
Acquisitions and disposals	_	-	(8)	_	_	_	_	(8)	(1)	(9)
ISC allocation	14	72	5	13	12	(116)	_	_	_	_
Retranslation to actual exchange rates	237	123	62	42	100	-	-	564	(19)	545
Operating profit/(loss) before exceptional items	1,899	936	218	250	487	_	_	3,790	(189)	3,601
Exceptional items	-	(33)	_	-	(9)	-	_	(42)	-	(42)
Operating profit/(loss)	1,899	903	218	250	478	-	_	3,748	(189)	3,559
Non-operating items										20
Net finance charges										(329)
Share of after tax results of associates and joint ventures										
– Moët Hennessy										302
– Other										7
Profit before taxation										3,559

	North America £ million	Europe, Russia and Turkey £ million	Africa £ million	Latin America and Caribbean £ million	Asia Pacific £ million	ISC £ million	Eliminate inter- segment sales £ million	Total operating segments £ million	Corporate and other £ million	Total £ million
2016										
Sales	4,037	4,593	1,875	1,078	4,022	1,355	(1,355)	15,605	36	15,641
Net sales										
At budgeted exchange rates ⁽ⁱ⁾	3,282	2,481	1,286	901	2,114	1,452	(1,373)	10,143	38	10,181
Acquisitions and disposals	106	75	74	59	9	-	-	323	-	323
ISC allocation	10	50	4	8	7	(79)	-	-	-	_
Retranslation to actual exchange rates	167	(62)	37	(105)	(54)	(18)	18	(17)	(2)	(19)
Net sales	3,565	2,544	1,401	863	2,076	1,355	(1,355)	10,449	36	10,485
Operating profit/(loss)										
At budgeted exchange rates ⁽ⁱ⁾	1,459	738	212	221	399	112	_	3,141	(149)	2,992
Acquisitions and disposals	24	7	(8)	13	1	_	_	37	-	37
ISC allocation	14	70	6	11	11	(112)	-	-	-	_
Retranslation to actual exchange rates	54	(14)	2	(46)	(16)	_	_	(20)	(1)	(21)
Operating profit/(loss) before exceptional items	1,551	801	212	199	395	_	-	3,158	(150)	3,008
Exceptional items	_	_	_	(118)	(49)	_	_	(167)	_	(167)
Operating profit/(loss)	1,551	801	212	81	346	_	_	2,991	(150)	2,841
Non-operating items										123
Net finance charges										(327)
Share of after tax results of associates and joint ventures										
– Moët Hennessy										217
– Other										4
Profit before taxation										2,858

	North America £ million	Europe, Russia and Turkey £ million	Africa £ million	Latin America and Caribbean £ million	Asia Pacific £ million	ISC £ million	Eliminate inter- segment sales £ million	Total operating segments £ million	Corporate and other £ million	Total £ million
2015										
Sales	3,909	4,683	1,868	1,297	4,129	1,381	(1,381)	15,886	80	15,966
Net sales										
At budgeted exchange rates ⁽ⁱ⁾	3,462	2,666	1,457	1,105	1,291	1,485	(1,413)	10,053	82	10,135
Acquisitions and disposals	25	34	1	26	903	_	_	989	_	989
ISC allocation	9	44	4	8	7	(72)	_	_	_	_
Retranslation to actual exchange rates	(41)	(127)	(47)	(106)	12	(32)	32	(309)	(2)	(311)
Net sales	3,455	2,617	1,415	1,033	2,213	1,381	(1,381)	10,733	80	10,813
Operating profit/(loss)										
At budgeted exchange rates ⁽ⁱ⁾	1,477	779	329	314	303	75	-	3,277	(136)	3,141
Acquisitions and disposals	(3)	12	-	1	49	1	-	60	4	64
ISC allocation	10	47	4	8	7	(76)	-	-	-	-
Retranslation to actual exchange rates	(36)	(34)	(15)	(60)	(3)	-	-	(148)	9	(139)
Operating profit/(loss) before exceptional items	1,448	804	318	263	356	_	_	3,189	(123)	3,066
Exceptional items	(28)	(20)	(7)	(5)	(193)	(6)	-	(259)	(10)	(269)
Operating profit/(loss)	1,420	784	311	258	163	(6)	_	2,930	(133)	2,797
Non-operating items										373
Net finance charges										(412)
Share of after tax results of associates and joint ventures										
– Moët Hennessy										164
– Other										11
Profit before taxation										2,933

⁽i) These items represent the IFRS 8 performance measures for the geographical and ISC segments.

(b) Other segmental information

	North America £ million	Europe, Russia and Turkey £ million	Africa £ million	Latin America and Caribbean £ million	Asia Pacific £ million	ISC £ million	Corporate and other £ million	Total £ million
2017								
Capital expenditure	112	27	126	34	48	125	46	518
Depreciation and intangible asset amortisation	(41)	(21)	(77)	(7)	(42)	(107)	(66)	(361)
2016								
Capital expenditure	105	29	107	20	52	150	43	506
Depreciation and intangible asset amortisation	(39)	(21)	(83)	(10)	(35)	(106)	(61)	(355)
Exceptional accelerated depreciation and impairment	_	-	_	(14)	_	(8)	_	(22)
Exceptional impairment of intangible assets	=	-	-	(104)	-	-	-	(104)
2015								
Capital expenditure	95	34	140	53	42	233	41	638
Depreciation and intangible asset amortisation	(38)	(24)	(93)	(15)	(37)	(102)	(62)	(371)
Exceptional accelerated depreciation and impairment	(22)	-	_	(1)	_	_	-	(23)
Exceptional impairment of associate	-	-	_	_	(41)	_	_	(41)
Exceptional accelerated amortisation	_	_	_	_	_	_	(5)	(5)

⁽¹⁾ The net sales figures for ISC reported to the Executive Committee primarily comprise inter-segment sales and these are eliminated in a separate column in the above segmental analysis. Apart from sales by the ISC segment to the other operating segments, inter-segmental sales are not material.

⁽²⁾ The group's net finance charges are managed centrally and are not attributable to individual operating segments.

⁽³⁾ Approximately 40% of annual net sales occur in the last four months of each calendar year.

(c) Category and geographical analysis

	Category analysis						Geograph	nic analysis				
	Spirits £ million	Beer £ million	Wine £ million	Ready to drink £ million	Other ^{(iv} £ million	Total £ million	Great Britain £ million	United States £ million	Nether- lands £ million	India £ million	Rest of World £ million	Total £ million
2017												
Sales ⁽ⁱ⁾	14,241	2,635	81	854	303	18,114	1,558	4,366	62	3,070	9,058	18,114
Non-current assets(ii), (iii)	-	-	-	_	_	-	1,678	4,012	2,392	4,009	7,410	19,501
2016												
Sales ⁽ⁱ⁾	11,993	2,486	265	726	171	15,641	1,672	3,729	56	2,465	7,719	15,641
Non-current assets(ii), (iii)	-	-	-	-	-	-	1,679	3,859	2,350	3,764	7,224	18,876
2015												
Sales ⁽ⁱ⁾	12,052	2,562	479	703	170	15,966	1,765	3,592	54	2,463	8,092	15,966
Non-current assets(ii), (iii)	-	-	_	_	_	-	1,654	3,340	2,196	3,439	6,588	17,217

- (i) The geographical analysis of sales is based on the location of third party customers.
- (ii) The geographical analysis of non-current assets is based on the geographical location of the assets and comprises intangible assets, property, plant and equipment, biological assets, investments in associates and joint ventures, other investments and non-current other receivables.
- (iii) The management information provided to the chief operating decision maker does not include an analysis of assets and liabilities by category and therefore is not disclosed.
- (iv) In the year ended 30 June 2017 'Other' includes the group's sorghum beer business which was in prior years reported in 'Beer'

3. Operating costs

	2017 £ million	2016 £ million	2015 £ million
Excise duties	6,064	5,156	5,153
Cost of sales	4,680	4,251	4,610
Marketing	1,798	1,562	1,629
Other operating expenses	2,013	1,831	1,777
	14,555	12,800	13,169
Comprising:			
Excise duties – Great Britain	774	853	862
– United States	558	468	450
– India	2,073	1,588	1,472
– Other	2,659	2,247	2,369
Increase in inventories	(146)	(100)	(200)
Raw materials and consumables	2,813	2,548	2,725
Marketing	1,798	1,562	1,629
Other external charges	2,124	1,767	2,017
Staff costs	1,583	1,475	1,433
Depreciation, amortisation and impairment	361	473	440
Gains on disposal of properties	(7)	(39)	(26)
Net foreign exchange (gains)/losses	(16)	1	13
Other operating income ⁽ⁱ⁾	(19)	(43)	(15)
	14,555	12,800	13,169

⁽i) In the year ended 30 June 2016 Diageo sold 8.5 million shares in United Breweries Limited resulting in a gain of £28 million.

(a) Other external charges

Other external charges include operating lease rentals for plant and equipment of £20 million (2016 – £29 million; 2015 – £29 million), other operating lease rentals (mainly properties) of £96 million (2016 – £72 million; 2015 – £87 million), research and development expenditure in respect of new drinks products and package design in the year leading up to product launch of £33 million (2016 – £28 million; 2015 – £26 million) and maintenance and repairs of £100 million (2016 – £91 million; 2015 – £95 million).

(b) Auditor fees

Other external charges include the fees of the principal auditor of the group, PricewaterhouseCoopers LLP and its affiliates (PwC) are analysed below.

PwC was appointed as the group's principal auditor for the year ended 30 June 2016. Accordingly, figures in the table below for the year ended 30 June 2015 are in respect of remuneration paid to the previous principal auditor of the group, KPMG LLP.

	2017 £ million	2016 £ million	2015 £ million
Audit of these financial statements	3.1	3.4	3.6
Audit of financial statements of subsidiaries	3.4	2.3	2.7
Audit related assurance services ⁽ⁱ⁾	1.6	1.4	1.6
Total audit fees (Audit fees)	8.1	7.1	7.9
Other services relevant to taxation (Tax fees) ⁽ⁱⁱ⁾	0.3	0.5	0.8
Other assurance services (Audit related fees) ⁽ⁱⁱⁱ⁾	0.5	0.4	0.6
All other non-audit fees (All other fees) ^(iv)	0.9	0.9	0.7
	9.8	8.9	10.0

- (i) Audit related assurance services are principally in respect of reporting under section 404 of the US Sarbanes-Oxley Act and the review of the interim financial information.
- (ii) Other services relevant to taxation principally comprise tax advice.
- (iii) Other assurance services comprise the aggregate fees for assurance and related services that are related to the performance of the audit or review of the financial statements and are not reported under 'total audit fees'.
- (iv) All other non-audit fees are principally in respect of immigration and advisory services.
- (1) Disclosure requirements for auditor fees in the United States are different from those required in the United Kingdom. The terminology by category required in the United States is disclosed in brackets in the above table. All figures are the same for the disclosures in the United Kingdom and the United States apart from £0.3 million of the costs for the year ended 2017 provided by PWC (2016 – £0.3 million; £0.4 million for the year 30 June 2015, provided by KPMG) in respect of the review of the interim financial information which would be included in audit related fees in the United States rather than audit fees.

Audit services provided by firms other than PwC for the year ended 30 June 2017 were £0.5 million (2016 – £0.9 million). Audit services provided by firms other than KPMG for the year ended 30 June 2015 were not material. PwC fees for audit services in respect of employee pension plans were £0.3 million for the year ended 30 June 2017 (2016 – £0.2 million). In the year ended 30 June 2015 the KPMG fees for audit services in respect of employee pension plans were £0.4 million.

nancial statemen

(c) Staff costs and average number of employees

	2017 £ million	2016 £ million	2015 £ million
Aggregate remuneration			
Wages and salaries	1,330	1,236	1,180
Share-based incentive plans	34	28	36
Employer's social security	93	85	88
Employer's pension			
 defined benefit plans 	95	99	103
 defined contribution plans 	17	16	15
Other post employment plans	14	11	11
	1,583	1,475	1,433

The average number of employees on a full time equivalent basis (excluding employees of associates and joint ventures) was as follows:

	2017	2016	2015
North America	2,251	2,477	2,748
Europe, Russia and Turkey	4,074	4,164	4,073
Africa	4,898	5,381	4,997
Latin America and Caribbean	2,573	3,013	3,166
Asia Pacific	8,690	9,711	10,520
ISC	4,244	4,188	4,291
Corporate and other	3,703	3,144	3,567
	30,433	32,078	33,362

At 30 June 2017 the group had, on a full time equivalent basis, 30,051 (2016-31,485; 2015-32,409) employees. The average number of employees of the group, including part time employees, for the year was 31,472 (2016-32,969; 2015-34,179).

(d) Exceptional operating items

Included in the table above are exceptional operating items as follows:

	2017 £ million	2016 £ million	2015 £ million
Other external charges	42	49	170
Staff costs			
 Net charge in respect of restructuring programmes 	_	-	30
Depreciation, amortisation and impairment			
– Brand, goodwill and tangible asset impairment	_	118	-
 Accelerated depreciation and amortisation 	_	-	28
– Associate impairment	-	-	41
Total exceptional operating costs (note 4)	42	167	269
Cost of sales	-	-	25
Other operating expenses	42	167	244
Total exceptional operating costs (note 4)	42	167	269

4. Exceptional items

Accounting policies

Critical accounting estimates and judgements

Exceptional items are those that in management's judgement need to be disclosed by virtue of their size or nature. Such items are included within the income statement caption to which they relate, and are separately disclosed in the notes to the consolidated financial statements. It is believed that such classification further helps investors to understand the performance of the group.

Operating items

Exceptional operating items are those that are considered to be material and are part of the operating activities of the group such as impairments of fixed assets, duty settlements, property disposals and changes in post employment plans. Charges in respect of material global restructuring programs were disclosed as exceptional operating items until and including the year ended 30 June 2015.

Non-operating items

Gains and losses on the sale of businesses, brands or distribution rights, step up gains and losses that arise when an investment becomes an associate or an associate becomes a subsidiary and other material, unusual non recurring items, that are not in respect of the production, marketing and distribution of premium drinks, are disclosed as non-operating exceptional items below operating profit in the consolidated income statement.

It is believed that separate disclosure of exceptional items and the classification between operating and non-operating further helps investors to understand the performance of the group.

	2017 £ million	2016 £ million	2015 £ million
Items included in operating profit			
Competition authority investigation in Turkey (a)	(33)	_	_
Customer claim in India (b)	(32)		_
Disengagement agreements relating to United Spirits Limited (c)	23	(49)	_
Brand, goodwill and tangible asset impairment (d)	_	(118)	_
Korea settlement (e)	-	-	(146)
Associate impairment (f)	-	-	(41)
Restructuring programmes (g)	-	-	(82)
	(42)	(167)	(269)
Non-operating items			
Sale of businesses			
Wines in the United States and Percy Fox (h)	20	(191)	_
Argentina (i)	-	(38)	-
South African associate interests (j)	-	(27)	-
Jamaica, Singapore and Malaysia beer interests (k)	_	457	_
Kenya – glass business (CGI) (I)	_	14	_
Gleneagles Hotel (m)	_	_	73
Bushmills (n)	_	_	174
Step ups			
United Spirits Limited (o)	_	_	103
Don Julio (n)	-	_	63
South Africa (p)	-	_	(10)
Other			
Provision for a receivable related to a loan guarantee (q)	_	(92)	_
Guarantee (q)	-	-	(30)
	20	123	373
Exceptional items before taxation	(22)	(44)	104
Items included in taxation (note 7)	4	56	51
Exceptional items in continuing operations	(18)	12	155
Discontinued operations net of taxation (note 8)	(55)	-	-
Total exceptional items	(73)	12	155
Attributable to:			
Equity shareholders of the parent company	(64)	2	156
Non-controlling interests	(9)	10	(1)
Total exceptional items	(73)	12	155

- (a) In the year ended 30 June 2017, TRY150 million (£33 million) was charged to exceptional items in respect of the Turkish Competition Authority investigation into certain of Mey İçki's trading practices in Turkey.
- (b) During the year ended 30 June 2017 United Spirits Limited received a claim, followed by a debit note, from a customer in India in respect of differential pricing charged over a number of years in respect of products sold to that customer primarily for the period prior to the acquisition of United Spirits Limited by Diageo. While challenging the amount of the claim and contesting it, the group has made a provision of INR2,678 million (£32 million) in exceptional items against the current receivable from the customer.
- (c) On 25 February 2016, in relation to an agreement entered into with Dr Vijay Mallya (Dr Mallya) and described further at note 18(d) (25 February Agreement), the group incurred an exceptional operating

charge of £49 million. This included provisions for payments to Dr Mallya of, in aggregate, \$75 million (£53 million) over a five year period in consideration for (i) his resignation and the termination of his appointment and governance rights and his relinquishing of the rights and benefits attached to his position as Chairman and Non-Executive Director of United Spirits Limited (USL); (ii) his agreement to five-year global non-compete (excluding the United Kingdom), non-interference, non-solicitation and standstill undertakings; and (iii) his agreement that he and his affiliates would not pursue any claims against Diageo, USL and their affiliates. Separately, other arrangements entered into on 25 February 2016 resulted in a net gain of £4 million, comprising the gain upon termination of certain other agreements that were the subject of prior provisions, less legal fees directly attributable to the 25 February Agreement. In the year ended 30 June 2016 a payment of \$40 million (£28 million) was made to Dr Mallva as the first instalment due under the 25 February Agreement. In the year ended 30 June 2017 owing to various reasons, including breaches of several provisions of the 25 February 2016 Agreement by Dr Mallya, Diageo believes that it was not liable to pay the \$7 million (£5 million) instalment in February 2017 under that agreement and considers it very unlikely that it will become liable to pay future instalments in subsequent years and accordingly the outstanding provision of \$29 million (£23 million) was credited back to the income statement.

- (d) In the year ended 30 June 2016, an impairment charge in respect of the Ypióca brand and related tangible fixed assets and goodwill allocated to the Paraguay, Uruguay and Brazil (PUB) cash-generating unit of £62 million, £14 million and £42 million, respectively, was charged to other operating expenses. Forecast cash flow assumptions have been reduced principally due to a challenging economic environment in Brazil and significant adverse changes in local tax regulation.
- (e) In the year ended 30 June 2015, £146 million was charged in respect of settlement of several related disputes with the Korean customs authorities regarding the transfer pricing methodology applicable to imported products. Total payments to settle these disputes in 2015 were £74 million as £87 million was paid to the customs authorities prior to 30 June 2014, and was previously accounted for as a receivable from Korean customs.
- (f) In the year ended 30 June 2015, an exceptional impairment charge of £41 million was charged to other operating expenses in respect of the group's 45.56% equity investment in Hanoi Liquor Joint Stock Company.
- (g) There have been a number of restructuring programmes which were all completed by 30 June 2015. The costs incurred in the year ended 30 June 2015 were largely in respect of redundancies and accelerated depreciation and were incurred across all regions.
- (h) On 1 January 2016, Diageo completed the sale of the majority of its wine interests in the United States and its UK based Percy Fox businesses to Treasury Wine Estates. Together with the sale of the group's other wine interests in the United States the transactions resulted in a loss before taxation on disposal of £191 million in the year ended 30 June 2016, including an estimated provision for the settlement of a guarantee given in respect of the lease payments due to Realty Income Corporation, the lessor of the vineyards. The loss was net of an exchange gain of £12 million, in respect of prior years, recycled from other comprehensive income and transaction costs of £8 million.

In the year ended 30 June 2017 the guarantee in respect of the lease payments to Realty Income Corporation was settled and the

working capital on disposal was agreed with Treasury Wine Estates resulting in a net £20 million exceptional gain.

(i) On 29 January 2016, Diageo disposed of its interests in Argentina to Grupo Peñaflor. The transaction resulted in a loss before taxation of £38 million including a cumulative exchange loss of £20 million, in respect of prior years, recycled from other comprehensive income and other directly attributable costs of £7 million.

(j) On 1 December 2015, Diageo disposed of its 42.25% equity interests in DHN Drinks, its 25% equity stake in Sedibeng Breweries Limited and its 15.01% equity stake in Namibia Breweries Limited (South African associate interests) to Heineken. The net cash consideration received was £120 million, which included the repayment of £31 million in respect of loans previously made to DHN Drinks and Sedibeng Breweries Limited. A loss before taxation of £27 million, including a £30 million cumulative exchange loss, in respect of prior years, recycled from other comprehensive income, was accounted for in the income statement.

(k) On 7 October 2015, Diageo disposed of its 57.87% shareholding in D&G (Jamaican Red Stripe business) and its 49.99% stake in GAPL Pte Limited (Singapore and Malaysian beer businesses) to Heineken resulting in a gain before taxation of £457 million. The gain is net of a £13 million cumulative exchange loss, in respect of prior years, recycled from other comprehensive income and transaction costs of £7 million. As part of the transaction, Diageo purchased an additional 20% shareholding in Guinness Ghana Breweries Limited (GGBL) from Heineken which increased Diageo's shareholding in GGBL to 72.42%.

(I) On 30 September 2015, the group completed the disposal of its shareholding in Central Glass Industries Limited (CGI), a Kenyan glass bottle manufacturer.

(m) On 30 June 2015, Diageo completed the disposal of Gleneagles Hotels Limited to the Ennismore group.

(n) On 27 February 2015, the group completed the purchase of the 50% equity interest in Don Julio B.V. that it did not already own (giving Diageo 100% ownership of the brand and production facility) and the Mexican distribution business of Don Julio. As a result of Don Julio becoming a subsidiary of the group a gain of £63 million (net of transaction costs of £7 million) arose, being the difference between the book value of the joint venture prior to the transaction and the fair value of £115 million.

As part of the transaction, Diageo sold its wholly owned subsidiary, The Old Bushmills Distillery Company Limited to the Cuervo group, resulting in a gain of £174 million.

(o) On 2 July 2014, with the completion of a tender offer, the group acquired an additional 26% investment in USL taking its investment to 54.78% (excluding 2.38% owned by the USL Benefit Trust). From 2 July 2014 the group accounted for USL as a subsidiary with a 43.91% non-controlling interest. As a result of USL becoming a subsidiary of the group a gain of £103 million arose, being the difference between the book value of the associate prior to the transaction and its fair value of £982 million. The gain is net of a £79 million cumulative exchange loss recycled from other comprehensive income and £10 million transaction costs.

(p) On 29 May 2015, Diageo acquired the remaining 50% equity stake of one of the group's joint ventures in South Africa. The difference between the fair value and the book value of the 50% that Diageo already owned is disclosed as an exceptional step up loss.

(q) During the year ended 30 June 2016 a guarantee provided by Diageo for a loan of \$135 million (£92 million) given by Standard Chartered Bank (SCB) to Watson Limited was called and \$135 million was paid to SCB. The underlying security package for the loan is currently being contested in court and a provision of \$135 million has been made.

A guarantee of £30 million to Standard Chartered Bank was given for borrowings owed by United Breweries Overseas Limited (UBOL), a subsidiary of United Breweries (Holdings) Limited in April 2012. The borrowings went into default, and the guarantee was called, in May 2015. Whilst Diageo continues to have the benefit of counter-indemnification from UBOL, it does not believe that it is likely to result in meaningful recovery and therefore fully provided for the quaranteed amount in the year ended 30 June 2015.

5. Finance income and charges

Accounting policies

Net interest includes interest income and charges in respect of financial instruments and the results of hedging transactions used to manage interest rate risk.

Finance charges directly attributable to the acquisition, construction or production of a qualifying asset, being an asset that necessarily takes a substantial period of time to get ready for its intended use or sale, are added to the cost of that asset. Borrowing costs which are not capitalised are recognised in the income statement based on the effective interest method. All other finance charges are recognised primarily in the income statement in the year in which they are incurred.

Net other finance charges include items in respect of post employment plans, the discount unwind of long term obligations and hyperinflation charges. The results of operations in hyperinflationary economies are adjusted to reflect the changes in the purchasing power of the local currency of the entity before being translated to sterling.

	2017 £ million	2016 £ million	2015 £ million
Interest income	148	153	162
Fair value gain on interest rate instruments	76	88	61
Total interest income	224	241	223
Interest charge on bank loans and overdrafts	(72)	(67)	(102)
Interest charge on finance leases	(11)	(13)	(17)
Interest charge on all other borrowings	(368)	(379)	(409)
Fair value loss on interest rate instruments	(67)	(91)	(55)
Total interest charges	(518)	(550)	(583)
Net interest charges	(294)	(309)	(360)
Net finance income in respect of post employment plans in surplus (note 13)	2	18	13
Hyperinflation adjustment	9	_	-
Other finance income	_	3	8
Total other finance income	11	21	21
Net finance charge in respect of post employment plans in deficit (note 13)	(27)	(23)	(26)
Unwinding of discounts	(8)	(11)	(14)
Change in financial liability (Level 3)	(8)	_	(13)
Hyperinflation adjustment	-	(1)	(17)
Other finance charges	(3)	(4)	(3)
Total other finance charges	(46)	(39)	(73)
Net other finance charges	(35)	(18)	(52)

6. Investments in associates and joint ventures

Accounting policies

An associate is an undertaking in which the group has a long term equity interest and over which it has the power to exercise significant influence. A joint venture is a joint arrangement whereby the parties that have joint control of the arrangement have rights to the net assets of the arrangement. The group's interest in the net assets of associates and joint ventures is reported in investments in the consolidated balance sheet and its interest in their results (net of tax) is included in the consolidated income statement below the group's operating profit. Investments in associates and joint ventures are reviewed for impairment whenever events or circumstances indicate that the carrying amount may not be recoverable. The impairment review compares the net carrying value with the recoverable amount, where the recoverable amount is the higher of the value in use calculated as the present value of the group's share of the associate's future cash flows and its fair value less costs to sell.

Associates and joint ventures are initially recorded at cost including transaction costs.

Diageo's principal associate at 30 June 2017 was Moët Hennessy (2016 – Moët Hennessy).

Diageo owns 34% of Moët Hennessy, the spirits and wine subsidiary of LVMH Moët Hennessy – Louis Vuitton SA (LVMH). LVMH is based in France and is listed on the Paris Stock Exchange. Moët Hennessy is also based in France and is a producer and exporter of champagne and cognac brands.

A number of joint distribution arrangements have been established with LVMH in Asia Pacific and France, principally covering distribution of Diageo's premium brands of Scotch whisky and gin and Moët Hennessy's premium champagne and cognac brands. Diageo and LVMH have each undertaken not to engage in any champagne or cognac activities competing with those of Moët Hennessy. The arrangements also contain certain provisions for the protection of Diageo as a non-controlling shareholder in Moët Hennessy. The operations of Moët Hennessy in France are conducted through a partnership in which Diageo has a 34% interest and, as a partner, Diageo pays any tax due on its share of the results of the partnership to the tax authorities.

On 7 October 2015, Diageo completed a transaction and disposed of its 57.87% shareholding in D&G (Jamaican Red Stripe business) and its 49.99% stake in GAPL Pte Limited (Singapore and Malaysian beer business) to Heineken. GAPL owns 51% of Guinness Anchor Berhad, operating in Malaysia, which was also disposed of.

On 1 December 2015, the group disposed of its South African associate interests which were accounted for as assets held for sale at 30 June 2015.

Additions in the year ended 30 June 2016 of £28 million include investments made during the year, for which part of the consideration is deferred, in the New World Whisky Distillery Pty Limited and Stauning Whisky Holding ApS in which Diageo acquired equity stakes.

(a) An analysis of the movement in the group's investments in associates and joint ventures is as follows:

	Moët Hennessy £ million	Others £ million	Total £ million
Cost less provisions			
At 30 June 2015	2,010	66	2,076
Exchange differences	318	7	325
Additions	_	28	28
Share of profit after tax	217	4	221
Transfer to asset held for sale ⁽ⁱ⁾	_	3	3
Disposals	_	(18)	(18)
Dividends	(167)	(6)	(173)
Share of tax attributable to shareholders	67	_	67
Other	_	(1)	(1)
At 30 June 2016	2,445	83	2,528
Exchange differences	117	3	120
Additions	_	10	10
Share of profit after tax	302	7	309
Dividends	(218)	(5)	(223)
Share of tax attributable to shareholders	85	-	85
Other	(5)	_	(5)
At 30 June 2017	2,726	98	2,824

- (i) South African associate interests that were disposed of in the year ended 30 June 2016. The businesses were reported as asset held for sale at 30 June 2015.
- (b) Income statement information for the three years ended 30 June 2017 and balance sheet information as at 30 June 2017 and 30 June 2016 of Moët Hennessy is as follows:

	2017 £ million	2016 ⁽ⁱ⁾ £ million	2015 £ million
Sales	4,356	3,491	3,215
Profit for the year	888	638	482
Total comprehensive income	838	509	588

(i) The group has revised the disclosure of the 2016 comparative amounts by decreasing total comprehensive income of Moët Hennessy by £197 million. The revised disclosure is consistent with the current year and 2015 presentation.

Moët Hennessy prepares its financial statements under IFRS as endorsed by the EU in euros to 31 December each year. The results are adjusted for alignment to Diageo accounting policies and are a major part of the Wines & Spirits division of LVMH. The results are translated at £1 = €1.16 (2016 – £1 = €1.34; 2015 – £1 = €1.31).

	2017 £ million	2016 £ million
Non-current assets	4,160	3,832
Current assets	6,897	6,277
Total assets	11,057	10,109
Non-current liabilities	(973)	(1,009)
Current liabilities	(2,067)	(1,907)
Total liabilities	(3,040)	(2,916)
Net assets	8,017	7,193

- Including acquisition fair value adjustments principally in respect of Moët Hennessy's brands and translated at £1 = €1.14 (2016 - £1 = €1.20).
- (c) Information on transactions between the group and its associates and joint ventures is disclosed in note 20.
- (d) Investments in associates and joint ventures comprise the cost of shares less goodwill written off on acquisitions prior to 1 July 1998 of £1,196 million (2016 £1,132 million), plus the group's share of post acquisition reserves of £1,628 million (2016 £1,396 million).
- (e) The associates and joint ventures have not reported any material contingent liabilities in their latest financial statements.

7. Taxation

Accounting policies

Current tax is based on taxable profit for the year. Taxable profit is different from accounting profit due to temporary differences between accounting and tax treatments, and due to items that are never taxable or tax deductible. Tax benefits are not recognised unless it is probable that the tax positions are sustainable. Once considered to be probable, tax benefits are reviewed each year to assess whether a provision should be taken against full recognition of the benefit on the basis of potential settlement through negotiation and/or litigation. Tax provisions are included in current liabilities. Interest and penalties on tax liabilities are provided for in the tax charge.

Full provision for *deferred tax* is made for temporary differences between the carrying value of assets and liabilities for financial reporting purposes and their value for tax purposes. The amount of deferred tax reflects the expected recoverable amount and is based on the expected manner of recovery or settlement of the carrying amount of assets and liabilities, using the basis of taxation enacted or substantively enacted by the balance sheet date. Deferred tax assets are not recognised where it is more likely than not that the assets will not be realised in the future. No deferred tax liability is provided in respect of any future remittance of earnings of foreign subsidiaries where the group is able to control the remittance of earnings and it is probable that such earnings will not be remitted in the foreseeable future, or where no liability would arise on the remittance.

Critical accounting estimates and judgements

The group is required to estimate the corporate tax in each of the many jurisdictions in which it operates. The recognition of tax benefits and assessment of provisions against tax benefits requires management estimate and judgement. In particular the group is routinely subject to tax audits in many jurisdictions, which by their nature are often complex and can take several years to resolve. Provisions are based on management's interpretation of country specific tax law and the likelihood of settlement. However the actual tax liabilities could differ from the provision and in such event the group would be required to make an adjustment in a subsequent period which could have a material impact on the group's profit for the year.

The evaluation of deferred tax assets recoverability requires judgements to be made regarding the availability of future taxable income.

(a) Analysis of taxation charge for the year

	United Kingdom				Rest of world			Total	
	2017 £ million	2016 £ million	2015 £ million	2017 £ million	2016 £ million	2015 £ million	2017 £ million	2016 £ million	2015 £ million
Current tax									
Current year	50	61	75	541	515	381	591	576	456
Adjustments in respect of prior years	4	_	-	16	63	(15)	20	63	(15)
	54	61	75	557	578	366	611	639	441
Deferred tax									
Origination and reversal of temporary differences	40	26	(7)	94	(109)	11	134	(83)	4
Changes in tax rates	5	6	-	(14)	1	(1)	(9)	7	(1)
Adjustments in respect of prior years	13	2	10	(17)	(69)	12	(4)	(67)	22
	58	34	3	63	(177)	22	121	(143)	25
Taxation on profit from continuing operations	112	95	78	620	401	388	732	496	466

(b) Exceptional tax (credits)/charges

The taxation charge includes the following exceptional items:

	2017 £ million	2016 £ million	2015 £ million
Sale of businesses	7	(49)	_
Customer claim in India	(11)	-	_
Brand impairment	-	(10)	=
Disengagement agreements relating to United Spirits Limited	-	3	_
Korea settlement	-	_	(30)
Restructuring	-	=	(21)
	(4)	(56)	(51)

(c) Taxation rate reconciliation and factors that may affect future tax charges

	2017 £ million	2016 £ million	2015 £ million
Profit from continuing operations before taxation	3,559	2,858	2,933
Notional charge at UK corporation tax rate of 19.75% (2016 – 20%; 2015 – 20.75%)	703	571	608
Elimination of notional tax on share of after tax results of associates and joint ventures	(60)	(44)	(36)
Differences in overseas tax rates ⁽ⁱ⁾	162	50	64
Intra-group financing	(64)	(97)	(81)
Non-taxable gains on disposals of businesses	_	(90)	(51)
Step-up gain	_	-	(34)
Other tax rate and tax base differences	(100)	(87)	(95)
Other items not chargeable	(78)	(66)	(89)
Impairment	_	21	9
Non-deductible losses on disposals of businesses	(1)	24	-
Other non-deductible exceptional items	7	31	10
Other items not deductible ⁽ⁱⁱ⁾	156	180	155
Changes in tax rates	(9)	7	(1)
Adjustments in respect of prior years	16	(4)	7
Taxation on profit from continuing operations	732	496	466

⁽i) Differences in overseas tax rates increased mainly due to higher profits in the year ended 30 June 2017 compared with the year ended 30 June 2016 and non-tax deductible losses arising on disposals in the year ended 30 June 2016.

The table above reconciles the notional taxation charge calculated at the UK tax rate, to the actual total tax charge. As a group operating in multiple countries, the actual tax rates applicable to profits in those countries are different from the UK tax rate. The impact is shown in the table above as differences in overseas tax rates. The group's worldwide business leads to the consideration of a number of important factors which may affect future tax charges, such as: the levels and mix of profitability in different jurisdictions, transfer pricing regulations, tax rates imposed and tax regime reforms, acquisitions, disposals, restructuring activities, and settlements or agreements with tax authorities.

The group has a number of ongoing tax audits worldwide for which provisions are recognised based on best estimates and management's judgments concerning the ultimate outcome of the audit. As at 30 June 2017 the ongoing audits that are provided for individually are not expected to result in a material tax liability. The current tax liability of £294 million (2016 – £340 million) includes £287 million (2016 – £249 million) of provisions for tax uncertainties principally in respect of a number of issues in the United States and India.

Significant ongoing changes in the international tax environment and an increase in global tax audit activity means that tax uncertainties and associated risks have been gradually increasing. In the medium term, these risks could result in an increase in tax liabilities or adjustments to the carrying value of deferred tax assets and liabilities. The group is continuously monitoring the position but it is expected that the tax rate may increase in future years. See note 18 (h).

(d) Deferred tax assets and liabilities

The amounts of deferred tax accounted for in the consolidated balance sheet comprise the following net deferred tax assets/(liabilities):

	Property, plant and equipment £ million	Intangible assets £ million	Post employment plans £ million	Tax losses £ million	Other temporary differences [®] £ million	Total £ million
At 30 June 2015	(124)	(1,898)	81	103	131	(1,707)
Exchange differences	(18)	(283)	28	5	23	(245)
Recognised in income statement – continuing operations	16	(28)	7	(47)	195	143
Recognised in other comprehensive income and equity	_	-	122	1	11	134
Acquisition of businesses	(11)	=	-	-	-	(11)
Sale of businesses	=	1	2	-	(1)	2
Reclassification	11	7	-	(2)	(16)	-
At 30 June 2016	(126)	(2,201)	240	60	343	(1,684)
Exchange differences	6	(51)	5	2	8	(30)
Recognised in income statement – continuing operations	(60)	(25)	(3)	(25)	(8)	(121)
Recognised in other comprehensive income and equity	_	_	(130)	6	(21)	(145)
Discontinued operations	_	_	-	-	2	2
At 30 June 2017	(180)	(2,277)	112	43	324	(1,978)

⁽i) Deferred tax on other temporary differences includes thalidomide provisions, restructuring provisions, share-based payments and intra group sales of products.

⁽ii) Other items not-deductible include irrecoverable withholding tax, controlled foreign companies charge and additional state and local taxes.

After offsetting deferred tax assets and liabilities where appropriate within territories, the net deferred tax liability comprises:

	2017 £ million	2016 £ million
Deferred tax assets	134	298
Deferred tax liabilities	(2,112)	(1,982)
	(1,978)	(1,684)

The deferred tax assets of £134 million includes £63 million (2016 – £223 million) arising in jurisdictions with prior year taxable losses. The majority of the asset is in respect of the United Kingdom and Ireland, where the amounts arose from timing differences on intangible fixed assets and pension funding payments. It is considered more likely than not that there will be sufficient future taxable profits to realise these deferred tax assets, most of which can be carried forward indefinitely.

(e) Unrecognised deferred tax assets

Deferred tax assets have not been recognised in respect of the following tax losses:

	2017 £ million	2016 £ million
Capital losses – indefinite	67	71
Trading losses – indefinite	80	76
Trading losses – expiry dates up to 2026	60	3
	207	150

(f) Unrecognised deferred tax liabilities

UK legislation largely exempts overseas dividends remitted from UK tax. A tax liability is more likely to arise in respect of withholding taxes levied by the overseas jurisdiction. Deferred tax is provided where there is an intention to distribute earnings, and a tax liability arises. It is impractical to estimate the amount of unrecognised deferred tax liabilities in respect of these unremitted earnings.

The aggregate amount of temporary differences in respect of investments in subsidiaries, branches, interests in associates and joint ventures for which deferred tax liabilities have not been recognised is approximately £13.7 billion (2016 – £13.4 billion).

8. Discontinued operations

Accounting policies

Discontinued operations comprise disposal groups where they represent a major line of business or geographical area of operations or business activities that the group no longer participates in or did not form part of the group's operations.

Following an agreement reached in December 2016 with the UK Thalidomide Trust, discontinued operations comprised £55 million (net of deferred tax of £9 million), of additional amounts payable to the Trust, updates to the discount and inflation rates applied to the existing thalidomide provision and legal costs. Cash payments in the year ended 30 June 2017 in respect of the agreement were £31 million.

Operating assets and liabilities

Introduction

This section describes the assets used to generate the group's performance and the liabilities incurred. Liabilities relating to the group's financing activities are included in section 'Risk management and capital structure' and balance sheet information in respect of associates, joint ventures and taxation are covered in section 'Results for the year'. This section also provides detailed disclosures on the group's recent acquisitions and disposals, performance and financial position of its defined benefit post employment plans.

9. Acquisition and sale of businesses and purchase of non-controlling interests

Accounting policies

The consolidated financial statements include the results of the company and its subsidiaries together with the group's attributable share of the results of associates and joint ventures. The results of subsidiaries acquired or sold are included in the income statement from, or up to, the date that control passes.

Business combinations are accounted for using the acquisition method. Identifiable assets, liabilities and contingent liabilities acquired are measured at fair value at acquisition date. The consideration payable is measured at fair value and includes the fair value of any contingent consideration.

On the acquisition of a business, or of an interest in an associate or joint venture, fair values, reflecting conditions at the date of acquisition, are attributed to the net assets including identifiable intangible assets and contingent liabilities acquired. Directly attributable acquisition costs in respect of subsidiary companies acquired are recognised in other external charges as incurred.

The non-controlling interests on the date of acquisition can be measured either at the fair value or at the non-controlling shareholder's proportion of the net fair value of the identifiable assets assumed. This choice is made separately for each acquisition.

Where the group has issued a put option over shares held by a non-controlling interest, the group derecognises the non-controlling interests and instead recognises a contingent deferred consideration liability for the estimated amount likely to be paid to the non-controlling interest on the exercise of those options. Movements in the estimated liability in respect of put options are recognised in retained earnings.

Transactions with non-controlling interests are recorded directly in retained earnings.

For all entities in which the company, directly or indirectly, owns equity a judgement is made to determine whether the investor controls the investee and therefore should fully consolidate the investee. An assessment is carried out to determine whether the group has the exposure or rights to the variable returns of the investee and has the ability to affect those returns through its power over the investee. To establish control an analysis is carried out of the substantive and protective rights that the group and the other investors hold. This assessment is dependent on the activities and purpose of the investee and the rights of the other shareholders, such as which party controls the board, executive committee and material policies of the investee. Determining whether the rights that the group holds are substantive requires management judgement.

Where less than 50% of the equity of an investee is held, and the group holds significantly more voting rights than any other vote holder or organised group of vote holders this may be an indicator of de facto control. An assessment is needed to determine all the factors relevant to the relationship with the investee to ascertain whether control has been established and whether the investee should be consolidated as a subsidiary. Where voting power and returns from an investment are split equally between two entities then the arrangement is accounted for as a joint venture.

On an acquisition fair values are attributed to the assets and liabilities acquired. This may involve material judgement to determine these values.

117

(a) Acquisition of businesses

Fair value of net assets acquired and cash consideration paid in respect of the acquisition of businesses and the purchase of shares of non-controlling interests in the three years ended 30 June 2017 were as follows:

	Net ass	Net assets acquired and consideratio		
	2017 £ million	2016 £ million	2015 £ million	
Brands and other intangibles	-	26	1,941	
Property, plant and equipment	_	_	275	
Biological assets	_	_	5	
Investments	_	_	58	
Inventories	_	_	247	
Assets and liabilities held for sale	_	_	401	
Other working capital	_	-	62	
Current tax	_	(1)	(35)	
Deferred tax	-	(11)	(472)	
Cash	_	_	64	
Borrowings	_	_	(869)	
Post employment benefit liabilities	_	_	(7)	
Fair value of assets and liabilities	-	14	1,670	
Goodwill arising on acquisition	_	(14)	1,419	
Non-controlling interests	_	_	(641)	
Step acquisitions	_	_	(1,113)	
Consideration payable	-	-	1,335	
Satisfied by:				
Cash consideration paid	-	_	1,334	
Deferred/contingent consideration payable	_	-	1	
	_	-	1,335	
Cash consideration paid for investment in USL	-	-	1,118	
Cash consideration paid for investments in other subsidiaries	-	_	216	
Cash consideration paid for investments in associates	6	10	-	
Cash consideration paid in respect of prior year acquisitions	23	4	4	
Capital injection in associates	2	1	21	
Cash acquired	_	_	(64)	
Deposit refunded	_	-	(11)	
Net cash outflow on acquisition of businesses	31	15	1,284	
Purchase of shares of non-controlling interests	_	21		
Total net cash outflow	31	36	1,284	

Prior year acquisitions

In prior years, Diageo has made a number of acquisitions of brands, distribution rights and equity interests in a number of drinks businesses. In the two years ended 30 June 2016 the following acquisitions have been made:

Fair value of net assets acquired

	Cash paid [®] £ million	Brands £ million	Goodwill £ million	Other £ million	Location	Principal brands acquired	Status
United Spirits Limited ⁽ⁱⁱ⁾	1,825	1,683	1,281	(273)	India	McDowell's No.1 whisky, rum and brandy, Black Dog, Signature,	Acquisition of a 54.78% equity interest (excluding 2.38% owned by the USL
13 May 2013						Antiquity and Bagpiper whisky	Benefit Trust) in United Spirits Limited with
to 2 July 2014						and other Indian whisky, brandy and rum products	a 43.91% non-controlling interest. The group consolidated USL from 2 July 2014
Don Julio(iii)	192	220	105	(18)	Mexico	Don Julio tequila	Acquisition of the remaining 50% equity
27 February 2015							interest in Don Julio
Other ^(iv)	67	26	19	(28)			

⁽i) Includes amounts paid in respect of these acquisitions prior to 30 June 2014.

⁽ii) Includes transaction costs of £33 million on the initial acquisition of shares in USL when the investment was accounted for as an associate. In addition to the fair value of net assets acquired, the group recognised a non-controlling interest of £641 million and a step up gain of £192 million.

⁽iii) In addition to the fair value of net assets acquired, the group derecognised an investment in associate of £40 million and recognised a step up gain of £75 million.

⁽iv) Other includes payments made on acquisitions that completed in the two years ended 30 June 2016. Includes acquisitions principally in the United Kingdom and Africa.

(b) Sale of businesses

The sale consideration received and a summary of the net assets disposed of in respect of the sale of businesses were as follows:

	2017 £ million	2016 £ million	2015 £ million
Sale consideration			
Cash received in year	15	1,114	1,001
(Cash)/overdraft disposed of	_	(14)	(17)
Transaction and other directly attributable costs paid	(67)	(38)	(6)
Net cash (paid)/received	(52)	1,062	978
Cash settlement in respect of prior period disposals	52	4	
Deferred consideration (payable)/receivable	(2)	14	(3)
	(2)	1,080	975
Net assets disposed of			
Brands	_	(94)	(144)
Goodwill	_	(36)	(44)
Property, plant and equipment	_	(139)	(118)
Biological assets	_	(70)	_
Investment in associates	_	(18)	_
Assets and liabilities held for sale	_	(113)	(404)
Inventories	_	(294)	(78)
Other working capital	_	(5)	19
Post employment benefit liabilities	_	(1)	10
Current tax	_	1	1
Deferred tax	_	2	33
Borrowings	_	14	_
	_	(753)	(725)
Non-controlling interests	_	24	_
Accelerated depreciation and directly attributable costs payable	_	(85)	(3)
Exchange recycled from other comprehensive income	_	(51)	_
Release of deferred income in respect of finance leases	22	_	_
Gain on disposal before taxation	20	215	247
Taxation	(7)	49	_
Gain on disposal after taxation	13	264	247

In the year ended 30 June 2017 the group settled the guarantee in respect of the sale of Diageo's wine interests in the United States partially offset by the working capital settlement received from Treasury Wine Estates. In the year ended 30 June 2016 the group completed the sale of Diageo's Jamaica, Singapore and Malaysian beer interests to Heineken. The group also completed the sale of its wine interests in the United States and its UK based Percy Fox businesses. In addition, the group disposed of its South African associate interests, its shareholding in Central Glass Industries Limited (CGI), the Bouvet wine business in France and the group's subsidiary in Argentina.

10. Intangible assets

Accounting policies

Acquired intangible assets are held on the consolidated balance sheet at cost less accumulated amortisation and impairment losses. Acquired brands and other intangible assets are initially recognised at fair value when they are controlled through contractual or other legal rights, or are separable from the rest of the business, and the fair value can be reliably measured. Where these assets are regarded as having indefinite useful economic lives, they are not amortised.

Goodwill represents the excess of the aggregate of the consideration transferred, the value of any non-controlling interests and the fair value of any previously held equity interest in the subsidiary acquired over the fair value of the identifiable net assets acquired. Goodwill arising on acquisitions prior to 1 July 1998 was eliminated against reserves, and this goodwill has not been reinstated. Goodwill arising subsequent to 1 July 1998 has been capitalised.

Amortisation and impairment of intangible assets is based on their useful economic lives and are amortised on a straight-line basis over those lives and reviewed for impairment whenever events or circumstances indicate that the carrying amount may not be recoverable. Goodwill and intangible assets that are regarded as having indefinite useful economic lives are not amortised and are reviewed for impairment at least annually or when there is an indication that the assets may be impaired. Impairment reviews compare the net carrying value with the recoverable amount (where recoverable amount is the higher of fair value less cost to sell and value in use). Amortisation and any impairment write downs are charged to other operating expenses in the income statement.

Computer software is amortised on a straight-line basis to estimated residual value over its expected useful life. Residual values and useful lives are reviewed each year. Subject to these reviews, the estimated useful lives are up to eight years.

Critical accounting estimates and judgements

Assessment of the recoverable amount of an intangible asset, the useful economic life of an asset, or that an asset has an indefinite life, requires management estimate and judgement.

Impairment reviews are carried out to ensure that intangible assets, including brands, are not carried at above their recoverable amounts. The tests are dependent on management's estimates and judgements, in particular in relation to the forecasting of future cash flows, the discount rates applied to those cash flows and the expected long term growth rates. Such estimates and judgements are subject to change as a result of changing economic conditions and actual cash flows may differ from forecasts.

	Brands £ million	Goodwill £ million	Other intangibles £ million	Computer software £ million	Total £ million
Cost					
At 30 June 2015	7,755	2,531	1,256	511	12,053
Exchange differences	969	286	216	32	1,503
Sale of businesses	(94)	(36)	_	(1)	(131)
Acquisitions ⁽ⁱ⁾	26	(14)	_	_	12
Other additions	_	=	1	42	43
Other disposals	_	=	(1)	(16)	(17)
At 30 June 2016	8,656	2,767	1,472	568	13,463
Exchange differences	159	24	34	4	221
Additions	_	_	-	47	47
Disposals	_	_	-	(41)	(41)
At 30 June 2017	8,815	2,791	1,506	578	13,690
Amortisation and impairment					
At 30 June 2015	435	10	60	317	822
Exchange differences	80	16	3	23	122
Amortisation for the year	_	-	5	51	56
Exceptional impairment	62	42	-	-	104
Other disposals	_	=	-	(11)	(11)
At 30 June 2016	577	68	68	380	1,093
Exchange differences	9	_	1	3	13
Amortisation for the year	_	_	3	53	56
Disposals	_	_	-	(38)	(38)
At 30 June 2017	586	68	72	398	1,124
Carrying amount			,		
At 30 June 2017	8,229	2,723	1,434	180	12,566
At 30 June 2016	8,079	2,699	1,404	188	12,370
At 30 June 2015	7,320	2,521	1,196	194	11,231

⁽i) Acquisitions in the year ended 30 June 2016 represent the finalisation of the fair values of an acquisition completed in the year ended 30 June 2015.

(a) Brands

At 30 June 2017, the principal acquired brands, all of which are regarded as having indefinite useful economic lives, are as follows:

	Principal markets	2017 £ million	2016 £ million
McDowell's No.1 whisky, rum and brandy	India	1,156	1,086
Crown Royal whisky	United States	1,126	1,101
Captain Morgan	Global	924	903
Smirnoff vodka	Global	634	620
Johnnie Walker whisky	Global	625	625
Windsor Premier whisky	Korea	583	568
Yenì Raki	Turkey	372	446
Shui Jing Fang Chinese white spirit	Greater China	257	256
Signature whisky	India	218	204
Don Julio tequila	United States	216	207
Black Dog whisky	India	184	172
Antiquity whisky	India	180	169
Bell's whisky	United Kingdom	179	179
Seagram's 7 Crown whiskey	United States	171	168
Zacapa rum	Global	147	144
Seagram's VO whisky	United States	146	143
Bagpiper whisky	India	124	117
Gordon's gin	Europe	119	119
Old Parr whisky	Global	101	106
Other brands		767	746
		8,229	8,079

The brands are protected by trademarks, which are renewable indefinitely, in all of the major markets where they are sold. There are not believed to be any legal, regulatory or contractual provisions that limit the useful lives of these brands. The nature of the premium drinks industry is that obsolescence is not a common issue, with indefinite brand lives being commonplace, and Diageo has a number of brands that were originally created more than 100 years ago. Accordingly, the Directors believe that it is appropriate that the brands are treated as having indefinite lives for accounting purposes and are therefore not amortised.

(b) Goodwill

For the purposes of impairment testing, goodwill has been attributed to the following cash-generating units:

	2017 £ million	2016 £ million
North America	207	217
Europe, Russia and Turkey		
– Europe (excluding Russia and Turkey)	154	147
– Turkey	377	452
Africa – Africa Regional Markets	93	96
Latin America and Caribbean – Mexico	103	99
Asia Pacific		
– Greater China	130	130
– India	1,572	1,475
Other cash-generating units	87	83
	2,723	2,699

Goodwill has arisen on the acquisition of businesses and includes synergies arising from cost savings, the opportunity to utilise Diageo's distribution network to leverage marketing of the acquired products and the extension of the group's portfolio of brands in new markets around the world.

(c) Other intangibles

Other intangibles principally comprise distribution rights. Diageo owns the global distribution rights for Ketel One vodka products in perpetuity, and the Directors believe that it is appropriate to treat these rights as having an indefinite life for accounting purposes. The carrying value at 30 June 2017 was £1,385 million (2016 – £1,354 million).

(d) Impairment testing

Impairment tests are performed annually, or more frequently if events or circumstances indicate that the carrying amount may not be recoverable. Recoverable amounts are calculated based on the value in use approach. The value in use calculations are based on discounted forecast cash flows using the assumption that cash flows continue in perpetuity at the terminal growth rate of each country or region. The individual brands and their associated tangible fixed assets are aggregated and tested as a cash-generating unit. Separate tests are carried out for each cash-generating unit (brand and attributable tangible fixed assets) and for each of the 21 markets. The goodwill is attributed to each of the markets that comprise the five geographical regions.

Cash flow

Cash flows are forecast for each cash-generating unit for the financial year, which is approved by management and reflects expectations of sales growth, operating costs and margin, based on past experience and external sources of information.

Discount rate

The discount rates used are the weighted average cost of capital which reflects the returns on government bonds specific to the cash-generating units to which the goodwill is attributed or the countries where the brands are sold or returns on government bonds issued by triple 'A' rated countries with a maturity of ten years, and an equity risk premium adjusted for specific industry. Further risk premiums are applied according to management's assessment of

the risks in respect of the individual cash flows. The group applies post-tax discount rates to post-tax cash flows as the valuation calculated using this method closely approximates to applying pre-tax discount rates to pre-tax cash flows.

Financial statements of the group: Operating assets and liabilities

Long term growth rate, period of growth and terminal growth rate

The terminal growth rates applied at the end of the forecast period are the long term annual inflation rate of the country obtained from external sources adjusted to take into account circumstances specific to the group. For some intangible assets, management expects to achieve growth, driven by Diageo's sales, marketing and distribution expertise, which is significantly in excess of the terminal growth rates for the applicable countries or regions. In these circumstances, the recoverable amount is calculated based on a five-year detailed plan and extended by up to an additional ten years using the annual growth rate of the real gross domestic product (GDP) of the country or region aggregated with its inflation rate, adjusted to take into account circumstances specific to the group. In the calculation of the terminal value, a maximum of the long term annual inflation rate of the country is used as the terminal growth rate.

For goodwill, these assumptions are based on the cashgenerating unit or group of units to which the goodwill is attributed. For brands, they are based on a weighted average taking into account the country or countries where sales are made.

The pre-tax discount rates and terminal growth rates used for impairment testing are as follows:

		2017		2016
	Pre-tax discount rate %	Terminal growth rate %	Pre-tax discount rate %	Terminal growth rate %
North America – United States	10	2	9	2
Europe, Russia and Turkey				
– Europe	8	2	9	2
– Turkey	16	5	16	5
Africa				
– Africa Regional Markets	21	4	22	5
– South Africa	18	5	18	5
Latin America and Caribbean				
– Brazil	15	5	18	5
– Mexico	17	3	18	3
Asia Pacific				
– Korea	8	2	12	3
– Greater China	10	3	12	3
– India	14	6	14	6

In the year ended 30 June 2016, an impairment charge in respect of the Ypióca brand, the related fixed assets and goodwill allocated to the Paraguay, Uruguay and Brazil (PUB) cash-generating unit of £62 million, £14 million and £42 million respectively was charged to other operating expenses.

(e) Sensitivity to change in key assumptions

Impairment testing for the year ended 30 June 2017 has identified the following cash-generating units as being sensitive to reasonably possible changes in assumptions.

The table below shows the headroom at 30 June 2017 and the impairment charge that would be required if the assumptions in the calculation of their value in use were changed:

				10%	
				decrease for	5ppt
		1ppt		India and 20%	decrease in
		decrease in	1ppt		growth rate in
		terminal	increase in	Meta in annual	
	Headroom £ million	growth rate £ million	discount rate £ million	cash flow £ million	2022-2029 ⁽ⁱ⁾ £ million
India	72	(259)	(617)	(449)	(937)
Meta ⁽ⁱⁱ⁾	10	-	_	(53)	_

- (i) As India is a developing market, where the maturity is not expected for a number of years, a specific forecast period was used until 2029. The cumulative effect of the Sppt reduction in the annual growth rate in the forecast period from 2022 to 2029 and the impact on the terminal period is disclosed in the table above.
- (ii) For Meta the only change in the key assumptions considered reasonably possible that would result in an impairment of the brand would be a 20% decrease in annual cash flow.

It remains possible that changes in assumptions could arise in excess of those indicated in the table above.

For all intangibles with an indefinite life, other than the cashgenerating units in the table above, management has concluded that no reasonable possible change in the key assumptions on which it has determined the recoverable amounts would cause their carrying values to exceed their recoverable amounts.

11. Property, plant and equipment

Accounting policies

Land and buildings are stated at cost less accumulated depreciation. Freehold land is not depreciated. Leaseholds are depreciated over the unexpired period of the lease. Other property, plant and equipment are depreciated on a straight-line basis to estimated residual values over their expected useful lives, and these values and lives are reviewed each year. Subject to these reviews, the estimated useful lives fall within the following ranges: buildings – 10 to 50 years; within plant and equipment casks and containers – 15 to 50 years; other plant and equipment – 5 to 25 years; fixtures and fittings – 5 to 10 years; and returnable bottles and crates – 5 to 10 years.

Reviews are carried out if there is an indication that assets may be impaired, to ensure that property, plant and equipment are not carried at above their recoverable amounts.

Government grants

Government grants are not recognised until there is reasonable assurance that the group will comply with the conditions pursuant to which they have been granted and that the grants will be received. Government grants in respect of property, plant and equipment are deducted from the asset that they relate to, reducing the depreciation expense charged to the income statement.

Leases

Where the group has substantially all the risks and rewards of ownership of an asset subject to a lease, the lease is treated as a finance lease. Assets held under finance leases are recognised as assets of the group at their fair value at the inception of the lease. The corresponding liability to the lessor is included in other financial liabilities on the consolidated balance sheet. Lease payments are apportioned between interest expense and a reduction of the lease obligation so as to achieve a constant rate of interest on the remaining balance of the liability. Other leases are treated as operating leases, with payments and receipts taken to the income statement on a straight-line basis over the life of the lease.

	Land and buildings £ million	Plant and equipment £ million	Fixtures and fittings £ million	Returnable bottles and crates £ million	Under construction £ million	Total £ million
Cost						
At 30 June 2015	1,447	3,462	125	464	348	5,846
Exchange differences	107	243	11	37	18	416
Sale of businesses	(119)	(164)	(3)	(18)	(18)	(322)
Additions	30	137	7	23	274	471
Other disposals	(58)	(98)	(22)	(11)	(8)	(197)
Transfers	76	203	4	21	(304)	_
At 30 June 2016	1,483	3,783	122	516	310	6,214
Exchange differences	39	(12)	(1)	(14)	_	12
Additions	39	117	14	28	261	459
Disposals	(28)	(90)	(10)	(24)	(3)	(155)
Transfers	95	160	2	17	(274)	-
At 30 June 2017	1,628	3,958	127	523	294	6,530
Depreciation						
At 30 June 2015	403	1,373	83	293	4	2,156
Exchange differences	36	113	8	25	-	182
Depreciation charge for the year	46	200	12	41	-	299
Exceptional accelerated depreciation and impairment	4	10	=	=	-	14
Non-operating exceptional accelerated depreciation	=	8	=	=	-	8
Sale of businesses	(65)	(105)	(3)	(10)	=	(183)
Other disposals	(24)	(86)	(20)	(9)	(4)	(143)
At 30 June 2016	400	1,513	80	340	_	2,333
Exchange differences	3	(5)	_	(7)	_	(9)
Depreciation charge for the year	57	196	13	39	_	305
Disposals	(12)	(73)	(7)	(21)	_	(113)
At 30 June 2017	448	1,631	86	351	_	2,516
Carrying amount						
At 30 June 2017	1,180	2,327	41	172	294	4,014
At 30 June 2016	1,083	2,270	42	176	310	3,881
At 30 June 2015	1,044	2,089	42	171	344	3,690

- (a) The net book value of land and buildings comprises freeholds of £1,128 million (2016 £1,034 million), long leaseholds of £31 million (2016 £28 million) and short leaseholds of £21 million (2016 £21 million). Depreciation was not charged on £196 million (2016 £203 million) of land.
- (b) At 30 June 2017, tangible fixed assets held under finance leases amounted to £250 million (2016 £264 million), principally in respect of plant and equipment. Depreciation on assets held under finance leases was £15 million (2016 £19 million).
- (c) Property, plant and equipment is net of a government grant of £142 million (2016 £139 million) received in prior years in respect of the construction of a rum distillery in the United States Virgin Islands.

12. Other investments

Accounting policies

Available-for-sale investments are non-derivative financial assets that are either designated as such upon initial recognition or not classified in any of the other financial assets categories. They are included in non-current assets. Subsequent to initial measurement, available-for-sale investments are stated at fair value. Gains and losses arising from the changes in fair value are recognised in other comprehensive income until the investment is disposed of or impaired, when the accumulated gains and losses are recycled to the income statement. Interest and dividends from available-for-sale investments are recognised in the consolidated income statement.

Financial statements of the group: Operating assets and liabilities

Loans receivable are non-derivative financial assets with fixed or determinable payments that are not quoted on an active market. They are subsequently measured at amortised cost using the effective interest method less allowance for impairment. Allowances are made where there is evidence of a risk of non-payment taking into account ageing, previous experience and general economic conditions.

	Loans £ million	Others £ million	Total £ million
Cost less allowances or fair value			
At 30 June 2015	23	86	109
Exchange differences	2	2	4
Additions	95	_	95
Repayments and disposals	(4)	(89)	(93)
Fair value adjustment	-	9	9
Provision charged during the year	(93)	-	(93)
At 30 June 2016	23	8	31
Exchange differences	1	_	1
Additions	2	_	2
Repayments and disposals	(5)	_	(5)
Fair value adjustment	_	2	2
At 30 June 2017	21	10	31

At 30 June 2017, loans comprise £18 million (2016 – £21 million; 2015 £21 million) of loans to customers and other third parties, after allowances of £110 million (2016 - £98 million; 2015 - £7 million), and £3 million (2016 – £2 million; 2015 – £2 million) of loans to associates.

Loans include a loan of \$135 million (£104 million) provided by Standard Chartered Bank (SCB) to Watson Limited and guaranteed by a subsidiary of the group. The loan became due in May 2015 and was paid to SCB by Diageo in January 2016. The amount receivable in respect of the guarantee has been fully provided for.

13. Post employment benefits

Accounting policies

The group's principal pension funds are defined benefit plans. In addition, the group has defined contribution plans, unfunded post employment medical benefit liabilities and other unfunded defined benefit post employment liabilities. For post employment plans, other than defined contribution plans, the amount charged to operating profit is the cost of accruing pension benefits promised to employees over the year, plus any changes arising on benefits granted to members by the group during the year. Net finance charges comprise the net deficit/asset on the plans at the beginning of the year, adjusted for cash flows in the year, multiplied by the discount rate for plan liabilities. The differences between the fair value of the plans' assets and the present value of the plans' liabilities are disclosed as an asset or liability on the consolidated balance sheet. Any differences due to changes in assumptions or experience are recognised in other comprehensive income. The amount of any pension fund asset recognised on the balance sheet is limited to any future refunds from the plan or the present value of reductions in future contributions to the plan.

Contributions payable by the group in respect of defined contribution plans are charged to operating profit as incurred.

Critical accounting estimates and judgements

Application of IAS 19 requires the exercise of estimate and judgement in relation to various assumptions including future pay rises, inflation and discount rates and employee and pensioner demographics.

Diageo determines the assumptions on a country by country basis in conjunction with its actuaries, and believes these assumptions to be in line with best practice, but the application of different assumptions could have a significant effect on the amounts reflected in the income statement, other comprehensive income and balance sheet. There may be also interdependency between some of the assumptions.

(a) Post employment benefit plans

The group operates a number of pension plans throughout the world, devised in accordance with local conditions and practices. The majority of the plans are defined benefit plans and are funded by payments to separately administered trusts or insurance companies. The group also operates a number of plans that are generally unfunded, primarily in the United States, which provide employees post employment medical costs.

The principal plans are in the United Kingdom, Ireland and the United States where benefits are based on employees' length of service and salary at retirement. All valuations were performed by independent actuaries using the projected unit credit method to determine pension costs. The most recent valuations of the significant defined benefit plans were carried out as follows:

Principal plans	Date of valuation
United Kingdom ⁽ⁱ⁾	1 April 2015
Ireland ⁽ⁱⁱ⁾	31 December 2015
United States	1 January 2017

- (i) The Diageo Pension Scheme (the UK Scheme) closed to new members in November 2005 Employees who have joined Diageo in the United Kingdom since the defined benefit scheme closed have been eligible to become members of the Diageo Lifestyle Plan (a cash balance defined benefit pension plan). In 30 June 2017 it was communicated to the current members of the Diageo Pension Scheme that there would be changes to the future benefits earnt by employees from 1 April 2018. The change would impact the service cost for the year ending 30 June 2018 but not the benefits earnt by the members as at 30 June 2017.
- (ii) The Guinness Ireland Group Pension Scheme in Ireland (the Irish Scheme) closed to new members in May 2013. Employees who have joined Diageo in Ireland since the defined benefit scheme closed have been eligible to become members of Diageo administered defined contribution plans.

The assets of the UK and Irish pension plans are held in separate trusts administered by trustees who are required to act in the best interests of the plans' beneficiaries. For the UK Scheme, the trustee is Diageo Pension Trust Limited. As required by legislation, one-third of the directors of the Trust are nominated by the members of the UK Scheme, member nominated directors are appointed from both the pensioner member community and the active member community. For the Irish Scheme Diageo Ireland makes four nominations and appoints three further candidates nominated by representative groupings.

The amounts charged to the consolidated income statement for the group's defined benefit post employment plans and the consolidated statement of comprehensive income for the three years ended 30 June 2017 are as follows:

	2017 £ million	2016 £ million	2015 £ million
Current service cost and administrative expenses	(133)	(112)	(120)
Past service gains	14	1	3
Gains on curtailments and settlements	10	1	3
Charge to operating profit	(109)	(110)	(114)
Net finance charge in respect of post employment plans	(25)	(5)	(13)
Charge before taxation(i)	(134)	(115)	(127)
Actual returns less amounts included in finance income	973	61	411
Experience gains	58	91	103
Changes in financial assumptions	(466)	(1,066)	(400)
Changes in demographic assumptions	86	62	9
Other comprehensive income/(loss)	651	(852)	123
Changes in the surplus restriction	1	=	
Total other comprehensive income/(loss)	652	(852)	123

(i) The charge before taxation comprises:

	2017 £ million	2016 £ million	2015 £ million
United Kingdom	(67)	(50)	(62)
Ireland	(15)	(19)	(22)
United States	(34)	(27)	(24)
Other	(18)	(19)	(19)
	(134)	(115)	(127)

In addition to the charge in respect of defined benefit post employment plans, contributions to the group's defined contribution plans were £17 million (2016 – £16 million; 2015 - £15 million).

The movement in the net deficit for the two years ended 30 June 2017 is set out below:

	Plan assets £ million	Plan liabilities £ million	Net deficit £ million
At 30 June 2015	7,883	(8,140)	(257)
Exchange differences	328	(463)	(135)
Sale of businesses	(38)	37	(1)
Charge before taxation	275	(390)	(115)
Other comprehensive income/(loss) ⁽ⁱ⁾	61	(913)	(852)
Contributions by the group	169	-	169
Employee contributions	6	(6)	_
Benefits paid	(428)	428	_
At 30 June 2016	8,256	(9,447)	(1,191)
Exchange differences	99	(135)	(36)
Charge before taxation	173	(307)	(134)
Other comprehensive income/(loss) ⁽ⁱ⁾	973	(322)	651
Contributions by the group	220	_	220
Employee contributions	8	(8)	_
Benefits paid	(503)	503	_
At 30 June 2017	9,226	(9,716)	(490)

(i) Excludes surplus restriction.

The plan assets and liabilities by type of post employment benefit and country is as follows:

			2016	
	Plan assets £ million	Plan liabilities £ million	Plan assets £ million	Plan liabilities £ million
Pensions				
United Kingdom	6,789	(6,680)	6,047	(6,190)
Ireland	1,663	(1,952)	1,472	(2,149)
United States	522	(516)	474	(508)
Other	178	(215)	194	(240)
Post employment medical	2	(263)	2	(260)
Other post employment	72	(90)	67	(100)
	9,226	(9,716)	8,256	(9,447)

The balance sheet analysis of the post employment plans is as follows:

		2017		2016
	Non- current assets ⁽ⁱ⁾ £ million	Non- current liabilities £ million	Non- current assets ⁽ⁱ⁾ £ million	Non- current liabilities £ million
Funded plans	281	(492)	55	(997)
Unfunded plans	_	(280)	-	(251)
	281	(772)	55	(1,248)

(i) Includes surplus restriction of £1 million (2016 - £2 million).

The disclosures have been prepared in accordance with IFRIC 14. In particular, where the calculation for a plan results in a surplus, the recognised asset is limited to the present value of any available future refunds from the plan or reductions in future contributions to the plan, and any additional liabilities are recognised as required. At this stage, the company does not believe the IASB's proposed amendments to IFRIC 14 will materially affect its ability to recognise these surpluses, but will review this fully once any amendments are finalised.

(b) Principal risks and assumptions

The material post employment plans are not exposed to any unusual, entity specific or scheme specific risks but there are general risks:

Inflation – the majority of the plans' obligations are linked to inflation. Higher inflation will lead to increased liabilities which is partially offset by holdings of inflation linked gilts and swaps and the plans provide for caps on the level of inflationary increases.

Interest rate – The plan liabilities are determined using discount rates derived from yields on AA-rated corporate bonds. A decrease in corporate bond yields will increase plan liabilities though this will be partially offset by an increase in the value of the bonds held by the post employment plans.

Mortality – The majority of the obligations are to provide benefits for the life of the members and their partners, so any increase in life expectancy will result in an increase in the plans' liabilities.

Asset returns – Assets held by the pension plans are invested in a diversified portfolio of equities, bonds and other assets. Volatility in asset values will lead to movements in the net asset/(deficit) reported in the consolidated balance sheet for post employment plans which in addition will also impact the post employment expense in the consolidated income statement.

The following weighted average assumptions were used to determine the group's deficit/surplus in the main post employment plans at 30 June in the relevant year. The assumptions used to calculate the charge/credit in the consolidated income statement for the year ended 30 June are based on the assumptions disclosed as at the previous 30 June.

	United Kingdom				Ireland			United States ⁽ⁱ⁾	
	2017 %	2016 %	2015 %	2017 %	2016 %	2015 %	2017 %	2016 %	2015 %
Rate of general increase in salaries(ii)	4.4	4.0	4.4	3.0	2.8	3.1	_	-	_
Rate of increase to pensions in payment	3.4	3.1	3.4	1.7	1.6	1.7	_	_	_
Rate of increase to deferred pensions	2.2	1.8	2.2	1.6	1.4	1.6	-	-	-
Discount rate for plan liabilities	2.6	2.9	3.8	2.1	1.4	2.6	3.7	3.5	4.3
Inflation – CPI	2.2	1.8	2.2	1.6	1.4	1.6	1.8	1.4	1.7
Inflation – RPI	3.2	2.8	3.2	-	-	-	-	_	-

⁽f) The salary increase assumption in the United States is not a significant assumption as only a minimal amount of members' pension entitlement is dependent on a member's projected final salary.

For the main UK and Irish pension funds, the table below illustrates the expected age at death of an average worker who retires currently at the age of 65, and one who is currently aged 45 and subsequently retires at the age of 65:

	United Kingdom ⁽ⁱ⁾				Ireland ⁽ⁱⁱ⁾			United States	
	2017 Age	2016 Age	2015 Age	2017 Age	2016 Age	2015 Age	2017 Age	2016 Age	2015 Age
Retiring currently at age 65									
Male	86.3	86.4	86.6	86.3	86.2	86.0	85.9	86.3	86.7
Female	88.1	88.3	88.5	89.0	88.9	88.7	87.9	88.3	88.9
Currently aged 45, retiring at age 65									
Male	88.2	88.6	88.8	89.2	89.1	88.9	87.5	88.0	88.4
Female	90.5	91.2	91.4	91.9	91.8	91.6	89.5	89.9	90.6

⁽i) Based on the CMI's latest SAPS mortality tables with scaling factors based on the experience of the plan and where people live, with suitable future improvements.

For the significant assumptions, the following sensitivity analyses give an estimate of the potential impacts on the consolidated income statement for the year ended 30 June 2017 and on the plan liabilities at 30 June 2017:

		Unit	ed Kingdom		Ireland			United States and other	
Benefit/(cost)	Operating profit £ million	Profit after taxation £ million	Plan liabilities ⁽ⁱ⁾ £ million	Operating profit £ million	Profit after taxation £ million	Plan liabilities ⁽ⁱ⁾ £ million	Operating profit £ million	Profit after taxation £ million	Plan liabilities ⁽ⁱ⁾ £ million
Effect of 0.5% increase in discount rate	7	20	559	3	4	161	1	1	34
Effect of 0.5% decrease in discount rate	(8)	(18)	(626)	(3)	(3)	(188)	(1)	(1)	(35)
Effect of 0.5% increase in inflation	(8)	(18)	(508)	(2)	(4)	(141)	(1)	(1)	(13)
Effect of 0.5% decrease in inflation	6	15	438	2	3	103	_	1	12
Effect of one year increase in life expectancy	(1)	(7)	(297)	(1)	(2)	(75)	_	(1)	(25)

 $⁽i) \quad \text{The estimated effect on the liabilities excludes the impact of any interest rate and inflation swaps entered into by the pension plans.}$

⁽ii) The salary increase assumptions include an allowance for age related promotional salary increases

 $⁽ii) \ Based on the '00' series of mortality tables with scaling factors based on the experience of the plan and with suitable future improvements.$

⁽¹⁾ The sensitivity analyses above have been determined based on reasonably possible changes of the respective assumptions and may not be representative of the actual change. Each sensitivity is calculated on a change in the key assumption while holding all other assumptions constant. The sensitivity to inflation includes the impact on all inflation linked assumptions (e.g. pension increases and salary increases where appropriate).

(c) Investment and hedging strategy

The investment strategy for the group's funded post employment plans is decided locally by the trustees of the plan and/or Diageo, as appropriate, and takes account of the relevant statutory requirements. The objective of the investment strategy is to achieve a target rate of return in excess of the movement on the liabilities, while taking an acceptable level of investment risk relative to the liabilities. This objective is implemented by using the funds of the plans to invest in a variety of asset classes that are expected over the long term to deliver a target rate of return. The majority of the investment strategies have significant amounts allocated to equities, with the intention that this will result in the ongoing cost to the group of the post employment plans being lower over the long term, within acceptable boundaries of risk. Significant amounts are invested in bonds in order to provide a natural hedge against

movements in the liabilities of the plans. At 30 June 2017, approximately 38% and 78% (2016 – 27% and 80%) of the UK Scheme's liabilities were hedged against future movements in interest rates and inflation, respectively, through the combined effect of bonds and swaps. At 30 June 2017, approximately 36% and 68% (2016 – 28% and 60%) of the Irish Scheme's liabilities were hedged against future movements in interest rates and inflation, respectively, through the combined effect of bonds and swaps.

The discount rates used are based on the yields of high quality fixed income investments. For the UK plans, which represent approximately 69% of total plan liabilities, the discount rate is determined by reference to the yield curves of AA-rated corporate bonds for which the timing and amount of cash outflows are similar to those of the plans. A similar process is used to determine the discount rates used for the non-UK plans.

An analysis of the fair value of the plan assets is as follows:

	2017				2016			
	United Kingdom £ million	Ireland £ million	United States and other £ million	Total £ million	United Kingdom £ million	Ireland £ million	United States and other £ million	Total £ million
Equities								
Quoted	902	367	296	1,565	992	433	253	1,678
Unquoted and private equity	365	2	19	386	321	3	20	344
Bonds								
Fixed-interest government	193	153	50	396	206	158	46	410
Inflation-linked government	1,036	182	_	1,218	977	178	_	1,155
Investment grade corporate	998	277	337	1,612	980	225	314	1,519
Non-investment grade	230	51	17	298	219	43	12	274
Loan securities	956	222	_	1,178	602	140	_	742
Repurchase agreements	2,812	_	-	2,812	2,000	-	_	2,000
Liability driven investment (LDI)	122	69	-	191	114	24	_	138
Property – unquoted	641	121	1	763	670	108	1	779
Hedge funds	_	151	_	151	_	142	_	142
Interest rate and inflation swaps	(1,440)	41	_	(1,399)	(1,007)	15	_	(992)
Cash and other	(26)	27	54	55	(27)	3	91	67
Total bid value of assets	6,789	1,663	774	9,226	6,047	1,472	737	8,256

(1) The asset classes include some cash holdings that are temporary. This cash is likely to be invested imminently and so has been included in the asset class where it is anticipated to be invested in the long term. (2) Within the Irish Scheme's plan assets above there is £0.5 million (2016 – £0.6 million) invested in the ordinary shares of Diageo plc.

Total cash contributions by the group to all post employment plans in the year ending 30 June 2018 are estimated to be approximately £200 million.

(d) Deficit funding arrangements

UK plans

In the year ended 30 June 2011 the group established a Pension Funding Partnership (PFP) in respect of the UK Scheme. Whisky inventory was transferred into the partnership but the group retains control over the partnership which at 30 June 2017 held inventory with a book value of £532 million (2016 – £607 million). The partnership is fully consolidated in the group financial statements. The UK Scheme has a limited interest in the partnership and, as a partner, is entitled to a distribution from the profits of the partnership which for the year ended 30 June 2017 was £25 million (2016 – £25 million) and is expected to be approximately the same amount for the next seven years.

In 2024 the group will be required, dependent upon the funding position of the UK Scheme at that time, to pay an amount not greater than the actuarial deficit at that time, up to a maximum of

£430 million in cash, to purchase the UK Scheme's interest in the partnership. If the UK Scheme is in surplus at an actuarial triennial valuation without allowing for the value of the PFP, then Diageo can exit the PFP with the agreement of the trustees. The group has also agreed to make conditional contributions if the deficit at the 2018 actuarial triennial valuation is in excess of £84 million. These additional contributions would be payable to the UK Scheme by 31 March 2019, or within one month of completion of the 2018 valuation if later.

Irish plans

The group has also agreed a deficit funding arrangement with the trustees of the Irish Scheme under which it contributes to the Irish Scheme €23 million (£20 million) per annum until the year ending 30 June 2028. The agreement also provides for additional cash contributions into escrow of up to €135 million (£116 million) if the deficit is not reduced at each triennial valuation to agreed limits up to 2027. As part of this funding plan, Diageo has also granted to the Irish Scheme a contingent asset comprising mortgages over certain land and buildings and fixed and floating charges over certain receivables

of the group up to a value of €200 million (£175 million). Following the actuarial triennial valuation as of 31 December 2015, the group made additional cash contributions of €32 million (£28 million) during the year ended 30 June 2017, and has agreed to pay a further €9 million (£8 million) in each of the next two years. The group has also agreed to make conditional payments up to a maximum of €29 million (£25 million) if the deficit on the plan is greater than €232 million (£204 million) at the 2018 actuarial triennial valuation. The conditional payments would be made equally over the three years after the 2018 actuarial triennial valuation has been agreed.

(e) Timing of benefit payments

Financial statements of the group: Operating assets and liabilities

The following table provides information on the timing of the benefit payments and the average duration of the defined benefit obligations and the distribution of the timing of benefit payments:

	United Kingdom		Ireland	Ireland		
	2017 £ million	2016 £ million	2017 £ million	2016 £ million	2017 £ million	2016 £ million
Maturity analysis of benefits expected to be paid						
Within one year	347	272	76	74	57	61
Between 1 to 5 years	1,079	998	374	359	243	175
Between 6 to 15 years	2,800	2,724	742	702	366	387
Between 16 to 25 years	2,511	2,530	701	662	234	266
Beyond 25 years	4,201	4,210	1,170	1,121	198	253
Total	10,938	10,734	3,063	2,918	1,098	1,142
	years	years	years	years	years	years
Average duration of the defined benefit obligation	19	18	19	20	10	11

The projected benefit payments are based on the assumptions underlying the assessment of the obligations, including inflation. They are disclosed undiscounted and therefore appear large relative to the discounted value of the plan liabilities recognised in the consolidated balance sheet. They are in respect of benefits that have accrued at the balance sheet date and make no allowance for any benefits accrued subsequently.

(f) Related party disclosures

Information on transactions between the group and its pension plans is given in note 20.

14. Working capital

Accounting policies

Inventories are stated at the lower of cost and net realisable value. Cost includes raw materials, direct labour and expenses, an appropriate proportion of production and other overheads, but not borrowing costs. Cost is calculated at the weighted average cost incurred in acquiring inventories. Maturing inventories which are retained for more than one year are classified as current assets, as they are expected to be realised in the normal operating cycle.

Trade and other receivables are initially recognised at fair value less transaction costs and subsequently carried at amortised costs less any allowance for discounts and doubtful debts.

Trade and other payables are initially recognised at fair value including transaction costs and subsequently carried at amortised costs.

Provisions are liabilities of uncertain timing or amount. A provision is recognised if, as a result of a past event, the group has a present legal or constructive obligation that can be estimated reliably, and it is probable that an outflow of economic benefits will be required to settle the obligation. Provisions are calculated on a discounted basis. The carrying amounts of provisions are reviewed at each balance sheet date and adjusted to reflect the current best estimate.

(a) Inventories

	2017 £ million	2016 £ million
Raw materials and consumables	327	301
Work in progress	45	49
Maturing inventories	3,820	3,647
Finished goods and goods for resale	596	582
	4,788	4,579

Maturing inventories include whisk(e)y, rum, tequila and Chinese white spirits. The following amounts of inventories are expected to be utilised after more than one year:

	£ million	£ million
Raw materials and consumables	8	27
Maturing inventories	3,194	3,180
	3,202	3,207

Inventories are disclosed net of provisions for obsolescence, an analysis of which is as follows:

	2017 £ million	2016 £ million
Balance at beginning of the year	73	53
Exchange differences	(1)	5
Income statement charge	41	33
Utilised	(25)	(15)
Sale of businesses	_	(3)
	88	73

(b) Trade and other receivables

		2017		2016
	Current assets £ million	Non-current assets £ million	Current assets £ million	Non-current assets £ million
Trade receivables	2,130	-	2,154	1
Interest receivable	19	_	20	-
Other receivables	244	45	281	36
Prepayments	159	13	189	9
Accrued income	40	-	42	-
	2,592	58	2,686	46

At 30 June 2017, approximately 15%, 21% and 12% of the group's trade receivables of £2,130 million are due from counterparties based in the United Kingdom, the United States and India, respectively.

The aged analysis of trade receivables, net of allowances, is as follows:

	2017 £ million	2016 £ million
Not overdue	2,026	2,012
Overdue 1 – 30 days	28	60
Overdue 31 – 60 days	19	25
Overdue 61 – 90 days	11	16
Overdue 91 – 180 days	21	21
Overdue more than 180 days	25	21
	2,130	2,155

Trade and other receivables are disclosed net of allowance for doubtful debts, an analysis of which is as follows:

	2017 £ million	2016 £ million
Balance at beginning of the year	83	71
Exchange differences	(1)	5
Income statement charge	54	15
Written off	(7)	(8)
	129	83

The income statement charge includes £32 million in respect of a claim made by a customer in India. See note 4(b).

(c) Trade and other payables

		2017		2016 ⁽ⁱ⁾
	Current liabilities £ million	Non-current liabilities £ million	Current liabilities £ million	Non-current liabilities £ million
Trade payables	1,365	-	1,088	_
Interest payable	75	-	81	-
Tax and social security excluding income tax	543	2	605	3
Other payables	487	16	508	37
Accruals	1,064	6	1,056	9
Deferred income	29	-	34	21
	3,563	24	3,372	70

⁽i) The group has revised the disclosure of 'trade payables' and 'other payables' as at 30 June 2016 to be consistent with the current year presentation.

Interest payable at 30 June 2017 includes interest on non-derivative financial instruments of £68 million (2016 – £73 million).

(d) Provisions

	Thalidomide £ million	Other £ million	Total £ million
At 30 June 2016	190	200	390
Exchange differences	1	5	6
Provisions charged during the year	64	95	159
Provisions utilised during the year	(40)	(106)	(146)
Transfers	_	(2)	(2)
Unwinding of discounts	8	-	8
At 30 June 2017	223	192	415
Current liabilities	18	111	129
Non-current liabilities	205	81	286
	223	192	415

- (a) Provisions have been established in respect of the discounted value of the group's commitment to the UK and Australian Thalidomide Trusts. These will be utilised over the period of the commitments up to 2037. See note 8.
- (b) The largest items in other provisions at 30 June 2017 are £48 million in respect of employee deferred compensation plans which will be utilised when employees leave the group and £33 million in respect of the Turkish Competition Authority investigation into Mey İçki's trading practices in Turkey.

Risk management and capital structure

Introduction

This section sets out the policies and procedures applied to manage the group's capital structure and the financial risks the group is exposed to. Diageo considers the following components of its balance sheet to be capital: borrowings and equity. Diageo manages its capital structure to achieve capital efficiency, provide flexibility to invest through the economic cycle and give efficient access to debt markets at attractive cost levels.

15. Financial instruments and risk management

Accounting policies

Financial assets and liabilities are initially recorded at fair value including any directly attributable transaction costs. For those financial assets that are not subsequently held at fair value, the group assesses whether there is evidence of impairment at each balance sheet date.

The group classifies its financial assets and liabilities into the following categories: loans and receivables, available-for-sale investments, financial assets and liabilities at fair value through profit and loss and other financial liabilities at amortised cost.

The accounting policies for *available-for-sale investments* and *loans* are described in note 12, for *trade and other receivables* in note 14 and for *cash and cash equivalents* in note 16.

Financial assets and liabilities at fair value through profit or loss include derivative assets and liabilities. Where financial assets or liabilities are eligible to be carried at either amortised cost or fair value the group does not apply the fair value option.

Derivative financial instruments are carried at fair value using a discounted cash flow technique based on market data applied consistently for similar types of instruments. Gains and losses on derivatives that do not qualify for hedge accounting treatment are taken to the income statement as they arise.

Other financial liabilities are carried at amortised cost unless they are part of a fair value hedge relationship. The difference between the initial carrying amount of the financial liabilities and their redemption value is recognised in the income statement over the contractual terms using the effective interest rate method.

Hedge accounting

The group designates and documents certain derivatives as hedging instruments against changes in fair value of recognised assets and liabilities (fair value hedges), highly probable forecast transactions or the cash flow risk from a change in exchange or interest rates (cash flow hedges) and hedges of net investments in foreign operations (net investment hedges). The effectiveness of such hedges is assessed at inception and at least on a quarterly basis, using prospective and retrospective testing. Methods used for testing effectiveness include dollar offset, critical terms, regression analysis and hypothetical derivative method.

Fair value hedges are used to manage the currency and/or interest rate risks to which the fair value of certain assets and liabilities are exposed. Changes in the fair value of the derivatives are recognised in the income statement, along with any changes in the relevant fair value of the underlying hedged asset or liability.

If such a hedge relationship is de-designated, fair value movements on the derivative continue to be taken to the income statement while any fair value adjustments made to the underlying hedged item to that date are amortised through the income statement over its remaining life using the effective interest rate method.

Cash flow hedges are used to hedge the foreign currency risk of highly probable future foreign currency cash flows, as well as the cash flow risk from changes in exchange or interest rates. The effective portion of the gain or loss on the hedges is recognised in other comprehensive income, while any ineffective part is recognised in the income statement. Amounts recorded in other comprehensive income are recycled to the income statement in the same period in which the underlying foreign currency or interest exposure affects the income statement.

Net investment hedges take the form of either foreign currency borrowings or derivatives. Foreign exchange differences arising on translation of net investments are recorded in other comprehensive income and included in the exchange reserve. Liabilities used as hedging instruments are revalued at closing exchange rates and the resulting gains or losses are also recognised in other comprehensive income to the extent that they are effective, with any ineffectiveness taken to the income statement. Foreign exchange contracts hedging net investments are carried at fair value. Effective fair value movements are recognised in other comprehensive income, with any ineffectiveness taken to the income statement.

The group's funding, liquidity and exposure to foreign currency and interest rate risks are managed by the group's treasury department. The treasury department uses a range of financial instruments to manage these underlying risks.

Treasury operations are conducted within a framework of board approved policies and guidelines, which are recommended and monitored by the finance committee, chaired by the Chief Financial Officer. The policies and guidelines include benchmark exposure and/or hedge cover levels for key areas of treasury risk which are periodically reviewed by the Board following, for example, significant business, strategic or accounting changes. The framework provides for limited defined levels of flexibility in execution to allow for the optimal application of the Board approved strategies. Transactions arising from the application of this flexibility are carried at fair value, gains or losses are taken to the income statement as they arise and are separately monitored on a daily basis using Value at Risk analysis. In the year ended 30 June 2017 and 30 June 2016 gains and losses on these transactions were not material. The group does not use derivatives for speculative purposes. All transactions in derivative financial instruments are initially undertaken to manage the risks arising from underlying business activities.

The group purchases insurance for commercial or, where required, for legal or contractual reasons. In addition, the group retains insurable risk where external insurance is not considered an economic means of mitigating these risks.

The finance committee receives a monthly report on the key activities of the treasury department, which would identify any exposures which differ from the defined benchmarks, should they arise.

(a) Currency risk

The group presents its consolidated financial statements in sterling and conducts business in many currencies. As a result, it is subject to foreign currency risk due to exchange rate movements, which will affect the group's transactions and the translation of the results and underlying net assets of its operations. To manage the currency risk the group uses certain financial instruments. Where hedge accounting is applied, hedges are documented and tested for effectiveness on an ongoing basis. Diageo expects hedges entered into to continue to be effective and therefore does not expect the impact of ineffectiveness on the consolidated income statement to be material.

Hedge of net investment in foreign operations

The group hedges a certain portion of its exposure to fluctuations in the sterling value of its foreign operations by designating borrowings held in foreign currencies and using foreign currency spots, forwards, swaps and other financial derivatives. The group's policy is to maintain total net investment Value at Risk below £1.5 billion, where Value at Risk is defined as the maximum amount of loss over a one-year period with a 95% probability confidence level.

At 30 June 2017 foreign currency borrowings and financial derivatives designated in net investment hedge relationships amounted to £6,746 million (2016 – £6,787 million).

Hedge of foreign currency debt

The group uses cross currency interest rate swaps to hedge the foreign currency risk associated with certain foreign currency denominated borrowings.

Transaction exposure hedging

The group's policy is to hedge up to 24 months forecast transactional foreign currency risk on the net US dollar exposure of the group targeting 75% coverage for the current financial year and up to 18 months for other currency pairs. The group's exposure to foreign currency risk arising on forecasted transactions is managed using forward agreements.

(b) Interest rate risk

The group has an exposure to interest rate risk, arising principally on changes in US dollar, euro and sterling interest rates. To manage interest rate risk, the group manages its proportion of fixed to floating rate borrowings within limits approved by the Board, primarily through issuing fixed and floating rate borrowings and commercial paper, and by utilising interest rate derivatives. These practices aim to minimise the group's net finance charges with acceptable year on year volatility. To facilitate operational efficiency and effective hedge accounting, the group's policy is to maintain fixed rate borrowings within a band of 40% to 60% of forecast net borrowings. For these calculations, net borrowings exclude interest rate related fair value adjustments. The majority of the group's existing interest rate derivatives are designated as hedges and are expected to be effective. Fair value of these derivatives is recognised in the income statement, along with any changes in the relevant fair value of the underlying hedged asset or liability. The group's net borrowings interest rate profile as at 30 June 2017 and 2016 is as follows:

		2017		2016
	£ million	%	£ million	%
Fixed rate	4,443	57	4,103	47
Floating rate ⁽ⁱ⁾	3,336	42	4,738	55
Impact of financial derivatives and fair value adjustments	113	1	(206)	(2)
Net borrowings	7,892	100	8,635	100

⁽i) The floating rate portion of net borrowings includes cash and cash equivalents, collaterals, floating rate loans and bonds, bank overdrafts and finance lease obligations.

The table below sets out the average monthly net borrowings and effective interest rate:

	Average monthly net borrowings			Effective in	terest rate	
	2017 £ million	2016 £ million	2015 £ million	2017 %	2016 %	2015 %
Ī	8,771	9,245	10,459	3.5	3.3	3.5

⁽¹⁾ For this calculation, net interest charge excludes fair value adjustments to derivative financial instruments and borrowings and average monthly net borrowings includes the impact of interest rate swaps that are no longer in a hedge relationship but excludes the market value adjustment for cross currency interest rate swaps.

(c) Commodity price risk

The group is exposed to commodity price risk. Commodity price risk is managed in line with the principles approved by the Board either through long term purchase contracts with suppliers or, where appropriate, derivative contracts. The group policy is to maintain the total commodity exposure Value at Risk below 75bps of forecast gross margin in any given financial year. Where derivative contracts are used the commodity price risk exposure is hedged up to 24 months of forecast volume principally through exchange-traded futures.

(d) Market risk sensitivity analysis

The group uses a sensitivity analysis that estimates the impacts on the consolidated income statement and other comprehensive income of either an instantaneous increase or decrease of 0.5% in market interest rates or a 10% strengthening or weakening in sterling against all other currencies, from the rates applicable at 30 June 2017 and 30 June 2016, for each class of financial instruments with all other variables remaining constant. The sensitivity analysis excludes the impact of market risks on the net post employment benefit liability and corporate tax payable. This analysis is for illustrative purposes only, as in practice interest and foreign exchange rates rarely change in isolation.

The sensitivity analysis estimates the impact of changes in interest and foreign exchange rates. All hedges are expected to be highly effective for this analysis and it considers the impact of all financial instruments including financial derivatives, cash and cash equivalents, borrowings and other financial assets and liabilities. The results of the sensitivity analysis should not be considered as projections of likely future events, gains or losses as actual results in the future may differ materially due to developments in the global financial markets which may cause fluctuations in interest and exchange rates to vary from the hypothetical amounts disclosed in the table below.

	Impact on income statement gain/(loss)			on consolidated ehensive income gain/(loss) ^{(i) (ii)}
	2017 £ million	2016 £ million	2017 £ million	2016 £ million
0.5% decrease in interest rates	(20)	(24)	(12)	(8)
0.5% increase in interest rates	20	24	13	9
10% weakening of sterling	(19)	(26)	(835)	(641)
10% strengthening of sterling	16	21	684	525

⁽i) The impact on foreign currency borrowings and derivatives in net investment hedges is largely offset by the foreign exchange difference arising on the translation of net investments.

(e) Credit risk

Credit risk refers to the risk that a counterparty will default on its contractual obligations resulting in financial loss to the group. Credit risk arises on cash balances (including bank deposits and cash and cash equivalents), derivative financial instruments and credit exposures to customers, including outstanding loans, trade and other receivables, financial guarantees and committed transactions.

The carrying amount of financial assets represents the group's exposure to credit risk at the balance sheet date as disclosed in section (i), excluding the impact of any collateral held or other credit enhancements.

Credit risk is managed separately for financial and business related credit exposures.

Financial credit risk

Diageo aims to minimise its financial credit risk through the application of risk management policies approved and monitored by the Board. Counterparties are predominantly limited to major banks and financial institutions, primarily with a long term credit rating within the A band or better, and the policy restricts the exposure to any one counterparty by setting credit limits taking into account the credit quality of the counterparty. The group's policy is designed to ensure that individual counterparty limits are adhered to and that there are no significant concentrations of credit risk. The Board also defines the types of financial instruments which may be transacted. The credit risk arising through the use of financial instruments for currency and interest rate risk management is estimated with reference to the fair value of contracts with a positive value, rather than the notional amount of the instruments themselves.

When derivative transactions are undertaken with bank counterparties, the group may, where appropriate, enter into certain agreements with such bank counterparties whereby the parties agree to post cash collateral for the benefit of the other if the net valuations of the derivatives are above a predetermined threshold. At 30 June 2017, the collateral held under these agreements amounted to \$96 million (£74 million) and \in nillion (£nil million) (2016 – \$104 million) (£78 million) and \in 37 million (£61 million).

Diageo annually reviews the credit limits applied and regularly monitors the counterparties' credit quality reflecting market credit conditions.

Business related credit risk

Loan, trade and other receivables exposures are managed locally in the operating units where they arise and credit limits are set as deemed appropriate for the customer. There is no significant concentration of credit risk with respect to loans, trade and other receivables as the group has a large number of customers which are internationally dispersed.

(f) Liquidity risk

Liquidity risk is the risk that Diageo may encounter difficulties in meeting its obligations associated with financial liabilities that are settled by delivering cash or other financial assets. The group uses short term commercial paper to finance its day-to-day operations. The group's policy with regard to the expected maturity profile of borrowings is to limit the amount of such borrowings maturing within 12 months to 50% of gross borrowings less money market demand deposits, and the level of commercial paper to 30% of gross borrowings less money market demand deposits. In addition, the group's policy is to maintain backstop facilities with relationship banks to support commercial paper obligations.

The following tables provide an analysis of the anticipated contractual cash flows including interest payable for the group's financial liabilities and derivative instruments on an undiscounted basis. Where interest payments are on a floating rate basis, rates of each cash flow until maturity of the instruments are calculated based on the forward yield curve prevailing at 30 June 2017 and 30 June 2016. The gross cash flows of cross currency swaps are presented for the purposes of this table. All other derivative contracts are presented on a net basis. Financial assets and liabilities are presented gross in the statement of financial position, although in practice, the group uses netting arrangements to reduce its liquidity requirements on these instruments.

⁽ii) The impact on the consolidated statement of comprehensive income includes the impact on the income statement.

Contractual cash flows

	Due within 1 year £ million	Due between 1 and 3 years £ million	Due between 3 and 5 years £ million	Due after 5 years £ million	Total £ million	Carrying amount at balance sheet date £ million
2017						
Borrowings ⁽ⁱ⁾	(2,458)	(1,253)	(1,350)	(3,998)	(9,059)	(9,042)
Interest on borrowings ^{(i), (iii)}	(334)	(421)	(366)	(1,461)	(2,582)	(68)
Finance lease capital repayments	(26)	(74)	(41)	(42)	(183)	(183)
Finance lease future interest payments	(9)	(12)	(7)	(3)	(31)	_
Trade and other financial liabilities ⁽ⁱⁱ⁾	(2,693)	(34)	(173)	(3)	(2,903)	(2,889)
Non-derivative financial liabilities	(5,520)	(1,794)	(1,937)	(5,507)	(14,758)	(12,182)
Cross currency swaps (gross)						
– Receivable	61	122	122	2,302	2,607	_
– Payable	(41)	(82)	(82)	(1,853)	(2,058)	_
Other derivative instruments (net)	(94)	13	2	-	(79)	_
Derivative instruments (iii)	(74)	53	42	449	470	110
2016						_
Borrowings ⁽ⁱ⁾	(2,058)	(2,853)	(558)	(4,621)	(10,090)	(10,129)
Interest on borrowings ^{(i), (iii)}	(358)	(449)	(360)	(1,415)	(2,582)	(73)
Finance lease capital repayments	(29)	(58)	(69)	(86)	(242)	(242)
Finance lease future interest payments	(13)	(20)	(13)	(54)	(100)	=
Trade and other financial liabilities ⁽ⁱⁱ⁾	(2,435)	(199)	(8)	(4)	(2,646)	(2,638)
Non-derivative financial liabilities	(4,893)	(3,579)	(1,008)	(6,180)	(15,660)	(13,082)
Cross currency swaps (gross)						
– Receivable	515	82	82	1,558	2,237	_
– Payable	(367)	(56)	(56)	(1,125)	(1,604)	_
Other derivative instruments (net)	152	(17)	7	3	145	_
Derivative instruments (iii)	300	9	33	436	778	498

- (i) For the purpose of these tables above, borrowings are defined as gross borrowings excluding finance lease liabilities and fair value of derivative instruments as disclosed in note 16.
- (ii) Primarily consists of trade and other payables that meet the definition of financial liabilities under IAS 32.
- (iii) Carrying amount of interest on borrowings and interest on derivatives is included within interest payable in note 14.

The group had available undrawn committed bank facilities as follows:

	2017 £ million	2016 £ million
Expiring within one year	481	=
Expiring between one and two years	900	470
Expiring after two years	1,219	2,072
	2,600	2,542

The facilities can be used for general corporate purposes and, together with cash and cash equivalents, support the group's commercial paper programmes.

There are no financial covenants on the group's material short and long term borrowings. Certain of these borrowings contain cross default provisions and negative pledges.

The committed bank facilities are subject to a single financial covenant, being minimum interest cover ratio of two times (defined as the ratio of operating profit before exceptional items, aggregated with share of after tax results of associates and joint ventures, to net interest). They are also subject to pari passu ranking and negative pledge covenants.

Any non-compliance with covenants underlying Diageo's financing arrangements could, if not waived, constitute an event of default with respect to any such arrangements, and any non-compliance with covenants may, in particular circumstances, lead to an acceleration of maturity on certain borrowings and the

inability to access committed facilities. Diageo was in full compliance with its financial, pari passu ranking and negative pledge covenants in respect of its material short and long term borrowings throughout each of the years presented.

(g) Fair value measurements

Fair value measurements of financial instruments are presented through the use of a three-level fair value hierarchy that prioritises the valuation techniques used in fair value calculations.

The group maintains policies and procedures to value instruments using the most relevant data available. If multiple inputs that fall into different levels of the hierarchy are used in the valuation of an instrument, the instrument is categorised on the basis of the most subjective input.

Foreign currency forwards and swaps, cross currency swaps and interest rate swaps are valued using discounted cash flow techniques. These techniques incorporate inputs at levels 1 and 2, such as foreign exchange rates and interest rates. These market inputs are used in the discounted cash flow calculation incorporating the instrument's term, notional amount and discount rate, and taking credit risk into account. As significant inputs to the valuation are observable in active markets, these instruments are categorised as level 2 in the hierarchy.

Other financial liabilities include an option held by Industrias Licoreras de Guatemala to sell the remaining 50% equity stake in Rum Creations & Products, Inc. the owner of the Zacapa rum brand, to Diageo, with changes in fair value of this option included in

nancial statemen

retained earnings. As the valuation of this option uses assumptions not observable in the market, it is categorised as level 3 in the hierarchy. The exercise date of this option is estimated based on forecast future performance and an estimated rate of return.

The option is sensitive to reasonably possible changes in assumptions. If the option is exercised two years earlier or two years later the value of the option will decrease or increase by £18 million and £32 million, respectively. If forecast performance decreases or increases by 10%, the value of the option would decrease or increase by £35 million and £38 million, respectively.

The group's financial assets and liabilities measured at fair value are categorised as follows:

	2017 £ million	2016 £ million
Derivative assets	348	879
Derivative liabilities	(232)	(373)
Valuation techniques based on observable market input (Level 2)	116	506
Other financial liabilities	(183)	(165)
Valuation techniques based on unobservable market input (Level 3)	(183)	(165)

The movements in level 3 instruments, measured on a recurring basis, are as follows:

	Other financial liabilities		
	2017 £ million	2016 £ million	
At 1 July	(165)	(139)	
Net losses included in the income statement	(8)	(1)	
Net losses included in exchange in other comprehensive income	(4)	(25)	
Net losses included in retained earnings	(12)	(3)	
Settlement of liabilities	6	3	
At 30 June	(183)	(165)	

There were no transfers between levels during the two years ended 30 June 2017 and 30 June 2016.

In addition, retained earnings included a £3 million capital injection to Rum Creations & Products, Inc. from Industrias Licoreras de Guatemala.

(h) Results of hedging instruments

In respect of cash flow hedging instruments, a loss of £29 million (2016 – £31 million gain; 2015 – £46 million loss) has been recognised in other comprehensive income due to changes in fair value. A loss of £143 million has been transferred out of other comprehensive income to other operating expenses and a gain of £42 million to other finance charges, respectively (2016 – a loss of £66 million and a gain of £211 million; 2015 – a loss of £26 million and a gain of £84 million, respectively) to offset the exchange impact on the underlying transactions.

For cash flow hedges of forecast transactions at 30 June 2017, based on year end interest and exchange rates, there is expected to be a loss to the income statement of £33 million in the year ending 30 June 2018 and a gain of £4 million in the year ending 30 June 2019. With respect to hedges of the cash flow risk from a change in forward exchange rates using cross currency interest rate swaps, the retranslation of the related bond principal to closing exchange rates and recognition of interest on the related bonds will affect the income statement in each year until the related bonds mature in 2023, 2036 and 2043. Exchange retranslation and the interest on the hedged bonds in the income statement are expected to offset those on the cross currency swaps in each of the years.

The loss on fair value hedging instruments for the year was £36 million (2016 – £16 million gain; 2015 – £11 million gain) and the gain on the hedged items attributable to the hedged risks was £43 million (2016 – £26 million loss; 2015 – £11 million loss).

There was no significant ineffectiveness on net investment hedging during the year ended 30 June 2017.

(i) Reconciliation of financial instruments

The table below sets out the group's accounting classification of each class of financial assets and liabilities:

	Fair value through income statement £ million	Loans and receivables and liabilities at amortised cost £ million	Available for sale £ million	Not categorised as a financial instrument £ million	Total £ million	Current £ million	Non-current £ million
2017							
Other investments and loans	_	31	_	_	31	_	31
Trade and other receivables	-	2,406	-	244	2,650	2,592	58
Cash and cash equivalents	-	1,191	-	_	1,191	1,191	_
Derivatives in fair value hedge	-	_	-	_	-	_	_
Derivatives in cash flow hedge	234	_	-	_	234	8	226
Derivatives in net investment hedge	49	_	_	_	49	49	_
Other instruments at fair value	65	_	-	_	65	24	41
Total other financial assets	348	_	-	_	348	81	267
Total financial assets	348	3,628	-	244	4,220	3,864	356
Borrowings ⁽ⁱ⁾	-	(9,042)	-	_	(9,042)	(2,459)	(6,583)
Trade and other payables	_	(2,780)	-	(807)	(3,587)	(3,563)	(24)
Derivatives in fair value hedge	(2)	_	-	_	(2)	(1)	(1)
Derivatives in cash flow hedge	(72)	_	-	_	(72)	(47)	(25)
Derivatives in net investment hedge	(6)	_	-	_	(6)	(6)	_
Other instruments at fair value	(335)	_	-	_	(335)	(135)	(200)
Finance leases	_	(183)	-	_	(183)	(26)	(157)
Total other financial liabilities	(415)	(183)	-	_	(598)	(215)	(383)
Total financial liabilities	(415)	(12,005)	-	(807)	(13,227)	(6,237)	(6,990)
Total net financial liabilities	(67)	(8,377)	-	(563)	(9,007)	(2,373)	(6,634)
2016							
Other investments and loans	_	31	_	_	31	_	31
Trade and other receivables	-	2,424	-	308	2,732	2,686	46
Cash and cash equivalents	_	1,089	_	_	1,089	1,089	_
Derivatives in fair value hedge	35	=	-	_	35	_	35
Derivatives in cash flow hedge	362	_	-	_	362	130	232
Derivatives in net investment hedge	216	=	_	_	216	216	
Other instruments at fair value	266	_	_	_	266	148	118
Finance lease assets		36	_	_	36	1	35
Total other financial assets	879	36	=		915	495	420
Total financial assets	879	3,580	_	308	4,767	4,270	497
Borrowings ⁽ⁱ⁾		(10,129)	_	_	(10,129)	(2,058)	(8,071)
Trade and other payables	_	(2,554)	-	(888)	(3,442)	(3,372)	(70)
Derivatives in cash flow hedge	(148)	=	_	=	(148)	(102)	(46)
Derivatives in net investment hedge	(66)	_	-	=	(66)	(66)	_
Other instruments at fair value	(324)	=	_	=	(324)	(83)	(241)
Finance leases	=	(242)	-	_	(242)	(29)	(213)
Total other financial liabilities	(538)	(242)	-	_	(780)	(280)	(500)
Total financial liabilities	(538)	(12,925)	-	(888)	(14,351)	(5,710)	(8,641)
Total net financial assets/(liabilities)	341	(9,345)	=	(580)	(9,584)	(1,440)	(8,144)

⁽i) Borrowings are defined as gross borrowings excluding finance lease liabilities and the fair value of derivative instruments.

At 30 June 2017 and 30 June 2016, the carrying values of cash and cash equivalents, other financial assets and liabilities approximate to fair values. At 30 June 2017 the fair value of borrowings, based on unadjusted quoted market data, was £9,641 million (2016 – £10,709 million).

(j) Capital management

The group's management is committed to enhancing shareholder value in the long term, both by investing in the businesses and brands so as to deliver continued improvement in the return from those investments and by managing the capital structure. Diageo manages its capital structure to achieve capital efficiency, provide flexibility to invest through the economic cycle and give efficient access to debt markets at attractive cost levels. This is achieved by targeting a net borrowing to EBITDA leverage of 2.5 – 3.0 times, this range for Diageo being currently broadly consistent with an A band credit rating. Diageo would consider operating outside of this range in order to effect strategic initiatives within its stated goals, which could have an impact on its rating. If Diageo's leverage was to be negatively impacted by the financing of an acquisition, it would seek over time to return to the range of 2.5 – 3.0 times. The group regularly assesses its debt and equity capital levels against its stated policy for capital structure. For this calculation net borrowings are adjusted by the pension deficit whilst EBITDA equals operating profit excluding exceptional operating items and depreciation, amortisation and impairment and includes share of after tax results of associates and joint ventures.

16. Net borrowings

Accounting policies

Borrowings are initially recognised at fair value net of transaction costs and are subsequently reported at amortised cost. Certain bonds are designated as being part of a fair value hedge relationship. In these cases, the amortised cost is adjusted for the fair value of the risk being hedged, with changes in value recognised in the income statement. The fair value adjustment is calculated using a discounted cash flow technique based on unadjusted market data.

Bank overdrafts form an integral part of the group's cash management and are included as a component of net cash and cash equivalents in the consolidated statement of cash flows.

Cash and cash equivalents comprise cash in hand and deposits which are readily convertible to known amounts of cash and which are subject to insignificant risk of changes in value and have an original maturity of three months or less, including money market deposits, commercial paper and investments.

Net borrowings are defined as gross borrowings (short term borrowings and long term borrowings plus finance lease liabilities plus interest rate hedging instruments, cross currency interest rate swaps and funding foreign currency forwards and swaps used to manage borrowings) less cash and cash equivalents.

	2017 £ million	2016 £ million
Bank overdrafts	274	280
Bank and other loans	495	436
Credit support obligations	74	139
US\$ 600 million 5.5% bonds due 2016	_	451
US\$ 1,000 million 1.5% bonds due 2017	_	751
US\$ 1,250 million 5.75% bonds due 2017	962	-
US\$ 650 million 1.125% bonds due 2018	499	-
US\$ 200 million 4.85% medium term notes due 2018	154	_
Fair value adjustment to borrowings	1	1
Borrowings due within one year	2,459	2,058
US\$ 1,250 million 5.75% bonds due 2017	-	939
US\$ 650 million 1.125% bonds due 2018	-	487
€ 500 million 1.125% bonds due 2019	441	421
€ 850 million 1.125% bonds due 2019	745	707
US\$ 696 million 4.828% bonds due 2020	508	488
US\$ 1,000 million 2.875% bonds due 2022	766	748
US\$ 300 million 8% bonds due 2022	229	224
US\$ 1,350 million 2.625% bonds due 2023	1,035	1,011
€ 500 million 1.75% bonds due 2024	436	413
€ 850 million 2.375% bonds due 2026	740	702
US\$ 400 million 7.45% bonds due 2035	308	301
US\$ 600 million 5.875% bonds due 2036	456	446
US\$ 500 million 4.25% bonds due 2042	380	371
US\$ 500 million 3.875% bonds due 2043	377	369
US\$ 200 million 4.85% medium term notes due 2018	_	150
Bank and other loans	119	184
Fair value adjustment to borrowings	43	110
Borrowings due after one year	6,583	8,071
Total borrowings before derivative financial instruments	9,042	10,129
Fair value of foreign currency derivatives	(144)	(612)
Fair value of interest rate hedging instruments	2	(35)
Finance lease liabilities	183	242
Gross borrowings	9,083	9,724
Less: Cash and cash equivalents	(1,191)	(1,089)
Net borrowings	7,892	8,635

⁽¹⁾ The interest rates shown are those contracted on the underlying borrowings before taking into account any interest rate hedges (see note 15).

Gross borrowings before derivative financial instruments will mature as follows:

	2017 £ million	2016 £ million	2015 £ million
Within one year	2,459	2,058	1,921
Between one and three years	1,255	2,896	2,607
Between three and five years	1,324	537	970
Beyond five years	4,004	4,638	4,340
	9,042	10,129	9,838

During the year the following bonds were issued and repaid:

	2017 £ million	2016 £ million	2015 £ million
Issued			
€ denominated	_	-	791
Repaid			
€ denominated	_	_	(792)
US\$ denominated	(1,234)	(1,003)	(330)
£ denominated ⁽ⁱ⁾	_	_	(370)
	(1,234)	(1,003)	(701)

⁽i) In the year ended 30 June 2015 a bond of £370 million acquired on the purchase of USL was repaid using the proceeds from the sale of the Whyte and Mackay Group.

(a) Reconciliation of movement in net borrowings

2017 £ million	2016 £ million
8,635	9,527
(122)	(343)
(820)	(1,236)
(942)	(1,579)
205	725
_	(14)
(6)	(24)
7,892	8,635
	£ million 8,635 (122) (820) (942) 205 – (6)

⁽²⁾ Bonds are stated net of unamortised finance costs of £61 million (2016 – £72 million; 2015 – £82 million).

⁽³⁾ Bonds are reported above at amortised cost with a fair value adjustment shown separately.

⁽⁴⁾ All bonds, medium term notes and commercial paper issued by the group's wholly owned subsidiaries are fully and unconditionally guaranteed by Diageo plc.

(b) Analysis of net borrowings by currency

		2017		
	Cash and cash equivalents £ million	Gross borrowings ⁽ⁱ⁾ £ million	Cash and cash equivalents £ million	Gross borrowings ⁽¹⁾ £ million
US dollar	576	(2,492)	503	(3,247)
Euro	69	(1,965)	61	(2,034)
Sterling ⁽ⁱⁱ⁾	51	(4,214)	66	(3,980)
Indian rupee	16	(405)	37	(418)
Kenyan shilling	15	(115)	5	(99)
South African rand	6	(52)	11	(34)
Nigerian naira	19	(41)	13	(84)
Chinese Yuan	110	(30)	51	(7)
Turkish lira ⁽ⁱⁱ⁾	133	(27)	169	(4)
Other	196	258	173	183
Total	1,191	(9,083)	1,089	(9,724)

- (i) The analysis of the group's gross borrowings includes foreign currency forwards and swaps and finance leases.
- (ii) 30 June 2017 balances include £29 million (Sterling) and £128 million (Turkish lira) cash and cash equivalents in cash-pooling arrangements. (2016 £32 million (Sterling) and £162 million (Turkish lira)).

17. Equity

Accounting policies

Own shares represent shares and share options of Diageo plc that are held in treasury or by employee share trusts for the purpose of fulfilling obligations in respect of various employee share plans or were acquired as part of a share buyback programme. Own shares are treated as a deduction from equity until the shares are cancelled, reissued or disposed of and when vest are transferred from own shares to retained earnings at their weighted average cost.

Share based payments include share awards and options granted to directors and employees. The fair value of equity settled share options and share grants is initially measured at grant date based on the binomial or Monte Carlo models and is charged to the income statement over the vesting period. For equity settled shares the credit is included in retained earnings. Cancellations of share options are treated as an acceleration of the vesting period and any outstanding charge is recognised in operating profit immediately. Any surplus or deficit arising on the sale of the Diageo plc shares held by the group is included as a movement in equity.

Dividends are included in the financial statements in the financial year in which they are approved.

(a) Allotted and fully paid share capital – ordinary shares of $28^{10} \mbox{10}\mbox{10}$ pence each

	Number of shares million	Nominal value £ million
At 30 June 2017, 30 June 2016 and 30 June 2015	2,754	797

(b) Hedging and exchange reserve

	Hedging reserve £ million	Exchange reserve £ million	Total £ million
At 30 June 2014	107	(1,010)	(903)
Other comprehensive income	(86)	(163)	(249)
At 30 June 2015	21	(1,173)	(1,152)
Other comprehensive income	(111)	742	631
At 30 June 2016	(90)	(431)	(521)
Other comprehensive income	69	(1)	68
At 30 June 2017	(21)	(432)	(453)

(c) Own shares Movements in own shares

	Number of shares million	Purchase consideration £ million
At 30 June 2014	253	2,280
Share trust arrangements	(2)	(18)
Shares purchased	4	70
Shares used to satisfy options	(7)	(104)
At 30 June 2015	248	2,228
Share trust arrangements	(1)	(6)
Shares purchased	2	42
Shares used to satisfy options	(5)	(75)
At 30 June 2016	244	2,189
Share trust arrangements	(3)	(32)
Shares purchased	5	101
Shares used to satisfy options	(5)	(82)
At 30 June 2017	241	2,176

Share trust arrangements

At 30 June 2017 the employee share trusts owned 5 million of ordinary shares in Diageo plc at a cost of £81 million and market value of £107 million (2016 – 7 million shares at a cost of £113 million, market value £155 million; 2015 – 8 million shares at a cost of £119 million, market value £149 million). Dividends receivable by the employee share trusts on the shares are waived and the trustee abstains from voting.

Purchase of own shares

Authorisation was given by shareholders on 21 September 2016 to purchase a maximum of 251,781,000 shares at a minimum price of 28¹⁰¹/₁₀₈ pence and a maximum price of higher of (a) 105% of the average of the middle market quotations for an ordinary share for the five preceding business days and (b) the higher of the price of the last independent trade and the highest current independent bid on the London Stock Exchange at the time the purchase is carried out. The programme expires at the conclusion of the next Annual General Meeting or on 20 December 2017, if earlier.

During the year ended 30 June 2017, the company purchased 5 million ordinary shares, nominal value of £1 million (2016 – 2 million ordinary shares, nominal value of £1 million; 2015 – 4 million ordinary shares, nominal value of £1 million), representing approximately 0.2% (2016 – 0.1%; 2015 – 0.1%) of the issued ordinary share capital (excluding treasury shares).

Shares were either directly granted to employees as part of employee share schemes or held as treasury shares and used to hedge share scheme grants to employees during the course of the year.

The consideration paid for purchase of own shares was £101 million (excluding expenses) in the year ended 30 June 2017. The monthly breakdown of shares purchased and the average price paid per share (excluding expenses) for the year ended 30 June 2017 were as follows:

Calendar month	Number of shares purchased	Average price paid pence	Authorised purchases unutilised at month end
September 2016	3,807,881	2213	247,973,119
March 2017	739,319	2278	247,233,800
Total	4,547,200	2223	247,233,800

(d) Dividends

	2017 £ million	2016 £ million	2015 £ million
Amounts recognised as distributions to equity shareholders in the year			
Final dividend for the year ended 30 June 2016			
36.6 pence per share (2015 – 34.9 pence; 2014 – 32.0 pence)	920	876	801
Interim dividend for the year ended 30 June 2017			
23.7 pence per share (2016 – 22.6 pence; 2015 – 21.5 pence)	595	567	540
	1,515	1,443	1,341

The proposed final dividend of £967 million (38.5 pence per share) for the year ended 30 June 2017 was approved by the Board of Directors on 26 July 2017. As this was after the balance sheet date and the dividend is subject to approval by shareholders at the Annual General Meeting, this dividend has not been included as a liability in these consolidated financial statements. There are no corporate tax consequences arising from this treatment.

Dividends are waived on all treasury shares owned by the company and all shares owned by the employee share trusts.

(e) Non-controlling interests

Diageo consolidates USL, a company incorporated in India, with a 43.91% non-controlling interest and has a 50% controlling interest in Ketel One Worldwide B.V. (Ketel One), a company incorporated in the Netherlands. All other consolidated subsidiaries are fully owned or the non-controlling interests are not material.

Summarised financial information for USL, Ketel One and others, after fair value adjustments on acquisition, and the amounts attributable to non-controlling interests are as follows:

			2017	2016	2015
	USL £ million	Ketel One and others £ million	Total £ million	Total £ million	Total £ million
Income statement					
Sales	3,068	1,776	4,844	4,023	3,990
Net sales	994	1,418	2,412	2,138	2,250
Profit for the year	29	200	229	251	190
Other comprehensive income ⁽ⁱ⁾	121	(5)	116	399	116
Total comprehensive income	150	195	345	650	306
Attributable to non-controlling interests	66	82	148	290	149
Balance sheet					
Non-current assets ⁽ⁱⁱ⁾	2,435	2,540	4,975	4,825	4,396
Current assets	610	612	1,222	1,188	1,045
Non-current liabilities	(517)	(810)	(1,327)	(1,339)	(1,302)
Current liabilities	(644)	(555)	(1,199)	(1,193)	(1,042)
Net assets	1,884	1,787	3,671	3,481	3,097
Attributable to non-controlling interests	827	888	1,715	1,650	1,485
Cash flow					
Net cash inflow from operating activities	41	314	355	245	282
Net cash (outflow)/inflow from investing activities	(10)	(76)	(86)	17	300
Net cash (outflow) from financing activities	(49)	(123)	(172)	(212)	(569)
Net (decrease)/increase in cash and cash equivalents	(18)	115	97	50	13
Exchange differences	2	(5)	(3)	(1)	3
Dividends paid to non-controlling interests	_	(83)	(83)	(101)	(72)

⁽i) Other comprehensive income is principally in respect of exchange on translating the subsidiaries to sterling.

⁽ii) Ketel One includes the global distribution rights to distribute Ketel One vodka products throughout the world. The carrying value of the distribution rights at 30 June 2017 was £1,385 million (2016 – £1,354 million; 2015 – £1,147 million).

(f) Employee share compensation

The group uses a number of share award and option plans to grant to its directors and employees.

The annual fair value charge in respect of the equity settled plans for the three years ended 30 June 2017 is as follows:

	2017 £ million	2016 £ million	2015 £ million
Executive share award plans	28	24	27
Executive share option plans	3	3	4
Savings plans	3	2	4
	34	29	35

Executive share awards are made under the Diageo 2014 Long Term Incentive Plan (DLTIP) from September 2014 onwards. Prior to that, awards were made under the Diageo plc 2009 Executive Long Term Incentive Plan (DELTIP), the 2008 Performance Share Plan (PSP), the 2008 Senior Executive Share Option Plan (SESOP) or the 2009 Discretionary Incentive Plan (DIP). Prior to the introduction of the DLTIP, employees in associated companies were granted awards under the Diageo plc 2011 Associated Companies Share Incentive Plan (DACSIP). There was a single grant in September 2016 under the Diageo Performance Incentive plan. Under all of these plans, conditional awards can be delivered in the form of restricted shares or share options at the market value at the time of grant.

Share awards normally vest and are released on the third anniversary of the grant date. Participants do not make a payment to receive the award at grant. Executive Directors are required to hold any vested shares awarded from 2014 for a further two-year period. Share options may normally be exercised between three and ten years after the grant date. Executives in North America and Latin America and Caribbean are granted awards over the company's ADSs (one ADS is equivalent to four ordinary shares).

Performance shares under the DLTIP (previously PSP) are subject to the achievement of three equally weighted performance tests over the three-year performance period for the 2013 and 2014 grants these were: 1) a comparison of Diageo's three-year TSR with a peer group; 2) compound annual growth in organic net sales over three years; 3) total organic operating margin improvement over three years. For awards made in September 2015 or later, the third measure was replaced by one based on cumulative free cash flow over a three-year period, measured at constant exchange rates. Performance shares under the Diageo Performance Incentive plan (DPI) in September 2016 are subject to the achievement of two equally weighted performance tests over the three-year performance period. These were: 1) compound annual growth in organic net sales over three years; and 2) productivity savings over three years, with an assessment of line manager performance as an underpin. Performance share options under the DLTIP (previously SESOP) are subject to the achievement of an earnings per share growth condition over a three-year period. Performance measures and targets are set annually by the Remuneration Committee. The vesting range is 20% or 25% (for Executive Directors and for other participants respectively) for achieving minimum performance targets, up to 100% for achieving the maximum target level. Retesting of the performance condition is not permitted.

For performance shares under the DLTIP (previously PSP) dividends are accrued on awards and are given to participants to the extent that the awards actually vest at the end of the performance period. Dividends can be paid in the form of cash or shares.

For the three years ended 30 June 2017, the calculation of the fair value of each share award used the Monte Carlo pricing model and the following assumptions:

	2017	2016	2015
Risk free interest rate	0.1%	1.0%	1.4%
Expected life of the awards	36 months	37 months	37 months
Dividend yield	3.0%	3.2%	3.1%
Weighted average share price	2130 p	1737 p	1832 p
Weighted average fair value of awards granted in the year	1427 p	1058 p	753 p
Number of awards granted in the year	3.6 million	3.1 million	2.5 million
Fair value of all awards granted in the year	£51 million	£33 million	£19 million

Transactions on schemes

Transactions on the executive share award plans for the three years ended 30 June 2017 were as follows:

	2017 Number of awards million	2016 Number of awards million	2015 Number of awards million
Balance outstanding at 1 July	7.2	7.6	9.4
Granted	3.6	3.1	2.5
Exercised/awarded	(1.3)	(1.6)	(2.6)
Forfeited/expired	(1.6)	(1.9)	(1.7)
Balance outstanding at 30 June	7.9	7.2	7.6

At 30 June 2017, 5.6 million executive share options were exercisable at a weighted average exercise price of 1725 pence.

ancial statement

Other financial information

Introduction

This section includes additional financial information that are either required by the relevant accounting standards or management considers these to be material information for shareholders

18. Contingent liabilities and legal proceedings

Accounting policies

Provision is made for the anticipated settlement costs of legal or other disputes against the group where it is considered to be probable that a liability exists and a reliable estimate can be made of the likely outcome. Where it is possible that a settlement may be reached or it is not possible to make a reliable estimate of the estimated financial effect appropriate disclosure is made but no provision created.

Critical accounting estimates and judgements

Estimate and judgement is necessary in assessing the likelihood that a claim will succeed, or a liability will arise, and to quantify the possible range of any settlement. Due to the inherent uncertainty in this evaluation process, actual losses may be different from the liability originally estimated.

(a) Guarantees and related matters

As of 30 June 2017, the group has no material unprovided guarantees or indemnities in respect of liabilities of third parties.

(b) Thalidomide litigation

In June 2014, claim forms alleging product liability and negligence for injuries arising from the consumption of thalidomide were filed in the High Court in London against Distillers Company (Biochemicals) Limited, its parent Diageo Scotland Limited (formerly Distillers Company Limited), as well as against Grünenthal GmbH, the developer of the drug (not a member of the group). In June 2017, following discussions between lawyers for the 28 claimants and Diageo, a settlement was reached where six claimants were admitted as beneficiaries of the United Kingdom Thalidomide Trust and the remaining 22 claimants agreed to discontinue their claims.

Distillers Company (Biochemicals) Limited distributed thalidomide in the United Kingdom for a period in the late 1950s and early 1960s. Diageo has worked voluntarily for many years with various thalidomide organisations and has provided significant financial support.

In the year ended 30 June 2017 a charge of £55 million after tax was made to discontinued operations in the income statement in respect of thalidomide.

(c) Acquisition of USL shares from UBHL, winding-up petitions against UBHL and other proceedings in relation to the USL transaction

On 4 July 2013, Diageo completed its acquisition, under a share purchase agreement with United Breweries (Holdings) Limited (UBHL) and various other sellers (the SPA), of 21,767,749 shares (14.98%) in United Spirits Limited (USL) for a total consideration of INR 31.3 billion (£349 million), including 10,141,437 shares (6.98%) from UBHL. The SPA was signed on 9 November 2012 and was part of the transaction announced by Diageo in relation to USL on that day (the Original USL Transaction). Through a series of further transactions, as of 2 July 2014, Diageo has a 54.78% investment in USL (excluding 2.38% owned by the USL Benefit Trust).

Prior to the acquisition from UBHL on 4 July 2013, the High Court of Karnataka (High Court) had granted leave to UBHL under sections 536 and 537 of the Indian Companies Act 1956 (the Leave Order) to enable the sale by UBHL to Diageo to take place (the UBHL Share Sale) notwithstanding the continued existence of five winding-up petitions that were pending against UBHL on 9 November 2012, being the date of the SPA. Additional winding-up petitions have been brought against UBHL since 9 November 2012, and the Leave Order did not extend to them. At the time of the completion of the UBHL Share Sale, the Leave Order remained subject to review on appeal. However, as stated by Diageo at the time of closing on 4 July 2013, it was considered unlikely that any appeal process in respect of the Leave Order would definitively conclude on a timely basis and, accordingly, Diageo waived the conditionality under the SPA relating to the absence of insolvency proceedings in relation to UBHL and acquired the 10,141,437 USL shares from UBHL at that time.

Following closing of the UBHL Share Sale, appeals were filed by various petitioners in respect of the Leave Order. On 20 December 2013, the division bench of the High Court set aside the Leave Order (the 20 December Order). Following the 20 December Order, Diageo filed special leave petitions (SLPs) in the Supreme Court of India against the 20 December Order.

On 10 February 2014, the Supreme Court of India issued an order giving notice in respect of the SLPs and ordering that the status quo be maintained with regard to the UBHL Share Sale pending a hearing on the matter in the Supreme Court. Following a number of adjournments, the next firm hearing date for the SLPs (in respect of which leave has since been granted and which have been converted to civil appeals) is yet to be fixed.

In separate proceedings, the High Court passed a winding-up order against UBHL on 7 February 2017. On 4 March 2017, UBHL appealed against this order before a division bench of the High Court. This appeal is currently pending.

Diageo continues to believe that the acquisition price of INR 1,440 per share paid to UBHL for the USL shares is fair and reasonable as regards UBHL, UBHL's shareholders and UBHL's secured and unsecured creditors. However, adverse results for Diageo in the proceedings referred to above could, absent leave or relief in other proceedings, ultimately result in Diageo losing title to the 10,141,437 USL shares acquired from UBHL. Diageo believes it would remain in control of USL and be able to consolidate USL as a subsidiary regardless of the outcome of this litigation. There can be no certainty as to the outcome of the existing or any further related legal proceedings or the timeframe within which they would be concluded.

Diageo also has the benefit of certain contractual undertakings and commitments from the relevant sellers in relation to potential challenges to its unencumbered title to the USL shares acquired on 4 July 2013, including relating to the winding-up petitions described above and/or certain losses and costs that may be incurred in the event of third party actions relating to the acquisition of the USL shares.

(d) Continuing matters relating to the resignation of Dr Vijay Mallya from USL and USL internal inquiries

On 25 February 2016, Diageo and USL each announced that they had entered into arrangements with Dr Mallya under which he had agreed to resign from his position as a director and as chairman of USL and from his positions in USL's subsidiaries. As specified by Diageo in its announcement at that time, these arrangements ended its prior agreement with Dr Mallya regarding his position at USL. therefore bringing to an end the uncertainty relating to the governance of USL, and put in place a five-year global non-compete (excluding the United Kingdom), non-interference, non-solicitation and standstill arrangement with Dr Mallya. As part of those arrangements, USL, Diageo and Dr Mallya agreed a mutual release in relation to matters arising out of an inquiry into certain matters referred to in USL's financial statements and the qualified auditor's report for the year ended 31 March 2014 (the Initial Inquiry) which had revealed, among other things, certain diversions of USL funds. Dr Mallya also agreed not to pursue any claims against Diageo, USL and their affiliates (including under the prior agreement with Diageo). In evaluating entering into such arrangements, Diageo considered the impact of the arrangements on USL and all of USL's shareholders, and came to the view that the arrangements were in the best interests of USL and its shareholders.

Diageo's agreement with Dr Mallya (the 25 February Agreement) provided for a payment of \$75 million (£53 million) to Dr Mallya over a five year period in consideration for the five-year global non-compete, non-interference, non-solicitation and standstill commitments referred to above, his resignation from USL and the termination of his USL-related appointment and governance rights, the relinquishing of rights and benefits attached to his position at USL, and his agreement not to pursue claims against Diageo and USL. The 25 February Agreement also provided for the release of Dr Mallya's personal obligations to indemnify (i) Diageo Holdings Netherlands B.V. in respect of its earlier liability (\$141 million (£96 million)) under a backstop guarantee of certain borrowings of Watson Limited (Watson) (a company affiliated with Dr Mallya), and (ii) Diageo Finance plc in respect of its earlier liability (£30 million) under a guarantee of certain borrowings of United Breweries

Overseas Limited, \$40 million (£28 million) of the \$75 million (£53 million) amount was paid on signing of the 25 February Agreement with the balance being payable in equal instalments of \$7 million (£5 million) a year over five years, subject to and conditional on Dr Mallya's compliance with certain terms of the agreement. While the first instalment of \$7 million (£5 million) would have become due on 25 February 2017, owing to various reasons, including breaches of several provisions of the 25 February Agreement committed by Dr Mallya, Diageo believes that it was not liable to pay such amount, and is very unlikely to become liable to pay future instalments, to Dr Mallya. Further, Diageo and other group companies have demanded from Dr Mallya the repayment of \$40 million (£28 million) which was paid by Diageo on 25 February 2016, and also sought compensation from him for various losses incurred by the relevant members of the Diageo group on account of the breaches committed by him.

As previously announced by USL, the Initial Inquiry identified certain additional parties and matters indicating the possible existence of other improper transactions. These transactions could not be fully analysed during the Initial Inquiry and, accordingly, USL, as previously announced, mandated that its Managing Director and Chief Executive Officer conduct a further inquiry into the transactions involving the additional parties and the additional matters to determine whether they also suffered from improprieties (the Additional Inquiry). USL announced the results of the Additional Inquiry in a notice to the Indian Stock Exchange dated 9 July 2016.

As stated in that announcement, the Additional Inquiry revealed: (a) further instances of actual or potential fund diversions amounting to approximately INR 9,135 million (£102 million) as well as other potentially improper transactions involving USL and its Indian and overseas subsidiaries amounting to approximately INR 3,118 million (£35 million); (b) that these transactions occurred during the period from October 2010 to July 2014, although certain transactions appear to have been initiated prior to that period; and (c) that these improper transactions involved the diversion of funds to certain non-Indian entities in which Dr Mallya appears to have a material direct or indirect interest (including Force India Formula One, Watson Limited, Continental Administrative Services, Modall Securities Limited, Ultra Dynamix Limited and Lombard Wall Corporate Services Inc) as well as certain Indian entities (including, in the majority of cases, Kingfisher Airlines Limited).

The USL board has, in light of these findings, and based on expert advice, directed that copies of the Additional Inquiry report be provided to the relevant authorities and its auditors, in the same way as the Initial Inquiry report had been. The USL board also directed that USL should conduct a detailed review of each indicated case of fund diversion to assess its legal position and then take such action as is necessary to recover its funds from the relevant parties and individuals, to the extent possible. In connection with the matters identified by the Additional Inquiry, USL has, pursuant to a detailed review of each case of such fund diversion and after obtaining expert legal advice, where appropriate, filed civil suits for recovery of funds from certain parties, including Dr Mallya, before the relevant courts. The mutual release in relation to the Initial Inquiry agreed by Diageo and USL with Dr Mallya announced on 25 February 2016 does not extend to matters arising out of the Additional Inquiry.

The amounts identified in the Additional Inquiry have been previously provided for or expensed in the financial statements of USL or its subsidiaries for prior periods. Further, at this stage, it is not possible for the management of USL to estimate the financial impact on USL, if any, arising out of potential non-compliance with applicable laws in relation to such fund diversions.

(e) Other continuing matters relating to Dr Mallya and affiliates

Diageo Holdings Netherlands B.V. (DHN) issued a conditional backstop guarantee on 2 August 2013 to Standard Chartered Bank (Standard Chartered) pursuant to a guarantee commitment agreement (the Guarantee Agreement). The guarantee was in respect of the liabilities of Watson, a company affiliated with Dr Mallya, under a \$135 million (£92 million) facility from Standard Chartered. The Guarantee Agreement was entered into as part of the arrangements put in place and announced at the closing of the USL transaction on 4 July 2013.

DHN's provision of the Guarantee Agreement enabled the refinancing of certain existing borrowings of Watson from a third party bank and facilitated the release by that bank of rights over certain USL shares that were to be acquired by Diageo as part of the USL transaction. The facility matured and entered into default in May 2015. In aggregate DHN paid Standard Chartered \$141 million (£96 million) under this guarantee, i.e. including payments of default interest and various fees and expenses.

Watson remains liable for all amounts paid by DHN under the guarantee. Under the guarantee documentation with Standard Chartered, DHN was entitled to the benefit of the underlying security package for the loan, including: (a) certain shares in United Breweries Limited (UBL) held solely by Dr Mallya and certain other shares in UBL held by Dr Mallya jointly with his son Sidhartha Mallya, (b) Watson's interest in Orange India Holdings S.a.r.l. (Orange), the joint venture that owns the Force India Formula One (F1) team, and (c) the shareholding in Watson.

Aspects of the security package are the subject of various proceedings in India in which third parties are alleging and asserting prior rights to certain assets comprised in the package or otherwise seeking to restrain enforcement against certain assets by Standard Chartered and/or DHN. These proceedings are ongoing and DHN will continue to vigorously pursue these matters as part of its efforts for enforcement of the underlying security and recovery of outstanding amounts. Diageo believes that the existence of any prior rights or dispute in relation to the security would be in breach of representations and warranties given by Dr Mallya to Standard Chartered at the time the security was granted and further believes that certain actions taken by Dr Mallya in relation to the proceedings described above also breached his obligations to Standard Chartered.

Under the terms of the guarantee and as a matter of law, there are arrangements to pass on to DHN the benefit of the security package upon payment under the guarantee of all amounts owed to Standard Chartered. Payment under the guarantee has now occurred as described above. To the extent possible in the context of the proceedings described above, Standard Chartered has taken certain recovery steps and is working with DHN in relation to these proceedings. DHN is actively monitoring the security package and is discussing with Standard Chartered steps to continue enforcement against the background of the proceedings described above, as well as enforcement steps in relation to elements of the security package that are unaffected by those proceedings. DHN's ability to assume or enforce security over some elements of the security package is also subject to regulatory consent. It is not at this stage possible to determine whether such consent would be forthcoming.

The agreement with Dr Mallya referenced in paragraph (d) above does not impact the security package, which, as described above, includes shares in UBL and Watson's interest in Orange, the joint venture that owns the Force India F1 team. Watson remains liable for all amounts paid pursuant to the guarantee and DHN has the benefit of a counter-indemnity from Watson in respect of payments in connection with the guarantee. The various security providers, including Dr Mallya and Watson, acknowledged in the agreement

referred to in paragraph (d) above that DHN is entitled to the benefit of the security package underlying the Standard Chartered facility and have also undertaken to take all necessary actions in that regard. Further, Diageo believes that the existence of any prior rights or disputes in relation to the security package would be in breach of certain confirmations given to Diageo and DHN pursuant to that agreement by Dr Mallya, Watson and certain connected persons.

(f) Regulatory notices in relation to USL

Following USL's earlier updates concerning the Initial Inquiry as well as in relation to the arrangements with Dr Mallya that were the subject of the 25 February 2016 announcement, USL and Diageo have received various notices from Indian regulatory authorities, including the Ministry of Corporate Affairs, Serious Fraud Investigation Office, National Stock Exchange, Income Tax Department, Enforcement Directorate, Securities and Exchange Board of India (SEBI), Bangalore police, Central Excise Intelligence and the Institute of Chartered Accountants of India. Diageo and USL are cooperating fully with the authorities in relation to these matters, and, as noted in paragraph (d) above, USL itself reported the matters covered by the Initial Inquiry and the Additional Inquiry to the relevant authorities.

Diageo and USL have also received notices from SEBI requesting information in relation to, and explanation of the reasons for, the arrangements with Dr Mallya that were the subject of the 25 February 2016 announcement as well as, in the case of USL, in relation to the Initial Inquiry and the Additional Inquiry, and, in the case of Diageo, whether such arrangements with Dr Mallya or the Watson backstop guarantee arrangements referred to in paragraphs (d) and (e) above were part of agreements previously made with Dr Mallya at the time of the Original USL Transaction announced on 9 November 2012 and the open offer made as part of the Original USL Transaction, Diageo and USL have complied with such information requests and Diageo has confirmed that, consistent with prior disclosures, the Watson backstop guarantee arrangements and the matters described in the 25 February 2016 announcement were not the subject of any earlier agreement with Dr Mallya. In respect of the Watson backstop guarantee arrangements, SEBI issued a further notice to Diageo on 16 June 2016 that if there is any net liability incurred by Diageo (after any recovery under relevant security or other arrangements, which matters remain pending) on account of the Watson backstop guarantee, such liability, if any, would be considered to be part of the price paid for the acquisition of USL shares under the SPA which formed part of the Original USL Transaction and that, in that case, additional equivalent payments would be required to be made to those shareholders (representing 0.04% of the shares in USL) who tendered in the open offer made as part of the Original USL Transaction. Diageo is clear that the Watson backstop guarantee arrangements were not part of the price paid or agreed to be paid for any USL shares under the Original USL Transaction and therefore believes the decision in the SEBI notice to be misconceived and wrong in law and has appealed against it before the Securities Appellate Tribunal, Mumbai (SAT) on 29 July 2016. The matter was last mentioned before SAT on 3 April 2017, and is next posted for 7 August 2017.

Diageo has also responded to a show cause notice dated 12 May 2017 from SEBI arising out of the correspondence in relation to the matters described in the 25 February 2016 announcement.

Diageo is unable to assess if the notices or enquiries referred to above will result in enforcement action or, if this were to transpire, to quantify meaningfully the possible loss or range of loss, if any, to which any such action might give rise if determined against Diageo or USL.

(a) SEC Inquiry

142

Diageo has received requests for information from the US Securities and Exchange Commission (SEC) regarding its distribution in and public disclosures regarding the United States and its distribution in certain other Diageo markets as well as additional context about the Diageo group globally. Diageo is currently responding to the SEC's requests for information in this matter. Diageo is unable to assess if the inquiry will evolve into further information requests or an enforcement action or, if this were to transpire, to quantify meaningfully the possible loss or range of loss, if any, to which any such action might give rise.

(h) Tax

During the year ended 30 June 2017 Diageo entered into a process of collaborative working with HM Revenue & Customs (HMRC), the UK tax authority, to seek clarity on its transfer pricing and related issues. These discussions are ongoing. Further to the announcement by Diageo on 10 May 2017, HMRC has issued on 2 June 2017 preliminary notices of assessment under the new Diverted Profits Tax regime which came into effect in April 2015. Under these notices, Diageo is required to pay additional tax and interest of £107 million in aggregate for the financial years ended 30 June 2015 and 30 June 2016. Diageo does not believe that it falls within the scope of the Diverted Profits Tax regime. Accordingly, Diageo intends to challenge the assessments and in order to do so will have to pay in August 2017 the full amount assessed and then continue to work to resolve this matter with HMRC. The payment of this amount is not a reflection of Diageo's view on the merits of the case and, based on its current assessment, Diageo believes no provision is required in relation to Diverted Profits Tax.

Diageo has also been in discussions with the French Tax Authorities over the deductibility of certain interest costs for periods from 1 July 2011. It is understood that the French Tax Authorities are intending to deny tax relief for certain interest costs. Diageo believes that the interest costs are deductible and accordingly intends to challenge any such assessment from the French Tax Authorities. At this stage of discussions Diageo is unable to meaningfully estimate the financial effect, if any, which might ultimately arise. Based on its current assessment, Diageo believes that no provision is required in respect of this issue.

(i) Other

The group has extensive international operations and is a defendant in a number of legal, customs and tax proceedings incidental to these operations, the outcome of which cannot at present be foreseen. In particular, the group is currently a defendant in various customs proceedings that challenge the declared customs value of products imported by certain Diageo companies. Diageo continues to defend its position vigorously in these proceedings.

Save as disclosed above, neither Diageo, nor any member of the Diageo group, is or has been engaged in, nor (so far as Diageo is aware) is there pending or threatened by or against it, any legal or arbitration proceedings which may have a significant effect on the financial position of the Diageo group.

19. Commitments

(a) Capital commitments

Commitments for expenditure on intangibles and property, plant and equipment not provided for in these consolidated financial statements are estimated at £84 million (2016 – £87 million); 2015 – \pm 114 million).

On 21 June 2017 Diageo agreed to purchase Casamigos Tequila LLC (Casamigos) for a consideration of \$1,000 million (£768 million) of which \$300 million (£230 million) is contingent on Casamigos performance linked targets being met over the next ten years. The acquisition is dependent on regulatory approval.

(b) Operating lease commitments

The minimum lease rentals to be paid under non-cancellable leases, principally in respect of properties, are as follows:

	2017 £ million	2016 £ million
Payments falling due:		
Within one year	95	92
Between one and two years	72	94
Between two and three years	52	81
Between three and four years	40	70
Between four and five years	28	63
After five years	51	407
	338	807

On 1 January 2016 Diageo completed the North American wines transaction with Treasury Wine Estates (TWE). As part of this transaction Diageo sub-let the North American vineyards to TWE. The terms of the sub lease to TWE were identical to the principal lease with Realty Income Corporation (Realty) and as at 30 June 2016 the future lease commitments to Realty were included in finance lease liabilities and other receivables amounting to \$47 million (£36 million) and operating lease liabilities of \$541 million (£407 million) were reported in operating lease commitments.

In the year ended 30 June 2017 Diageo exited the sublease arrangement and the finance and operating leases for the vineyards were directly between TWE and Realty.

There are no significant leases for which contingent rent is payable, nor any that have purchase options, escalation clauses or restrictions. Certain of the operating leases have renewal clauses which are at fair market value.

20. Related party transactions

Transactions between the group and its related parties are made on terms equivalent to those that prevail in arm's length transactions.

(a) Subsidiaries

Transactions between the company and its subsidiaries are eliminated on consolidation and therefore are not disclosed. Details of the principal group companies are given in note 21.

(b) Associates and joint ventures

Sales and purchases to and from associates and joint ventures are principally in respect of premium drinks products but also include the provision of management services.

Transactions and balances with associates and joint ventures are set out in the table below:

	2017 £ million	2016 £ million	2015 £ million
Income statement items			
Sales	10	31	117
Purchases	32	36	85
Balance sheet items			
Group payables	4	5	3
Group receivables	1	2	11
Loans payable	6	6	6
Loans receivable	4	2	2
Cash flow items			
Loans and equity contributions, net	14	_	26

Other disclosures in respect of associates and joint ventures are included in note 6.

(c) Key management personnel

The key management of the group comprises the Executive and Non-Executive Directors, the members of the Executive Committee and the Company Secretary. They are listed under 'Board of Directors and Company Secretary' and 'Executive Committee'.

	2017 £ million	2016 £ million	2015 £ million
Salaries and short term employee benefits	10	11	9
Annual incentive plan	9	9	4
Non-Executive Directors' fees	1	1	1
Share-based payments(i)	9	7	9
Post employment benefits(ii)	2	2	2
Termination benefits	2	2	1
	33	32	26

- (i) Time-apportioned fair value of unvested options and share awards.
- (ii) Includes the cash allowance in lieu of pension contributions.

Non-Executive Directors do not receive share-based payments or post employment benefits. Details are given in the Directors' remuneration report of the individual Directors' remuneration and transactions between the group and key management personnel.

(d) Pension plans

The Diageo pension plans are recharged with the cost of administration services provided by the group to the pension plans and with professional fees paid by the group on behalf of the pension plans. The total amount recharged for the year was £15 million (2016 – £16 million; 2015 - £13 million).

(e) Directors' remuneration

	2017 £ million	2016 £ million	2015 £ million
Salaries and short term employee benefits	2	2	2
Annual incentive plan	3	2	1
Non-Executive Directors' fees	1	1	1
Share option exercises(i)	2	-	-
Shares vesting ⁽ⁱ⁾	4	5	5
Post employment benefits(ii)	1	1	1
	13	11	10

- (i) Gains on options realised in the year and the benefit from share awards, calculated by using the share price applicable on the date of exercise of the share options and release of the awards.
- (ii) Includes the cash allowance in lieu of pension contributions.

Details of the individual Directors' remuneration are given in the Directors' remuneration report.

21. Principal group companies

The companies listed below include those which principally affect the profits and assets of the group. The operating companies listed below may carry on the business described in the countries listed in conjunction with their subsidiaries and other group companies.

	Country of incorporation	Country of operation	Percentage of equity owned [®]	Business description
Subsidiaries				
Diageo Ireland	Republic of Ireland	Worldwide	100%	Production, marketing and distribution of premium drinks
Diageo Great Britain Limited	England	Worldwide	100%	Marketing and distribution of premium drinks
Diageo Scotland Limited	Scotland	Worldwide	100%	Production, marketing and distribution of premium drinks
Diageo Brands B.V.	Netherlands	Worldwide	100%	Marketing and distribution of premium drinks
Diageo North America, Inc.	United States	Worldwide	100%	Production, importing, marketing and distribution of premium drinks
United Spirits Limited ⁽ⁱⁱ⁾	India	India	54.78%	Production, importing, marketing and distribution of premium drinks
Diageo Capital plc(iii)	Scotland	United Kingdom	100%	Financing company for the group
Diageo Finance plc(iii)	England	United Kingdom	100%	Financing company for the group
Diageo Investment Corporation	United States	United States	100%	Financing company for the US group
Mey İçki Sanayi ve Ticaret A.Ş.	Turkey	Turkey	100%	Production, marketing and distribution of premium drinks
Associates				
Moët Hennessy SNC ^(iv)	France	France	34%	Production, marketing and distribution of premium drinks

⁽i) All percentages, unless otherwise stated, are in respect of holdings of ordinary share capital and are equivalent to the percentages of voting rights held by the group.
(ii) Percentage ownership excludes 2.38% owned by the USL Benefit Trust.

22. Post balance sheet event

On 26 July 2017 the Board approved a share buyback programme of up to £1.5 billion for the year ending 30 June 2018.

⁽iii) Directly owned by Diageo plc.

⁽iv) French partnership.

⁽¹⁾ Diageo Finance B.V. (Netherlands) is a wholly-owned finance subsidiary of the group. As at 30 June 2017, there were no outstanding securities issued by Diageo Finance B.V.

Company balance sheet of Diageo plc

Financial statements of the company: Company balance sheet of Diageo plc

			30 June 2017		30 June 2016
	Notes	£ million	£ million	£ million	£ million
Non-current assets					
Investment in subsidiary undertakings	3	27,041		27,038	
Other financial assets	4	308		469	
Deferred tax assets	5	24		71	
Post employment benefit assets	6	214		33	
			27,587		27,611
Current assets					
Amounts owned by group undertakings		1,334		2,048	
Trade and other receivables		8		6	
Other financial assets	4	24		108	
Cash and cash equivalents		8		3	
·			1,374		2,165
Total assets			28,961		29,776
Current liabilities					
Amounts owed to group undertakings		(609)		_	
Borrowings		(31)		_	
Other financial liabilities	4	(24)		(108)	
Trade and other payables		(50)		(82)	
Provisions	7	(17)		(9)	
			(731)		(199)
Non-current liabilities					
Amounts owned to group undertakings		(8,246)		(9,576)	
Other financial liabilities	4	(308)		(469)	
Trade and other payables		_		(12)	
Provisions	7	(191)		(167)	
Post employment benefit liabilities	6	(108)		(179)	
			(8,853)		(10,403)
Total liabilities			(9,584)		(10,602
Net assets			19,377		19,174
Equity					
Share capital (2,754 million shares of 28 ¹⁰¹ / ₁₀₈ pence each)	9	797		797	
Share premium		1,348		1,347	
Merger reserve	9	9,161		9,161	
Other reserves		3,146		3,146	
			14,452	•	14,451
Retained earnings:					·
At beginning of year		4,723		4,975	
Profit for the year		1,482		1,526	
Other changes in retained earnings		(1,280)		(1,778)	
		,,,,,	4,925	., -,	4,723
Total equity			19,377		19,174

The accompanying notes are an integral part of these parent company financial statements.

These financial statements were approved by a duly appointed and authorised committee of The Board of Directors on 26 July 2017 and were signed on its behalf by Ivan Menezes and Kathryn Mikells, Directors.

Company registration number No. 23307

Statement of changes in equity for Diageo plc

				_	Retained earnings			
	Share capital £ million	Share premium £ million	Merger reserve £ million	Capital redemption reserve £ million	Own shares £ million	Other reserve £ million	Total £ million	Total equity £ million
At 30 June 2015	797	1,346	9,161	3,146	(2,228)	7,203	4,975	19,425
Profit for the year	-	-	-	-	-	1,526	1,526	1,526
Other comprehensive loss for the year	-	-	-	_	-	(368)	(368)	(368)
Employee share schemes	-	-	-	_	39	(38)	1	1
Share-based incentive plans	-	-	_	_	_	29	29	29
Tax on share-based incentive plans	_	_	_	_	_	3	3	3
Shares issued	_	1	_	_	_	-	-	1
Dividends paid	_	_	_	_	_	(1,443)	(1,443)	(1,443)
At 30 June 2016	797	1,347	9,161	3,146	(2,189)	6,912	4,723	19,174
Profit for the year	_	-	-	_	_	1,482	1,482	1,482
Other comprehensive income for the year	_	-	-	_	_	210	210	210
Employee share schemes	_	-	_	_	13	(23)	(10)	(10)
Share-based incentive plans	_	-	_	_	_	34	34	34
Tax on share-based incentive plans	_	-	_	_	_	1	1	1
Shares issued	_	1	_	_	_	_	-	1
Dividends paid	_	_	_	_	_	(1,515)	(1,515)	(1,515)
At 30 June 2017	797	1,348	9,161	3,146	(2,176)	7,101	4,925	19,377

The accompanying notes are an integral part of these parent company financial statements.

Notes to the company financial statements of Diageo plc

Financial statements of the company: Notes to the company financial statements of Diageo plc

1. Accounting policies of the company

Basis of preparation

The financial statements of Diageo plc (the company) are prepared in accordance with Financial Reporting Standard 101 Reduced Disclosure Framework (FRS 101).

In preparing these financial statements, the company applies the recognition, measurement, and disclosure requirements of International Financial Reporting Standards as adopted by the EU (IFRS), but makes amendments where necessary in order to comply with the Companies Act 2006 and has excluded certain information as permitted by FRS 101.

The financial statements are prepared on a going concern basis under the historical cost convention, except for certain financial instruments which are stated at their fair value.

By virtue of section 408 of the Companies Act 2006 the company is exempt from presenting a statement of income and disclosing employee numbers and staff costs. The company has taken advantage of the exemption under FRS 101 from preparing a cash flow statement and related notes, disclosures in respect of transactions and the capital management of wholly owned subsidiaries, the effects of new but not yet effective IFRSs and disclosures in respect of the compensation of Key Management Personnel.

Investment in subsidiaries

Investments in subsidiaries are stated at historical cost less impairment provisions for any permanent decrease in value. The carrying amounts of the company's investments are reviewed at each reporting date to determine whether there is an indication of impairment. If such an indication exists, then the asset's recoverable amount is estimated. Losses are recognised in the statement of income and reflected in an allowance against the carrying value. When a subsequent event causes the amount of impairment loss to decrease, the decrease in impairment loss is reversed through the statement of income.

Dividends paid and received

Dividends are included in the financial statements in the financial year in which they are approved. Dividends received are included in the financial statements in the year in which they are receivable.

Share-based payments - employee benefits

The company's accounting policy for share-based payments is the same as set out in note 17 to the consolidated financial statements. Where the company grants options over its own shares to the employees of its subsidiaries, it generally recharges the cost to the relevant group company. Where the amount is not recharged the value of the options is recognised as a capital contribution to the subsidiaries and increases the cost of investment.

Pensions and other post employment benefits

The company's accounting policy for post employment benefits is the same as set out in note 13 to the consolidated financial statements

The company acts as sponsor of all UK post employment plans for the benefit of employees and former employees throughout the group. There is no contractual agreement or stated policy for charging the net defined benefit costs for the plan as a whole measured in accordance with FRS 101 to other companies whose employees participate in these group wide plans. Recharges to other group companies are made on a funding basis only and are credited against service costs to the extent they relate to current service. Therefore the fair value of the plans' assets less the present value of the plans' liabilities are disclosed as a net asset or net liability on the company's balance sheet as it is deemed the legal sponsor of these plans. The net income charge reflects the increase in the defined benefit obligation resulting from service in the current year, benefit changes, curtailments and settlements. Past service costs are recognised in income. The net interest cost is calculated by applying the discount rate to the net balance of the defined benefit obligation and the fair value of the plan assets and is included in the income statement. Any differences due to changes in assumptions or experience are recognised in other comprehensive income.

Provisions

Provisions are liabilities of uncertain timing or amount. A provision is recognised if, as a result of a past event, the group has a present legal or constructive obligation that can be estimated reliably, and it is probable that an outflow of economic benefits will be required to settle the obligation. Provisions are calculated on a discounted basis. The carrying amounts of provisions are reviewed at each balance sheet date and adjusted to reflect the current best estimate.

Taxation

Current tax is based on taxable profit for the year. This requires an estimation of the current tax liability together with an assessment of the timing differences which arise as a consequence of different accounting and tax treatments. Full provision for deferred tax is made for timing differences between the recognition of gains and losses in the financial statements and their recognition in tax computations. The amount of deferred tax reflects the expected recoverable amount and is based on the expected manner of realisation or settlement of the carrying amount of assets and liabilities, using the basis of taxation enacted or substantively enacted by the balance sheet date. The company does not discount these balances. Tax benefits are not recognised unless it is probable that the tax positions are sustainable. Once considered to be probable, management reviews each material tax benefit to assess whether a provision should be taken against full recognition of the benefit on the basis of potential settlement through negotiation and/or litigation. Any interest and penalties on tax liabilities are provided for in the tax charge.

Financial instruments

Derivative financial instruments are recognised in the balance sheet at fair value calculated using discounted cash flow techniques based on market data applied consistently for similar types of instruments. Changes in the fair value of derivatives are reported in the statement of income. Gains and losses on derivatives that do not qualify for hedge accounting treatment are taken to the statement of income as they arise.

Significant assumptions underlying the valuation models and techniques used are disclosed in note 15 to the consolidated financial statements.

Amounts owed by and to other group companies are initially measured at fair value and are subsequently reported at amortised cost. Non-interest bearing receivables and payables are stated at their nominal value as they are due on demand.

For a number of loans owed to other group companies, the company has a contractual right to defer payment by one year and one day and therefore these amounts are disclosed as non-current liabilities.

Financial guarantee contract liabilities

Financial guarantee contract liabilities are measured initially at their fair values. These liabilities are subsequently measured at the higher of the amount determined under IAS 37 and the amount initially recognised (fair value) less where appropriate, cumulative amortisation of the initial amount recognised.

Critical accounting estimates and judgements

The company's critical accounting policies, which the Directors consider are of greater complexity and/or particularly subject to the exercise of judgements are the same as those disclosed in note 1 to the consolidated financial statements in respect of taxation, post-employment benefit, contingent liabilities and legal proceedings. A critical accounting estimate, specific to the company, is the assessment that the recoverable amount of the company's investment in subsidiaries is greater than the carrying amount.

2. Statement of income

Note 3 to the consolidated financial statements provides details of the remuneration of the company's auditor for the group.

Information on directors' emoluments, share and other interests, transactions and pension entitlements is included in the Directors' remuneration report in this Annual Report.

3. Investment in subsidiary undertakings

	£ million
Cost less provisions	
At 30 June 2016	27,038
Additions (a)	3
At 30 June 2017	27,041

Investments in subsidiaries are stated at historical cost of £27,327 million (2016 – £27,324 million) less impairment provisions of £286 million (2016 – £286 million).

(a) Investment in subsidiaries include £127 million (2016 – £124 million) of costs in respect of share-based payments, granted to subsidiary undertakings which were not recharged to the subsidiaries. In the year ended 30 June 2017 the company recognised additions of £3 million (2016 – £2 million) in respect of options not recharged.

A list of group companies as at 30 June 2017 is provided in note 11.

4. Other financial assets and liabilities

At 30 June 2017 financial assets and liabilities comprise the fair value of interest rate swaps and cross currency interest rate swaps with subsidiary undertakings, where the company acts as an intermediary between group companies, therefore it is not expected that there will be any net impact on future cash flows.

Information on financial risk management for the group is presented in note 15 to the consolidated financial statements.

5. Deferred tax assets and liabilities

The amounts of deferred tax accounted for in the balance sheet comprises the following net deferred tax assets/(liabilities):

	Post employment plans £ million	Other temporary differences £ million	Total £ million
At 30 June 2015	(60)	53	(7)
Recognised in statement of income	(1)	(11)	(12)
Recognised in other comprehensive income and equity	89	1	90
At 30 June 2016	28	43	71
Recognised in statement of income	(6)	_	(6)
Recognised in other comprehensive income and equity	(40)	(1)	(41)
At 30 June 2017	(18)	42	24

Deferred tax on other temporary differences includes assets in respect of the UK Thalidomide Trust liability of £36 million (2016 – £35 million) and share-based payment liabilities of £6 million (2016 – £7 million).

6. Post employment benefits

The movement in the net (deficit)/surplus for the two years ended 30 June 2017, for all UK post employment plans for which the company is the sponsor, is as follows:

Financial statements of the group: Notes to the company financial statements of Diageo plc

	Plan assets £ million	Plan liabilities £ million	Net (deficit)/ surplus £ million
At 30 June 2015	5,922	(5,625)	297
Sale of businesses	-	2	2
Charge before taxation	216	(266)	(50)
Other comprehensive income/(loss)	98	(586)	(488)
Contributions by group companies	93	-	93
Employee contributions	1	(1)	-
Benefits paid	(283)	283	-
At 30 June 2016	6,047	(6,193)	(146)
Charge before taxation	166	(233)	(67)
Other comprehensive income/(loss)	817	(597)	220
Contributions by group companies	99	-	99
Employee contributions	1	(1)	-
Benefits paid	(341)	341	-
At 30 June 2017	6,789	(6,683)	106

The balance sheet analysis of the post employment plans is as follows:

		2017		2016
	Non- current assets £ million	Non- current liabilities £ million	Non- current assets £ million	Non- current liabilities £ million
Funded plans	214	-	33	(80)
Unfunded plans	_	(108)	_	(99)
	214	(108)	33	(179)

Additional information on the UK post employment plans and the principal risks and assumptions applicable is disclosed in note 13 to the consolidated financial statements.

7. Provisions

Provisions comprise the discounted value of the company's commitment to the UK Thalidomide Trust, and will be utilised over the period of the commitment up to 2037.

	£ million
At 30 June 2016	176
Provisions charged during the year	64
Provisions utilised during the year	(38)
Unwinding of discounts	6
At 30 June 2017	208

At 30 June 2017 £17 million (2016 – £9 million) of the provision is current and £191 million (2016 – £167 million) is non-current. Information in respect of the amounts charged during the year is disclosed in note 8 to the consolidated financial statements.

8. Financial guarantees

The company has guaranteed certain borrowings of subsidiaries which at 30 June 2017 amounted to £8,099 million (2016 - £9.048 million).

The company has also provided irrevocable guarantees relating to the liabilities of certain of its Irish and Dutch subsidiaries. In addition, the company has provided a guarantee to the Guinness Ireland Group Pension Scheme.

The Directors do not expect the company to be liable for any legal obligation in respect of these financial guarantee agreements, and they have been recognised at nil fair value.

9. Shareholders' funds

(a) Merger reserve

On the acquisition of a business, or of an interest in an associate, fair values, reflecting conditions at the date of acquisition, are attributed to the net assets acquired. Where merger relief is applicable under the UK Companies Acts, the difference between the fair value of the business acquired and the nominal value of shares issued as purchase consideration is treated as a merger reserve.

(b) Own shares

At 30 June 2017 own shares comprised 5 million ordinary shares held by employee share trusts (2016 – 7 million; 2015 – 8 million); 222 million ordinary shares repurchased and held as treasury shares (2016 – 223 million; 2015 – 223 million); and 14 million ordinary shares held as treasury shares for hedging share scheme grants (2016 – 14 million; 2015 – 17 million).

As at 30 June 2017 Guinness Ireland Group Pension Scheme held 22,807 ordinary shares of Diageo plc (2016 – 30,369) shares. Information on movements in own shares is provided in note 17(c) to the consolidated financial statements.

(c) Retained earnings

The net balance on retained earnings is available for the payment of dividends, or purchase of own shares.

10. Post balance sheet event

On 26 July 2017 the Board approved a share buyback programme of up to £1.5 billion for the year ending 30 June 2018.

11. Group companies

In accordance with Section 409 of the Companies Act 2006 a full list of subsidiaries, partnerships, associates, joint ventures and joint arrangements, the country of incorporation and the effective percentage of equity owned, as at 30 June 2017 are disclosed below. Unless otherwise stated the share capital disclosed comprises ordinary shares which are indirectly held by Diageo plc.

Fully owned subsidiaries	Footnotes
1759 Property Limited	1
Agropecuarias Las Marias I C.A.	2
AGS Employee Shares Nominees (Ireland) Designated Activity Company	1
Alexander & James B.V.	3
Anyslam Investments	4
Anyslam Limited ^{(i),(viii)}	4
Arran Tradings, C.A.	5
Arthur Bell & Sons Limited ⁽ⁱⁱ⁾	6
Arthur Guinness Son & Company (Dublin)(iii)	1
Atalantaf Limited	7
Ballroom Acquisition, Inc.	8
Brandhouse Beverages (Pty) Limited	9
Bundaberg Distilling Company Pty. Limited ^(v)	10
Bundaberg Distilling Investments Pty Ltd ⁽ⁱⁱⁱ⁾	11
Carillon U.K. Limited ⁽ⁱⁱ⁾	6
Cellarers (Wines) Limited	4
CJSC D Distribution	12
CJSC IDV Selviac	13
Clyde Trading, C.A.(v)	14
Crescendo Australia Pty Ltd ⁽ⁱⁱⁱ⁾	11
Cupar Trading, C.A. ^(v)	14
D.C.L (Holdings) Australia Proprietary Limited(ii),(iii)	11
Deasy & Co. Limited ⁽ⁱⁱ⁾	15
DEF Investments Limited	4
Diageo (IH) Limited ⁽ⁱⁱ⁾	4
Diageo (Shanghai) Limited	16
Diageo Americas Supply Quebec Distribution Inc.	17
Diageo Americas Supply, Inc.	8
Diageo Americas, Inc.	8
Diageo Angola Limitada	18
Diageo Asia Pacific Shared Services Centre Limited, Inc.	19
Diageo Atlantic B.V.	3
Diageo Australia Limited ⁽ⁱⁱⁱ⁾	11
Diageo Austria GmbH	20
Diageo Balkans Limited	4
Diageo Beer Company USA	8
Diageo Belgium N.V.	21
Diageo Brands B.V.	3
Diageo Brands Distributors LLC	22
Diageo Brands Holdings B.V.	3
Diageo Brands Nigeria Ltd	23
Diageo Brasil Ltda	24
Diageo Bulgaria Ltd	25
Diageo Business Services India Private Limited	26
DIAGEO Business Services Limited	27
Diageo Canada Holdings Inc.	28
Diageo Canada Inc.	28
Diageo Capital plc ⁽ⁱ⁾	6
Diageo Chile Limitada	29
Diageo China Limited	30
Diageo CL1 Limited	4
Diageo Colombia S.A.	31
Diageo Costa Rica S.A.	32
Diageo Croatia d.o.o.za usluge	33

Diageo Czech Marketing Services LLC Diageo do Argentina S A	34
Diageo de Argentina S.A.	
Diageo Del Peru S.A. Diageo Denmark AS	36 37
Diageo Distilleries Private Limited(vii)	38
Diageo Distilling Limited®	6
Diageo Dominicana S.R.L	39
Diageo DV Limited	4
Diageo Eire Finance & Co	4
Diageo Employee Ownership Program Organisation	27
Diageo Employee Shares Nominees Limited ^{(0,(ii)}	4
Diageo Espana S.A.	40
Diageo Europe Holdings Limited	1
Diageo Export SR Inc. ⁽ⁱⁱ⁾	41
Diageo Finance Australia LLP	4
Diageo Finance B.V. [©]	3
Diageo Finance plc [®]	4
Diageo Finance US Limited	4
Diageo Financing Turkey Limited	4
Diageo France Holdings S.A.S.	42
Diageo France Investments S.A.S.	42
Diageo France S.A.S.	42
Diageo Germany GmbH	43
Diageo Ghanaian Holdings B.V.	3
Diageo Global Supply IBC Limited®	44
Diageo Great Britain Limited	4
Diageo Group Insurance Company Limited	45
Diageo GTME Pte Ltd	46
Diageo Healthcare Limited [®]	4
Diageo Hellas S.A.	47
Diageo Highlands B.V.	3
Diageo Highlands Holding B.V.	3
Diageo Holdings Limited [®]	4
Diageo Holdings Netherlands B.V.	3
Diageo Holland Investments Limited ⁽ⁱⁱ⁾	4
DIAGEO HUNGARY FINANCE Limited Liability Company	27
DIAGEO Hungary Marketing Services Limited Liability Company	27
Diageo Inc.	8
Diageo India Private Limited	48
Diageo Investment Corporation	8
Diageo Investment Holdings Limited	4
Diageo Ireland	1
Diageo Ireland Finance 1	1
Diageo Ireland Finance 2	1
Diageo Ireland Finance 3	1
Diageo Ireland Finance Unlimited Company	1
Diageo Ireland Holdings	1
Diageo Ireland Pension Trustee Designated Activity Company	1
Diageo Ireland Quebec Distribution Inc.	17
Diageo Italia S.p.A.	49
Diageo Jamaica Limited	50
Diageo Japan K.K	51
Diageo Kazakhstan LLP.	52
Diageo Kenya Limited	53
Diageo Korea Company Limited	54
Diageo Latin America & Caribbean LLC	8
Diageo Lebanon Holding SAL	55
Diageo Mexico Comercializadora S.A. de C.V.	56
Diageo Mexico II SA de CV Sociedad Financiera de Objeto Multiple	56
Diageo Mexico SA de CV	56
Diageo Mozambique Lda.	57
Diageo Nederland B.V.	3

58

Diageo New Zealand Limited(iii)

8 44 59 14 60 3 4	Grandmet Foods (UK) Limited ⁽ⁱⁱ⁾ Guinness Cameroun S A Guinness Exports Limited Guinness France Holdings S.A.S Guinness Limited ⁽ⁱⁱ⁾	4 85 4 42
59 14 60 3 4	Guinness Exports Limited Guinness France Holdings S.A.S	4
14 60 3 4	Guinness France Holdings S.A.S	
60 3 4		42
3 4	Guinness Limited ⁽ⁱ⁾	
4		4
	Guinness Overseas Holdings Limited ⁽¹⁾	4
61	Guinness Overseas Limited	4
	Guinness Storehouse Ireland Pension Trustees Designated Activity Company	1
62	Guinness Storehouse Limited	1
4	Guinness UDV Korea Limited ⁽ⁱⁱ⁾	86
63		1
41	Harp Ireland Limited ⁽ⁱⁱ⁾	1
41	Horizon Developments Limited ⁽ⁱⁱ⁾	87
64	International Distillers – Zimbabwe (Private) Limited ⁽ⁱⁱ⁾	88
65	Irish Ale Breweries	1
66	Irish Ale Breweries (Sales) Limited ⁽ⁱⁱ⁾	1
67	Irish Ale Breweries Holdings ⁽ⁱⁱⁱ⁾	1
67	Islay Trading, C.A.	5
68	J & B Scotland Limited ⁽ⁱⁱ⁾	6
4	James Buchanan & Company Limited®	4
6	John Haig & Company Limited	6
4	John Walker and Sons Limited ⁽ⁱⁱ⁾	4
46	Johnnie Walker House Beijing Co. Ltd.	89
46	Joseph E. Seagram & Sons Limited(10),(111)	28
69	Jus-Rol Limited	4
9	Justerini & Brooks, Limited	90
70	L4L Trading, C.A.	5
71	Lamington Company [®]	15
72	Liquor Investment Llc.	8
73	Lismore Trading, C.A.	5
4	-	1
1		91
4		92
4		92
4		93
74		94
4	National Sorghum Breweries Properties Proprietary Limited ⁽ⁱⁱ⁾	95
75	Newshelf 1167 Proprietary Limited ^(v)	95
4		15
4		41
76		4
77	Phenix Gabon SARL	96
		1
79		1
	Powtom 13 Limited	
		1
		1
		1
		1
		4
		97
		98
		15
		15
		3
		95
		44
	-	99
		3
		80
		100
	63 41 41 64 65 66 67 67 68 4 46 46 46 46 47 71 72 73 4 74 4 75 4 4 76 77 78	63 Guinness Ventures Limited 41 Harp Ireland Limited ¹⁰¹ 41 Horizon Developments Limited ¹⁰¹ 41 Horizon Developments Limited ¹⁰¹ 42 International Distillers – Zimbabwe (Private) Limited ¹⁰¹ 43 Inish Ale Breweries (Sales) Limited ¹⁰¹ 44 Irish Ale Breweries (Sales) Limited ¹⁰¹ 55 Irish Ale Breweries Holdings ¹⁰¹ 66 Irish Ale Breweries Holdings ¹⁰¹ 67 Islay Trading, C.A. 68 J.& B Scotland Limited ¹⁰¹ 6 James Buchanan & Company Limited ¹⁰² 6 John Halg & Company Limited 6 John Halg & Company Limited ¹⁰³ 6 Johnnie Walker House Beijing Co. Ltd. 7 Joseph E. Seagram & Sons Limited ¹⁰⁴ 6 Joseph E. Seagram & Sons Limited ¹⁰⁵ 6 Justenini & Brooks, Limited 7 Justenini & Brooks, Limited 7 Lamington Company ¹⁰⁸ 7 Lamington Company ¹⁰⁹ 7 Liquor Investment Uc. 7 Lismore Trading, C.A. 7 Macardle Moore & Company Limited ¹⁰⁹ 8 Meta Abo Brewery Share Company 8 Mey Alkollu Uskler Sanayi ve Ticaret A.S. 9 Mey Ikicilu Uskler Sanayi ve Ticaret A.S. 9 Mey Ikicilu Uskler Sanayi ve Ticaret A.S. 9 Mey Ikicilu Cikler Sanayi ve Ticaret A.S. 9 Mey Ikicilu Cikler Sanayi ve Ticaret A.S. 9 Mey Rrum Company (Jamaica) Limited ¹⁰¹ 9 Newshelf 1167 Proprietary Limited ¹⁰² 9 Newshelf 1167 Proprietary Limited ¹⁰³ 9 Nicholas Doyle (New Ross) Limited ¹⁰⁴ 9 North Island United Enterprise Holdings Inc ¹⁰⁵ 7 Powtom 13 Limited 7 Phenix Gabon SARL 7 Powtom 13 Limited 80 Powtom 14 Limited 81 Powtom 18 Limited 9 Powtom 18 Limited 9 Powtom 18 Limited 9 Powtom 18 Limited 9 Powtom 18 Limited 9 Powtom 18 Limited 1 PS (Sales and Distribution) Limited ¹⁰⁰ 8 R& Balley & CO 8 R& Balley Ressi Jayaprima 8 R& A Balley Ressi Jayaprima 8 R& A Balley Ressi Jayaprima 8 R& A Balley Ressi Jayaprima 8 R& A Balley Ressi Jayaprima 8 R& A Balley Ressi Jayaprima 8 R& Balley Ressi Jayaprima 8 R& Balley Ressi Jayaprima 9 R& Balley Ressi Jayaprima 9 R& Balley Ressi Jayaprima 9 R& Balley Ressi Jayaprima 9 R& Balley Ressi Jayaprima 1 Selviac Nederland BV. 1 Servicios Agawera, S.A.de CV. 1 Sichuan Chengdu Shuijingfang Group Co., Ltd ¹⁰¹

East African Maltings Limited

St. James's Gate Trading Company ⁽ⁱⁱ⁾		1	Four Seasons Wines Limited(xi)	54.78%	122
Streetcar Investment Holding Pte. Ltd.		46	Gilbeys East Africa Limited(ii)	76.85%	109
Sumagro Limited ⁽ⁱⁱ⁾		101	Guinness Canada Limited	51.00%	123
Tanqueray Gordon and Company, Limited®		4	Guinness Ghana Breweries Limited	80.39%	124
Tequila Don Julio Servicios, S.A.de C.V.		80	Guinness Nigeria plc	54.32%	23
The Bulleit Distillery, Inc.		102	Harp Distributors Limited(iii)	76.85%	109
The Connacht Mineral Water Company Limited(ii)		15	Industrias Pampero C.A. ⁽ⁱⁱ⁾	96.80%	78
The Distillers Company (Biochemicals) Limited®		4	International Distillers Kenya Limited®	76.85%	109
The Pierre Smirnoff Company Limited(v)		8	International Distillers Uganda Limited	50.03%	125
The Pimm's Drinks Company Limited ⁽ⁱⁱ⁾		4	Kenya Breweries Limited	50.03%	109
Trelawny Estates Limited		103	Kenya Distillers Limited ⁽ⁱⁱ⁾	76.85%	109
UDV (SJ) Holdings Limited ⁽ⁱ⁾		4	Kenya Liquor Distributors Limited ⁽ⁱⁱ⁾	76.85%	109
UDV (SJ) Limited		4	Ketel One Worldwide B.V. ^(iv)	50.00%	3
UDV Ireland Group (Trustees) Designated Activity Comp	oany	15	Lakeside MWS Limited Liability Partnership	27040/	4
UDV Ireland Group Unlimited Company		15	Liquidity Inc. LLC ^{(ii),(xi)}	27.94%	126
UDV Operations Ireland Limited®		15	Lochside MWS Limited Partnership		6
United Beverages Pension Trustees Company Limited b	y Guarantee	15	Masterplan (Kenya) Limited(iii)	50.03%	109
United Beverages Sales Limited®		15	McDowell & Co. (Scotland) Ltd(xi)	54.78%	6
United Distillers & Vintners (SJ) B.V.(ii)		4	Montrose International SA ^(xi)	54.78%	127
United Distillers & Vintners Philippines Inc®		41	Palmer Investment Group Limited(xi)	54.78%	128
United Distillers Canada Inc.		104	Pioneer Distilleries Limited ^(xi)	41.01%	129
United Distillers France Limited®		4	Royal Challengers Sports Private Limited ^(xi)	54.78%	122
United Distillers France SAS ⁽ⁱⁱ⁾		42	RUM CREATION & PRODUCTS, INC.(v)	50.00%	130
United Distillers Investments Limited®		4	Salopia Limited ⁽ⁱⁱ⁾	50.03%	109
United Distillers Southern Africa (Proprietary) Limited		9	Serengeti Breweries Limited	25.52%	131
United Distillers UK plc ⁽ⁱⁱ⁾		6	Seychelles Breweries Limited	54.40%	132
United National Breweries (SA) Proprietary Limited®		95	Shaw Wallace Overseas Limited(xi)	54.78%	4
Ursus Vodka Holding N.V.		3	Sichuan Shuijingfang Jiuye Co. Limited ⁽ⁱⁱ⁾	39.71%	112
Vast Fund Limited		105	Sichuan Swellfun Co., Ltd	39.71%	100
Vignobles Internationaux S.A.S.		106	Sovereign Distilleries Limited(xi)	54.78%	129
W. & A. Gilbey Limited®		4	Tembo Properties Limited(ii)	50.03%	109
Werneth Mould Engineering Limited		4	Tern Distilleries Private Limited(xi)	54.78%	129
William Sanderson and Son Limited®		6	Turk Alkollu Icki ve Sarap Endustri Ltd.	66.00%	133
Winchester House Property Company Limited®		4	Tusker Football Club	50.03%	109
Ypioca Agricola LTDA		107	UB Sports Management Overseas Ltd ^(xi)	54.78%	134
Ypioca industrial de Bebidas S.A. Zepf Technologies UK Limited		108	UDV Kenya Limited Uganda Breweries Limited	76.85% 49.03%	109 121
Zeta Importers, C.A. ^(v)		14	ULM Holdings Inc. ⁽ⁱⁱ⁾	40.00%	41
•		14	United Spirit Singapore Pte. Ltd .	54.78%	135
Subsidiaries where the effective interest			United Spirits (Great Britain) Limited(xi)	54.78%	4
is less than 100% ^(ix)	% owned by Diageo	Footnotes	United Spirits (Shanghai) Trading Company Ltd(xi)	54.78%	136
Allsopp (East Africa) Limited(ii)	48.52%	109	United Spirits (UK) Limited(xi)	54.78%	4
ANEJOS DE ALTURA, SOCIEDAD ANONIMA	50.00%	110	United Spirits Limited (all)	54.78%	122
Asian Opportunities and Investment Limited	54.78%	111	United Spirits Nepal Pvt. Limited(si)	45.17%	137
California Simulcast Inc ⁽ⁱⁱ⁾	80.00%	8	USL Holdings (UK) Limited ^(xi)	54.78%	4
Chengdu Jianghai Trade Development Co. Limited	39.71%	100	USL Holdings Limited®.(a)	54.78%	128
Chengdu Jiayuan Jiuye Marketing Co. Limited(ii)	39.71%	100	Vietnam Spirits and Wine LTD	55.00%	138
Chengdu Rongshangfang Marketing Co. Limited	39.71%	112	victiani Spints and wine Erb	33.0070	130
Chengdu Ruijin Trade Co. Limited	39.71%	113	Associates	% owned by Diageo	Footnotes
Chengdu Shuijingfang Jiuye Co. Limited	39.71%	114	Ballindalloch Distillery LLP	33.33%	139
Chengdu Shuijingfang Marketing Co. Limited	39.71%	115	Ban Poitin Ltd	20.00%	140
Chengdu Tengyuan Jiuye Marketing Co. Limited	39.71%	100	Belsazar GmbH	20.00%	141
D/CE Holdings LLC	50.00%	8	Cambridge Distillery Limited	26.00%	142
DC Brands B.V. ⁽ⁱⁱⁱ⁾	50.00%	3	Canbrew B.V. ^(iv)	28.16%	143
Diageo Lebanon SAL	84.99%	116	Clarendon Distillers Limited	27.00%	144
Drury Lane/Dryden Street Company No.1 Limited	55.00%	117	Compania Cervecera De Canarias, S.A.	20.00%	145
EABL (Tanzania) Limited(ii)	50.03%	118	Copper Dog Whisky Limited	30.00%	146
EABL International Limited ⁽ⁱⁱ⁾	50.03%	109	Del Professore Limited	20.00%	147
East African Beverages (Southern Sudan) Limited	49.53%	119	Hanoi Liquor Joint Stock Company (Halico)	45.57%	148
East African Breweries Limited	50.03%	109	International Brand Developers N.V.	25.00%	150
East African Breweries Rwanda Limited	50.03%	120	Longflint Drinks Limited	25.00%	150
East African Maltings (Uganda) Limited	50.03%	121	Melius Drinks Ltd	20.00%	151
East African Maltings Limited	50.0204	100	Modern Spirits I Ic	20.0004	152

50.03%

109

Modern Spirits, Llc

20.00%

152

Moet Hennessy International	34.00%	153
Moet Hennessy, SNC	34.00%	153
Mr Black Spirits Pty Ltd.	20.00%	154
New World Whisky Distillery PTY Limited	30.00%	155
Seedlip Ltd	20.00%	147
Soh Spirits LLC	20.00%	156
Stauning Whisky Holding ApS	40.00%	157
The Scotch Whisky Heritage Centre Limited ^(vi)	22.38%	158
The Westbourne Drinks Company Limited	20.00%	159
Valdomino Premium Spirits, S.L.	20.00%	160
Zwack Unicum plc	26.00%	161

Joint ventures	% owned by Diageo	Footnotes
Lothian Distillers Limited	50.00%	162
North British Distillery Company Limited	50.00%	162

% owned by Diageo	Footnotes
51.00%	51
63.02%	163
67.00%	3
60.90%	164
50.00%	32
47.35%	165
59.71%	166
67.00%	167
0.05%	168
67.00%	169
67.00%	170
67.00%	171
67.00%	172
67.00%	173
60.90%	174
50.00%	175
	51.00% 63.02% 67.00% 60.90% 50.00% 47.35% 59.71% 67.00% 67.00% 67.00% 67.00% 67.00% 67.00%

- (i) Directly owned by Diageo plc.
- (ii) Dormant company.
- (ii) Ownership held in class of A shares.
- (iv) Ownership held in class of B shares.
- (v) Ownership held in class of A shares and B shares.
- (vi) Ownership held in preference shares
- (vii) Ownership held in equity shares and preference shares.
- (viii) 99.11% owned by Diageo plc.
- (ix) Companies controlled by the group based on management's assessment.
- (x) Diageo shares joint control over these entities under shareholders' agreements, and Diageo's rights to the profit, assets and liabilities of the companies are dependent on the performance of the group's brands rather the effective equity ownership of the companies.
- (xi) Based on 54.78% equity investment in USL that excludes 2.38% owned by the USL Benefit Trust.
- (xii) Operation is managed by Moët Hennessy.
- (xiii) Operation is managed by Diageo.

Footnotes

- 1 St. James's Gate, Dublin 8, Republic of Ireland
- 2 Carretera Nacional Acarigua-Barquisimeto Casa Agropecuaria Las Marias I C.A.S-N Sector los Guayones La Miel, Lara, Venezuela
- 3 Molenwerf 12, 1014 BG Amsterdam, The Netherlands
- 4 Lakeside Drive, Park Royal, London, NW10 7HQ, United Kingdom
- 5 Calle 1 con calle Calle 1 Este; Edificio y Galpon BTP, Zona Industrial La Caracarita; Municipio Los Guayos; estado Carabobo, Venezuela
- 6 Edinburgh Park, 5 Lochside Way, Edinburgh, EH12 9DT, United Kingdom
- 7 Canon's Court 22 Victoria Street Hamilton HM12, Bermuda
- 8 801 Main Avenue Norwalk, CT 06851, United States
- 9 1st floor, Block B, C and D, Black River Business Park, Cnr Nelson and Fir Street, Observatory, 7925, South Africa
- 10 Whitted Street, Bundaberg, QLD 4670, Australia
- 11 Level 1, 162 Blues Point Road, McMahons Point, NSW 2065, Australia
- 12 1/2 Pyatnitskaya Ulitsa, bld. 1, Moscow 115035, Russia
- 13 7 Gasheka ulitsa, Moscow 123056, Russia
- 14 Av. Circunvalacion Norte (Jose Asunsion Rodriguez) Edificio Distribuidora Metropol, Porlamar, Estado Nueva Esparta, Venezuela

- 15 Nangor House, Western Estate, Nangor Road, DUBLIN, 12, Republic of Ireland
- 16 Room 2502, No. 28, Jia Feng Road, Waigaoqiao Free Trade Zone, Shanghai, China
- 17 1100, 50e Avenue, Lachine, QC H8T 2V3, Canada
- 18 Rua Fernao de Sousa, Condominio Bengo, Letter A, 11.s floor, Fraction A37, neighbourhood Vila Alice, Municipality of Luanda, Province of Luanda, Angola
- 19 20th Floor, Uptown Place Tower 2, 11th Drive Fort Bonifacio, Taguig City, Philippines
- 20 Teinfaltstrasse 8, 1010 Wien, Austria
- 21 Z.3 Doornveld 150; 1731 Zellik; Belgium
- 22 115034 Moscow, Kaspiyskaya st. 22/1 , building 5, premise 7K31 floor 3, Russia
- 23 24 Oba Akran Avenue, PMB 21071, Ikeja, Lagos, Nigeria
- 24 Rua Olimpiadas, 205, 14 and 15th floor, Vila Olimpia, Sao Paulo/SP, CEP 04551-000. Brazil
- 5 7 Iskarsko Shose Blvd., Trade Center Europe, building 12, floor 2, Sofia 1528, Bulgaria
- 26 Karle SEZ, Hub #2, 2nd Floor, 100 Ft Kempapura Main Road, Nagawara, Bangalore – 560 045, India
- 27 1132 Budapest, Vaci ut 20-26, Hungary
- 28 134 Peter Street, Suite 1501, Toronto, ON M5V 2H2, Canada
- 29 Cerro El Plomo 5630 Piso 13 Las Condes, Chile
- 30 Room 3903-3913, Tower II, Plaza 66, 1366 Nanjing West Road, Shanghai, China
- 31 100 street No.13 21 Office 502. Bogotà, Colombia
- 32 Llorente de Tibas, 1Km este del Periodico La Nacion. San Jose, Costa Rica
- 33 Hektoroviceva ulica 2 10000 Zagreb, Croatia
- 34 Prague 4, Na Pankráci 1724/129, Postal code 140 00, Czech Republic
- 35 Italia 415- 3rd Floor, B1638BMC Vicente Lopez, Buenos Aires, Argentina
- 36 Ciudadela Zofratacna Mz. D Lt. 8,9,10,15,16 y 17 Carretera Panamericana Sur Km 13, Tacna. Peru
- 37 Sundkrogsgade 21, st.; 2100 Copenhagen, Denmark
- 38 1st Floor, D-2, Southern Park, Saket Place, New Delhi-110017, India
- 39 Av Lope de Vega, No 29, Torre Novocentro piso 11, Suite 1101, Ensanche Naco, Distrito Nacional Republica Dominicana, Dominican Republic
- 40 Avda. de la Victoria 32, Madrid, Spain
- 41 15th Floor, W-fifth Building, 5th Avenue, Bonifacio Global City, Taguig City, Philippines
- 42 17, rue de la Banque, 75002 Paris, France
- 43 Reeperbahn 1 20359 Hamburg, Germany
- 44 3rd Floor Capital House, 3 Upper Queen Street, Belfast, United Kingdom
- 45 Diageo Group Insurance Company Limited Heritage Hall, Le Marchant Street, St Peter Port, GY1 4HY, Guernsey
- **46** 112 Robinson Road #05-01, Singapore 068902, Singapore
- 47 27, Agiou Thoma Street, Marousi, 151 24, Athens, Greece
- 48 4th Floor, Piramal Tower, Peninsula Corporate Park, Lower Parel, Mumbai – 400 013, India
- 9 Via Ernesto Lugaro 15 1126 Torino, Italy
- 50 214 Spanish Town Road. P.O. Box 190. Kingston 11, Jamaica
- 51 4-10-2 Nakano, Nakano-ku, Tokyo, Japan
- 52 Almaty city, Bostandik district, 050040, Timiryazev street 28 V, Kazakhstan
- 53 2ND FLOOR, APOLLO CENTRE, RING ROAD PARKLANDS, WESTLANDS, P O BOX 764 00606 NAIROBI, Kenya
- 54 46 Dumujae-ro, Bubal-eup, Icheon-shi, Gyeonggi-do, South Korea
- 55 Uthman Arakji & Associates, Ibiza Building, Verdun Str., PO Box 113-5631, Beirut. Lebanon
- 56 Ejercito Nacional 843-B Piso 2, Torre Paseo, Acceso B, Colonia Granada C.P. 11520 Mexico D.F., Mexico
- 57 Avenida Marginal parcela 141 2do Andar Predio da Global Alliance Caixa Postal 96 Maputo, Mozambique
- 58 80 Queen Street, Auckland, 1010, New Zealand
- 59 Karenslyst Alle 11, 0278 Oslo, Norway
- 60 Strada Statale 63 12069 Santa Vittoria d'Alba CUNEO, Italy
- 61 Avenida la Rotonda Business Park, Torre V Piso 15, Costa del Este, Ciudad de Panama, Panama
- 62 Avda Aviadores del Chaco 2050. Edificio World trade center. Torre 3 piso 11, Paraguay
- 63 Calle Las Begonias 415 Piso 03 Of. 301, San Isidro, Lima, Peru
- 64 Warsaw, Przyokopowa Str. 31, PL 01 208 Warsaw, Poland
- 65 Edificio Arts Avenida D. Joao II, No 49 Torre A, 100 Piso 1990-085 Lisboa, Portugal
- 66 270 Munoz Rivera Ave. San Juan, PR 00918, Puerto Rico
- 67 14, rue Jules Thirel A30 97460 Saint Paul, La Reunion
- 68 Unit 3, 27F, One Midtown, 11 Hoi Shing Road, Tsuen Wan, NT, Hong Kong

- 69 Building 3, Maxwell Office Park, Magwa Crescent West, Waterfall City, Midrand, 2090, South Africa
- 70 Rue du Grand-Pré 2 b CH-1007 Lausanne, Switzerland
- 71 Estrada Nacional numero 1, Micanhine, Marracuene, Mozambique
- 72 Gavlegatan Street 22/C Stockholm 11330, Sweden
- 73 Plaza 2000, 16th Floor, 50th Street, P.O. Box 0816-01098, Panama City, Panama
- 74 Ukraine, 02152, Kyiv, 1v Pavla Tychyny avenue, office V704, Ukraine
- 75 Av. Luis A. de Herrera, 1.248, WTC-Torre II office 1074, Montevideo, Uruguay
- 76 State of Delaware, 3411 Silverside Road, Rodney Building #104, Wilmington, DE 19810, New Castle County, United States
- 77 1131 King Street, Christiansted, St. Croix, U.S. Virgin Islands 00820-4971, United States
- 78 Ave. San Felipe Urbanización La Castellana, Edificio Centro Coinasa, Piso 6. Caracas, 1060, Venezuela
- 79 No. 157, 21/8 Street, Phuoc My Ward, Phan Rang Thap Cham City, Ninh Thuan Province, Vietnam
- 80 Porfirio Diaz # 17, Atotonilco el Alto, Jalisco, Mexico
- 81 Av Intercomunal Alí Primera, Los Tagues, Estado Falcón, Venezuela
- 82 Albury Mill Mill Lane, Chilworth, Guildford, Surrey, GU4 8RU, United Kingdom
- 83 Baker Tilly Ryan Glennon, Trinity House, Charleston Road, Ranelagh, Dublin 4, Republic of Ireland
- 84 Second Floor, Century Yard, P O Box 448GT, Cricket Square, Grand Cayman, Cayman Islands
- 85 Bassa industrial trade zone, Ndog Hemll, PO BOX 1213 Douala, Cameroon
- 36 32nd Fl., Star Tower 737, Yuksam-dong, Kangnam-gu, Seoul, South Korea
- 87 3 Themistokli Dervi Ave, Julia House, 1066, Nicosia, Cyprus
- 38 48 Midlothian Avenue, Eastlea, Harare, Zimbabwe
- 89 Level 2, Building F No. 23 Qian Men Dong Da Jie Dong Cheng District Beijing, China
- 90 61 St. James's Street, London, SW1A 1LZ, United Kingdom
- 91 Sebeta Hawas Wereda Kebele 05 Oromia Regional State, PO BOX 3351, Addis Ababa, Ethiopia
- 92 Büyükdere Cad. Bahar Sok. No:13 River Plaza Kat:25 34394 Þibli/Ýstanbul, Turkey
- 93 Av La Hormiga con Intersección de la Carretera via Payara, C.C. Tierra Buena. Acarigua. Estado Portuguesa, Venezuela
- 94 4 King Street Trelawny, Falmouth; Trelawny, Jamaica
- 95 Gallagher House, Gallagher Estate, Richards Drive, Midrand 1685, South Africa
- 96 c/o SOBRAGA, P O Box 487, Libreville, Gabon
- 97 Sudirman Plaza, Plaza Marein 15th floor, Jl. Jend Sudirman Kav.76-78, Jakarta 12910. Indonesia
- 98 Jl.Raya Kaba-Kaba No.88, Banjar Carik Padang, Dusun Nyambu, Desa Nyambu, Kecamatan Kediri, Kabupaten Tabanan, Bali, Indonesia
- 99 Chervonoarmiyska Street, bld. 9/2, apt. 70, Kyiv, Ukraine
- 100 No. 9, Quanxing Road, Jinniu District, Chengdu, China
- 101 CRB Africa Legal Attorneys, Plot 60, Ursino Street P.O. Box 32840, Dar es Salaam, Tanzania
- 102 3860 Fitzgerald Road Louisville, KY 40216, United States
- 103 7th Floor, Scotiabank Centre, Duke Street, Kingston, Jamaica
- 104 225 Avenue Lafleur, LaSalle, QC H8R 3H2, Canada
- 105 3/F, 21 Li Yuen Street West Central, Hong Kong
- 106 178, Rue Achard 33300 Bordeaux, France
- 107 Fazenda Santa Eliza, s/n, Bairro Zona Rural, Paraipaba/CE, CEP 62685-000, Brazil
- 108 Av. Washington Soares, 1280 Fortaleza Messejana CEP 60810-350 Ceara, Brazil
- 109 Tusker House, Ruaraka, PO BOX 30161, 00100 NAIROBI GPO, Kenya
- 110 0 calle 8-19 zona 9, Quetzaltenango, Quetzaltenango, Guatemala
- 111 IFS Court, Twenty Eight, Cybercity, Ebene, Mauritius
- 112 Qionglai city Linchiung Industrial Park Management Committee 2 floor, China
- 113 Chengdu City, Pixian Hongguang Town Juanxing Road No.998, China
- 114 Qionglai city Linchiung Industrial Park Road 318 West No.5, China
- 115 Chengdu City, Jinjiang District Shuijing Road No.21, China
- 116 Sin El Fil Beirut Symposium Bldg., 10th Floor.POBox 113-5250, Beirut, Lebanon
- 117 Broadwalk House C/O Ashurst Llp, 5 Appold Street, London, EC2A 2HA, United Kingdom
- 118 2nd Floor, East Wing TDFL Building, Ohio street. P.O. Box 32840 Dar es Salaam, Tanzania
- 119 Southern Sudan African Park Hotel, Juba Town, South Sudan
- 120 Kimihurura, Gasabo, Umujyi was Kigali, Rwanda

- 121 Plot 3-17 Port Bell Road Luzira Kampala P.O. Box 7130 Kampala, Uganda
- 122 UB Tower #24, Vittal Mallya Road, UB City, Bangalore-560001, India
- 123 Labatt House, Suite 299, 207 Queen's Quay West, Toronto ON, M5J 1A7, Canada
- 124 Guinness Brewery, Plot 1 Block L, Industrial Area, Kaasi, P. O. Box 1536, Kumasi, Ghana
- 125 Plot No 1 Malt Road, Portbell Luzira P.O. Box 3221 Kampala, Uganda
- 126 2711 Centerville Road, Suite 400, Wilmington, Delaware 19808, USA, United States
- 127 Edificio Vallarino, Penthouse Calle 52 y Elvira Mendez P.O. Box 0816-06805, Panama
- 128 Sea Meadow House, Blackburne Highway, P.O. Box 116, Road Town, Tortola, British Virgin Islands
- 129 UB House, Plot No-36, Street no-4, Srinagar Colony, Hyderabad-500073, India
- 130 OMC Chambers, Wickhams Cay 1, Road Town, Tortola, British Virgin Islands
- 131 Plot 117/2, Access Road, Nelson Mandela Expressway, Chang'Ombe Industrial Area, P.O. Box 41080, Dar es Salaam, Tanzania
- 132 O Brien House, PO Box 273, Le Roucher, Mahe, Seychelles
- 133 Kucuk Sanayi Bölgesi Sehit Mehmet Cetin Sokak Gazi Maðusa, North Cyprus
- 134 Ordnance House, 31 Pier Road, St Helier, Jersey, JE4 8PW, Jersey
- 135 9 Battery Road, 15-01 Straits Trading Building, Singapore 049910, Singapore
- 136 Unit 215, Xinxing Building, No. 8, Jia Feng Road, Wai Gao Qiao Free Trade Zone, Shanghai, China
- 137 Distt Kathmandu Metropolitan City W No-31, Kamaladi, Nepal
- 138 621 Pham Van Chi Street, District 6, Ho Chi Minh City, Vietnam
- 139 Ballindalloch Castle, Ballindalloch, Banffshire AB37 9AX, United Kingdom
- 140 26 Tiree Close, Tibshelf, Alfreton, DE55 5QX, United Kingdom
- 141 Schlesische Str. 29, 10997 Berlin, Germany
- 142 32 Station Road, Histon, Cambridge CB24 9LQ, United Kingdom
- 143 Ceresstraat 1, 4811 CA Breda. The Netherlands
- 144 The Towers: 25 Dominica Drive: Kingston 5 Jamaica
- 145 Carrtera La Cuesta Taco Km 0.5. La Laguna, Santa Crus De Teneriffe, Spain
- 146 Forsyth House, Lomond Court Castle Business Park, Stirling, FK9 4TU, United Kingdom
- 147 71-75 Shelton Street, Covent Garden, London, WC2H 9JQ, United Kingdom
- 148 94 Lo Duc Street, Pham Dinh Ho Ward, Hai Ba Trung District, Ha Noi City, Vietnam
- 149 Citco Curacao, Schottegatweg Oost 44, Willemstad, Curacao
- 150 1st Floor, Colina House, Colina Mews, London, N15 3HS, United Kingdom
- 151 64 New Cavendish Street, London W1G 8TB, United Kingdom
- 152 2459 E 8th Street; Los Angeles, California 90021, United States
- 153 24/32 rue Jean Goujon 75008 Paris, France
 154 c/- Cabel partners, Level 5, I James Place, North Sydney NSW 2060, Australia
- 155 Building 136, 181 Larkin Street, Essendon Fields, Victoria 3041, Australia
- 156 222 Cliffwood Avenue, Los Angeles, CA 90049, United States
- 157 Stauningvej 38, 6900 Skjern, Denmark
- 158 354 Castlehill, The Royal Mile, Edinburgh, EH1 2NE, United Kingdom
- 159 5 Elstree Way, Borehamwood, Hertfordshire WD6 IJD, United Kingdom
- 160 Tomino (Ponteverda), 36750, Parroquia de Goian, Barrio de Centinela, 1, Spain
- 161 26 Soroksari ut, Budapest, 1095, Hungary
- 162 9 Wheatfield Road, Edinburgh, EH11 2PX, United Kingdom
- 163 17-18/F, Park Wing, Empire Tower, 1 South Sathorn Road, Yannawa, Sathorn, Bangkok 10120, Thailand
- 164 Independencia Street, No. 129, Santiago, Dominican Republic
- 165 Barreal de Heredia, contiguo a MABE, Costa Rica
- 166 Segunda (2da) Street, Los Platanitos, Santiago, Dominican Republic
- 167 Jinbocho Mitsui Bldg, Chiyodaku, Kandajinbocho, Tokyo, Japan
- 168 105, Bld de la Mission Marchand 92400 COURBEVOIE cedex, France
- 169 702A, Taiping Finance Tower, 488 Middle Yincheng Road, China (Shanghai) Pilot Free Trade Zone, China
- 170 Level 54, Hopewell Centre, 183 Queen's Road East, Hong Kong
- 171 Unit 43 & 45, Level 20, AIA Tower, Nos 251A 301 Avenida Comercial de Macau, Macau
- 172 Unit 30-01, Level 30, Tower A, Vertical Business Suite, Avenue 3, Bangsar South, No. 8, Jalan Kerinchi, 59200 Kuala Lumpur, Malaysia
- 173 83 Clemenceau Ave, #09-01 UE Square, Singapore 239920, Singapore
- 174 Salvador Sturla Street, Ensanche Naco, Santo Domingo, Dominican Republic
- 175 Goldsworth House, The Goldsworth Park Centre, Woking, Surrey, GU21 3LF, England

Unaudited financial information DIAGEO ANNUAL REPORT 2017 155

Unaudited financial information

1. Five years financial information

The following tables present selected consolidated financial data for Diageo for the five years ended 30 June 2017 and as at the respective year ends. The data presented below has been derived from Diageo's audited consolidated financial statements.

				Year e	nded 30 June
Income statement data	2017 £ million	2016 £ million	2015 £ million	2014 £ million	2013 £ million
Sales	18,114	15,641	15,966	13,980	15,276
Excise duties	(6,064)	(5,156)	(5,153)	(3,722)	(3,973)
Net sales	12,050	10,485	10,813	10,258	11,303
Cost of sales	(4,680)	(4,251)	(4,610)	(4,029)	(4,416)
Gross profit	7,370	6,234	6,203	6,229	6,887
Marketing	(1,798)	(1,562)	(1,629)	(1,620)	(1,769)
Other operating expenses	(2,013)	(1,831)	(1,777)	(1,902)	(1,738)
Operating profit	3,559	2,841	2,797	2,707	3,380
Non-operating items	20	123	373	140	(83)
Net interest and other finance charges	(329)	(327)	(412)	(388)	(457)
Share of after tax results of associates and joint ventures	309	221	175	252	217
Profit before taxation	3,559	2,858	2,933	2,711	3,057
Tax before exceptional items	(736)	(552)	(517)	(546)	(562)
Exceptional taxation	4	56	51	99	55
Profit from continuing operations	2,827	2,362	2,467	2,264	2,550
Discontinued operations	(55)	_	_	(83)	
Profit for the year	2,772	2,362	2,467	2,181	2,550
Weighted average number of shares	million	million	million	million	million
Weighted average number of shares					
Shares in issue excluding own shares	2,512	2,508	2,505	2,506	2,502
Dilutive potential ordinary shares	11	2,518	2,517	11 2,517	15
	2,523	2,518	2,517	2,31/	2,517
Per share data	pence	pence	pence	pence	pence
Dividend per share	62.2	59.2	56.4	51.7	47.4
Earnings per share					
Basic					
Continuing operations – before exceptional items	108.5	89.4	88.8	95.5	103.1
Continuing operations – after exceptional items	108.2	89.5	95.0	93.0	98.0
Discontinued operations	(2.2)			(3.3)	=
Basic earnings per share	106.0	89.5	95.0	89.7	98.0
Diluted					
Continuing operations	107.7	89.1	94.6	92.6	97.4
Discontinued operations	(2.2)			(3.3)	
Diluted earnings per share	105.5	89.1	94.6	89.3	97.4
					As at 30 June
Police of other	2017	2016	2015	2014	2013
Balance sheet data	£ million				
Non-current assets	20,196	19,639	18,134	15,495	16,481
Current assets	8,652	8,852	7,670	7,469	8,510
Total assets	28,848	28,491	25,804	22,964	24,991
Current liabilities	(6,660)	(6,187)	(5,290)	(4,851)	(5,519)
Non-current liabilities	(10,160)	(12,124)	(11,258)	(10,523)	(11,384)
Total liabilities	(16,820)	(18,311)	(16,548)	(15,374)	(16,903)
Net assets	12,028	10,180	9,256	7,590	8,088
Share capital	797	797	797	797	797
Share premium	1,348	1,347	1,346	1,345	1,344
Other reserves	2,693	2,625	1,994	2,243	3,154
Retained earnings/(deficit)	5,475	3,761	3,634	2,438	1,741
Equity attributable to equity shareholders of the parent company	10,313	8,530	7,771	6,823	7,036
Non-controlling interests	1,715	1,650	1,485	767	1,052
Total equity	12,028	10,180	9,256	7,590	8,088
Net borrowings	(7,892)	(8,635)	(9,527)	(8,850)	(8,403)

156 DIAGEO ANNUAL REPORT 2017 Unaudited financial information

2. Contractual obligations and other commitments

				Payments	due by period
	Less than 1 year £ million	1-3 years £ million	3-5 years £ million	More than 5 years £ million	Total £ million
As at 30 June 2017					
Long term debt obligations	2,111	1,253	1,351	3,996	8,711
Interest obligations	334	421	366	1,461	2,582
Purchase obligations	1,034	664	231	68	1,997
Operating leases	95	124	68	51	338
Post employment benefits ⁽ⁱ⁾	58	108	94	168	428
Provisions and other non-current payables	135	86	44	173	438
Finance leases	35	86	48	45	214
Credit support obligations	74	-	_	_	74
Capital commitments	84	-	_	_	84
Other financial liabilities	9	15	173	-	197
	3,969	2,757	2,375	5,962	15,063

⁽i) For further information see note 13(d) to the consolidated financial statements.

On 21 June 2017 Diageo agreed to purchase Casamigos Tequila LLC (Casamigos) for a consideration of \$1,000 million (£768 million) of which \$300 million (£230 million) is contingent on Casamigos performance linked targets being met over the next ten years. The acquisition is dependent on regulatory approval.

Long term debt obligations comprise the principal amount of borrowings (excluding foreign currency swaps) with an original maturity of greater than one year. Interest obligations comprise interest payable on these borrowings. Credit support obligations represent liabilities to counterparty banks in respect of cash received as collateral under credit support agreements. Purchase obligations include various long term purchase contracts entered into for the supply of raw materials, principally bulk whisk(e)y, cereals, cans and glass bottles. Contracts are used to guarantee the supply of raw materials over the long term and to enable a more accurate prediction of costs of raw materials in the future. Provisions and other non-current payables exclude £4 million in respect of vacant properties. For certain provisions there are discounted numbers presented.

Corporate tax payable of £294 million and deferred tax liabilities are not included in the table above, as the ultimate timing of settlement cannot be reasonably estimated.

Management believe that it has sufficient funding for its working capital requirements.

Post employment contractual obligations comprise committed deficit contributions but exclude future service cost contributions.

3. Off-balance sheet arrangements

Neither Diageo plc nor any member of the Diageo group has any off-balance sheet financing arrangements that currently have or are reasonably likely to have a material future effect on the group's financial condition, changes in financial condition, results of operations, liquidity, capital expenditure or capital resources.

Related party transactions

Transactions with other related parties are disclosed in note 20 to the consolidated financial statements.

Share capital

Major shareholders

At 13 July 2017, the following substantial interests (3% or more) in the company's ordinary share capital (voting securities) had been notified to the company.

Shareholder	o Number of ordinary shares	Percentage of issued ordinary share capital (excluding treasury shares)	Date of notification of interest
BlackRock Investment Management (UK) Limited (indirect holding)	147,296,928	5.89%	3 December 2009
Capital Research and Management Company (indirect holding)	124,653,096	4.99%	28 April 2009

The company has not been notified of any other substantial interests in its securities. The company's substantial shareholders do not have different voting rights. Diageo, so far as is known by the company, is not directly or indirectly owned or controlled by another corporation or by any government. Diageo knows of no arrangements, the operation of which may at a subsequent date result in a change of control of the company.

Articles of association

The company is incorporated under the name Diageo plc, and is registered in England and Wales under registered number 23307.

The following description summarises certain provisions of Diageo's articles of association (as adopted by special resolution at the Annual General Meeting on 14 October 2009) and applicable English law concerning companies (the Companies Acts), in each case as at 13 July 2017. This summary is qualified in its entirety by reference to the Companies Acts and Diageo's articles of association.

Investors can obtain copies of Diageo's articles of association by contacting the Company Secretary at the cosec@diageo.com.

Any amendment to the articles of association of the company may be made in accordance with the provisions of the Companies Act 2006, by way of special resolution.

Directors

Diageo's articles of association provide for a board of directors, consisting (unless otherwise determined by an ordinary resolution of shareholders) of not fewer than three directors and not more than 25 directors, in which all powers to manage the business and affairs of Diageo are vested. Directors may be elected by the members in a general meeting or appointed by Diageo's Board. At each annual general meeting, the following are required to retire and are then reconsidered for election/re-election, assuming they wish to stand for election/re-election: any director who has been appointed by Diageo's Board since the last annual general meeting; any director who has been in office during the two previous general meetings and did not retire at either of them; and any director who has been in office, other than in an executive position, for a continuous period of nine years or more at the date of the meeting. There is no age limit

requirement in respect of directors. Directors may also be removed before the expiration of their term of office in accordance with the provisions of the Companies Acts.

Voting rights

Voting on any resolution at any general meeting of the company is by a show of hands unless a poll is duly demanded. On a show of hands, (a) every shareholder who is present in person at a general meeting, and every proxy appointed by any one shareholder and present at a general meeting, has/have one vote regardless of the number of shares held by the shareholder (or, subject to (b), represented by the proxy), and (b) every proxy present at a general meeting who has been appointed by more than one shareholder has one vote regardless of the number of shareholders who have appointed him or the number of shares held by those shareholders, unless he has been instructed to vote for a resolution by one or more shareholders and to vote against the resolution by one vote against the resolution.

On a poll, every shareholder who is present in person or by proxy has one vote for every share held by that shareholder, but a shareholder or proxy entitled to more than one vote need not cast all his votes or cast them all in the same way (the deadline for exercising voting rights by proxy is set out in the form of proxy).

A poll may be demanded by any of the following:

- the chairman of the general meeting;
- at least three shareholders entitled to vote on the relevant resolution and present in person or by proxy at the meeting;
- any shareholder or shareholders present in person or by proxy and representing in the aggregate not less than one-tenth of the total voting rights of all shareholders entitled to vote on the relevant resolution: or
- any shareholder or shareholders present in person or by proxy and holding shares conferring a right to vote on the relevant resolution on which there have been paid up sums in the aggregate equal to not less than one-tenth of the total sum paid up on all the shares conferring that right.

Diageo's articles of association and the Companies Acts provide for matters to be transacted at general meetings of Diageo by the proposing and passing of two kinds of resolutions:

- ordinary resolutions, which include resolutions for the election, re-election and removal of directors, the declaration of final dividends, the appointment and re-appointment of the external auditor, the remuneration report and remuneration policy, the increase of authorised share capital and the grant of authority to allot shares; and
- special resolutions, which include resolutions for the amendment of Diageo's articles of association, resolutions relating to the disapplication of pre-emption rights, and resolutions modifying the rights of any class of Diageo's shares at a meeting of the holders of such class.

An ordinary resolution requires the affirmative vote of a simple majority of the votes cast by those entitled to vote at a meeting at which there is a quorum in order to be passed. Special resolutions require the affirmative vote of not less than three-quarters of the votes cast by those entitled to vote at a meeting at which there is a quorum in order to be passed. The necessary quorum for a meeting of Diageo is a minimum of two shareholders present in person or by proxy and entitled to vote.

158 DIAGEO ANNUAL REPORT 2017 Additional information for shareholders

A shareholder is not entitled to vote at any general meeting or class meeting in respect of any share held by him if he has been served with a restriction notice (as defined in Diageo's articles of association) after failure to provide Diageo with information concerning interests in those shares required to be provided under the Companies Acts.

Pre-emption rights and new issues of shares

While holders of ordinary shares have no pre-emptive rights under Diageo's articles of association, the ability of the directors to cause Diageo to issue shares, securities convertible into shares or rights to shares, otherwise than pursuant to an employee share scheme, is restricted. Under the Companies Acts, the directors of a company are, with certain exceptions, unable to allot any equity securities without express authorisation, which may be contained in a company's articles of association or given by its shareholders in a general meeting, but which in either event cannot last for more than five years. Under the Companies Acts, Diageo may also not allot shares for cash (otherwise than pursuant to an employee share scheme) without first making an offer to existing shareholders to allot such shares to them on the same or more favourable terms in proportion to their respective shareholdings, unless this requirement is waived by a special resolution of the shareholders.

Repurchase of shares

Subject to authorisation by special resolution, Diageo may purchase its own shares in accordance with the Companies Acts. Any shares which have been bought back may be held as treasury shares or, if not so held, must be cancelled immediately upon completion of the purchase, thereby reducing the amount of Diageo's issued share capital.

Restrictions on transfers of shares

The Board may decline to register a transfer of a certificated Diageo share unless the instrument of transfer (a) is duly stamped or certified or otherwise shown to the satisfaction of the Board to be exempt from stamp duty, and is accompanied by the relevant share certificate and such other evidence of the right to transfer as the Board may reasonably require, (b) is in respect of only one class of share and (c) if to joint transferees, is in favour of not more than four such transferees.

Registration of a transfer of an uncertificated share may be refused in the circumstances set out in the uncertificated securities rules (as defined in Diageo's articles of association) and where, in the case of a transfer to joint holders, the number of joint holders to whom the uncertificated share is to be transferred exceeds four.

The Board may decline to register a transfer of any of Diageo's certificated shares by a person with a 0.25% interest (as defined in Diageo's articles of association) if such a person has been served with a restriction notice (as defined in Diageo's articles of association) after failure to provide Diageo with information concerning interests in those shares required to be provided under the Companies Acts, unless the transfer is shown to the Board to be pursuant to an arm's length sale (as defined in Diageo's articles of association).

Documents on display

The Annual Report on Form 20-F and any other documents filed by the company with the US Securities Exchange Commission ('SEC') may be inspected at the SEC's office of Investor Education and Advocacy located at 100 F Street, NE, Washington, DC 20549. Please call the SEC at 1-800-SEC-0330 for further information on the public reference rooms and their copy charges. Filings with the SEC are also available to the public from commerical document retrieval services, and from the website maintained by the US Securities and Exchange Commission at www.sec.gov.

Warning to shareholders - share fraud

Please beware of the share fraud of 'boiler room' scams, where shareholders are called 'out of the blue' by fraudsters (sometimes claiming to represent Diageo) attempting to obtain money or property dishonestly. Further information is available in the investor section of the company's website (www.diageo.com) but in short, if in doubt, take proper professional advice before making any investment decision.

External limited assurance of selected Sustainability & Responsibility performance data

We engaged PwC LLP to perform an independent limited assurance engagement, reporting to the Board of Directors of Diageo plc, over selected Sustainability & Responsibility (S&R) performance data marked with the symbol Δ within the Strategic Report of the Annual Report 2017, and the S&R Performance Addendum to the Annual Report 2017. PwC LLP engagement was performed in accordance with International Standard on Assurance Engagements 3000 (Revised) 'Assurance Engagements other than Audits and Reviews of Historical Financial Information' and, in respect of the greenhouse gas emissions, in accordance with International Standard on Assurance Engagements 3410 'Assurance engagements on greenhouse gas statements', issued by the International Auditing and Assurance Standards Board.

PwC LLP's full assurance opinion is available in the S&R Performance Addendum to the Annual Report 2017, available at **www.diageo.com**.

A summary of the work they performed is included in their assurance opinion. It is important to read the selected S&R performance data contained within this report in the context of PwC LLP's full limited assurance opinion and our reporting methodologies. Our reporting methodologies are included in the S&R Performance Addendum to the Annual Report, available at www.diageo.com.

Cautionary statement concerning forward-looking statements

This document contains 'forward-looking' statements. These statements can be identified by the fact that they do not relate only to historical or current facts. In particular, forward-looking statements include all statements that express forecasts, expectations, plans, outlook, objectives and projections with respect to future matters, including trends in results of operations, margins, growth rates, overall market trends, the impact of changes in interest or exchange rates, the availability or cost of financing to Diageo, anticipated cost savings or synergies, expected investments, the completion of Diageo's strategic transactions and restructuring programmes, anticipated tax rates, changes in the international tax environment, expected cash payments, outcomes of litigation, anticipated deficit reductions in relation to pension schemes and general economic conditions. By their nature, forward-looking statements involve risk and uncertainty because they relate to events and depend on circumstances that will occur in the future. There are a number of factors that could cause actual results and developments to differ materially from those expressed or implied by these forward-looking statements, including factors that are outside Diageo's control.

These factors include, but are not limited to:

- economic, political, social or other developments in countries and markets in which Diageo operates, which may contribute to a reduction in demand for Diageo's products, decreased consumer spending, adverse impacts on Diageo's customer, supplier and/or financial counterparties, or the imposition of import, investment or currency restrictions;
- the negotiating process surrounding, as well as the eventual terms
 of, the United Kingdom's exit from the European Union, which
 could lead to a sustained period of economic and political
 uncertainty and complexity while detailed withdrawal terms
 and any successor trading arrangements with other countries
 are negotiated, finalised and implemented, potentially adversely
 impacting economic conditions in the United Kingdom and
 Europe more generally as well as Diageo's business operations
 and financial performance;
- changes in consumer preferences and tastes, including as a result
 of changes in demographics, evolving social trends (including
 potential shifts in consumer tastes towards locally produced
 small-batch products), changes in travel, vacation or leisure
 activity patterns, weather conditions, public health regulations
 and/or a downturn in economic conditions;
- any litigation or other similar proceedings (including with customs, competition, environmental, anti-corruption and other regulatory authorities), including litigation directed at the drinks and spirits industry generally or at Diageo in particular;
- changes in the international tax environment, including as a result of the OECD Base Erosion and Profit Shifting Initiative and EU anti-tax abuse measures, leading to uncertainty around the application of existing and new tax laws and unexpected tax exposures;
- the effects of climate change, or legal, regulatory or market measures intended to address climate change, on Diageo's business or operations, including any impact on the cost and supply of water;
- changes in the cost of production, including as a result of increases in the cost of commodities, labour and/or energy or as a result of inflation;
- legal and regulatory developments, including changes in regulations relating to production, distribution, importation, marketing, advertising, sales, pricing, packaging and labelling, product liability, labour, compliance and control systems, environmental issues and/or data privacy;
- the consequences of any failure by Diageo or its associates to comply with anti-corruption, sanctions, trade restrictions or similar laws and regulations, or any failure of Diageo's related internal policies and procedures to comply with applicable law;
- Diageo's ability to maintain its brand image and corporate reputation or to adapt to a changing media environment;
- increased competitive product and pricing pressures, including as a result of actions by increasingly consolidated competitors, that could negatively impact Diageo's market share, distribution network, costs and/or pricing;
- Diageo's ability to derive the expected benefits from its business strategies, including in relation to expansion in emerging markets, acquisitions and/or disposals, cost saving and productivity initiatives or inventory forecasting;
- contamination, counterfeiting or other circumstances which could harm the level of customer support for Diageo's brands and adversely impact its sales;

160 DIAGEO ANNUAL REPORT 2017 Additional information for shareholders

- increased costs for, or shortages of, talent, as well as labour strikes or disputes;
- any disruption to production facilities, business service centres or information systems, including as a result of cyber-attacks;
- fluctuations in exchange rates and/or interest rates, which may impact the value of transactions and assets denominated in other currencies, increase Diageo's cost of financing or otherwise adversely affect Diageo's financial results;
- movements in the value of the assets and liabilities related to Diageo's pension plans;
- Diageo's ability to renew supply, distribution, manufacturing or licence agreements (or related rights) and licences on favourable terms, or at all, when they expire; or
- any failure by Diageo to protect its intellectual property rights.

All oral and written forward-looking statements made on or after the date of this document and attributable to Diageo are expressly qualified in their entirety by the above factors and by the principal risks set out in the 'Strategic Report – How we protect our business: Risk management and principal risks'. Any forward-looking statements made by or on behalf of Diageo speak only as of the date they are made. Diageo does not undertake to update forward-looking statements to reflect any changes in Diageo's expectations with regard thereto or any changes in events, conditions or circumstances on which any such statement is based. The reader should, however, consult any additional disclosures that Diageo may make in any documents which it publishes and/or files with the US Securities and Exchange Commission (SEC). All readers, wherever located, should take note of these disclosures.

This document includes names of Diageo's products, which constitute trademarks or trade names which Diageo owns, or which others own and license to Diageo for use. All rights reserved.

Diageo plc 2017.

The information in this document does not constitute an offer to sell or an invitation to buy shares in Diageo plc or an invitation or inducement to engage in any other investment activities.

This document may include information about Diageo's target debt rating. A security rating is not a recommendation to buy, sell or hold securities and may be subject to revision or withdrawal at any time by the assigning rating organisation. Each rating should be evaluated independently of any other rating.

Past performance cannot be relied upon as a guide to future performance.



Designed by Salterbaxter MSLGROUP

This report has been printed on Vision Superior – an FSC° certified paper containing 100% ECF pulp and manufactured at a mill accredited with the ISO 14001 and EMAS environmental standards.

Printed by CPI Colour on behalf of RR Donnelley. CPI Colour are ISO14001 certified, CarbonNeutral®, Alcohol Free and are FSC® Chain of Custody certified. The inks used are vegetable oil based.

Diageo plc

Lakeside Drive Park Royal London NW107HQ **United Kingdom**

© 2017 Diageo plc. All rights reserved. All brands mentioned in this Annual Report are trademarks and are registered and/or otherwise protected in accordance with applicable law.

T: +44 (0) 20 8978 6000

www.diageo.com

Registered in England

No. 23307